






CONTENTS

Agenda for The 2019 Ordinary General Assembly Meeting of

Aksa Akrilik Kimya Sanayii Anonim Şirketi	4
About the Report	6
About Aksa Akrilik	
Milestones	8
Akkök Holding in Brief	14
2019 Activities	16
Marketing and Sales	16
Production, New Product Development and R&D Operations	17
Developments in 2019	20
Message from the Chairman of the Board of Directors	22
A Message from the General Manager	24
Strategic Approach and Business Model	26
Prioritisation Analyse	34
Sector Leadership	36
Economic Sustainability	37
Economic and Sectoral Outlook	38
Investments	39
Subsidiaries	41
Durable and Innovative Products	44
Our Products	45
Quality and Product Safety	51
Customer Focus	52
Protection of Personal Data	53

Efficient Operations	56
Natural Resource Management	57
Climate Crisis and Energy	58
Water	60
Waste	61
Human Resource Management	63
Employee Profile	63
Employee Rights, Satisfaction and Commitment	65
Talent Management	66
Employee Development	69
Occupational Health and Safety (OHS)	69
Supply Chain	71
Activities of the Investor Relations	74
Strong Corporate Governance	79
Corporate Governance Principles Compliance Report	92
Statement Of Compliance with Corporate Governance Principles	92
Attachments	136
Aksa Akrilik Kimya Sanayii A.Ş. Convenience Translation into English of	
Consolidated Financial Statements at 31 December 2019	136
Social Performance Indicators	208
Environmental Performance Indicators	214
GRI Content Index	218



Acryluna; Soft and a warm touch

Integrated Annual Report 2019

Agenda for The 2019 Ordinary General Assembly Meeting of Aksa Akrilik Kimya Sanayii Anonim Şirketi

1. Opening of the meeting and election of the Presiding Board of the General Assembly,

- 2. Reading and discussing the 2019 Annual Report prepared by the Board of Directors,
- 3. Reading the Auditors' Report for the year 2019,

4. Reading, discussing and approval of the Financial Statements for the year 2019,5. Releasing the members of the Board of Directors individually with regard to the Company's activities in 2019,

6. Determining the usage of profit, percentages of profit distribution and profit sharing,
7. Determination of the number of members and term of office of the Board of Directors; election of Board Members and Independent Board Members according to the number of members determined,
8. Determination of remuneration for the Board Members and Independent Directors,
9. Submitting the selection of the Independent Auditor for approval pursuant to the Turkish Commercial Code, the 'Communiqué on Independent Auditing Standards in Capital Markets' issued by the Capital Markets Board of Turkey, and the decision of the Board of Directors on the matter,
10. Pursuant to the Capital Markets Board's Communiqué on Corporate Governance, in the event that controlling shareholders, members of the Board of Directors, executive management and their first and second degree relatives by blood or by marriage have carried out significant transactions that may result in conflict of interest either with the Company or its subsidiaries, and/ or have carried out commercial transactions in the same line of business with the Company or its subsidiaries either by themselves or on behalf of others, or have become partners without limits of liability in a company that is engaged in the same line of business, informing the shareholders with regard to such transactions,

11. Pursuant to articles 395 and 396 of the Turkish Commercial Code, granting permission and authority to the members of the Board of Directors,

12. Informing the shareholders about the Company's share buyback transactions on the stock exchange in accordance with the permission given by the Capital Markets Board in its press releases dated 21 July and 25 July 2016 and based on the decision of the Board of Directors dated May 9, 2018 and its disclosure on the Public Disclosure Platform.

13. Pursuant to the Capital Markets Law, informing the shareholders about the donations and aid made by the Company in 2019,

14. Pursuant to Article 12 of the Communiqué on Corporate Governance, informing the shareholders about the sureties, pledges, mortgages and guarantees given by the Company in favor of third parties and on the income and benefits acquired by the Company in 2019,

15. Şirketimizin çıkarılmış sermayesinin, kayıtlı sermaye tavanı içerisinde kalacak şekilde 138.750.000 TL arttırılarak 323.750.000 TL'ye çıkarılmasına ilişkin olarak pay sahiplerine bilgi verilmesi,



About the Report

This report, which is the first integrated report of Aksa Acrylic, includes an integrated business model that creates longterm common value for all stakeholders, risk management, goals, dialogue with stakeholders, environmental, social and corporate management performance. The report, which is prepared on the axis of priority issues, includes Aksa Acrylic Integrated Management Approach within the framework of six different capital elements proposed by the International Integrated Reporting Council (IIRC).

This report has been prepared in accordance with the GRI Standards "Basic" option. The report was based on the Integrated Reporting framework published by the IIRC. In the preparation of the report, we took into account the requirements of the United Nations (UN) Global Principles (United Nations Global Compact-UNGC) and included our contributions to the UN Sustainable Development Goals. The report covers Aksa Acrylic's 12-month operating period between January 1 - December 31, 2019.

Feel free to send all your questions, comments and suggestions about the report to entegrerapor@aksa.com.



About Aksa Akrilik

Aksa Acrylic affiliated to the Akkök Holding, was founded in 1968 in Yalova to meet the acrylic fiber needs of Turkey. Aksa Acrylic started production in 1971 with a 5,000 tons/year capacity. Today, it is Turkey's only producer and the world's largest acrylic fiber manufacturer.

We export to more than 300 customers in more than 50 countries in 5 continents with more than 1,200 employees and a capacity of 330,000 tons/year. 57% of our 2019 sales were domestic market sales and 43% was foreign market sales. As of the end of 2019, we have a 19% share in the global market and 70% in the domestic market. We produce approximately 950,000 kilos of fiber per day. We meet the electricity and steam needs of our group companies in Yalova with our power generation license on a capacity of 145 MW.

While our turnover reached TL 3.6 billion in 2019, the Profit Before Interest, Taxes and Depreciation rose by 4% compared to the previous year and reached TL 574 million. With a market value of TL 2.5 billion, we continue to be among the leading companies in Turkey. By sharing a significant portion of our profit with shareholders, we ranked among the companies with the highest dividend yield in 2019 as well.



Milestones

1968

Aksa was established under the same roof of Akkök Holding Companies, to meet Turkey's acrylic fiber requirements.

1969

A license agreement was signed and executed with the Italian acrylic producer company Chatillon (now Montefiber), and the Monsanto technology was acquired by Aksa. Construction of the Aksa plant commenced in Yalova.

1971

The plant founded in Yalova began to operate with an annual capacity of 5,000 tons to produce staple fiber and tops.

1974

Capacity was enhanced for the first time.

1976

Four new high capacity fiber spinning machines were added, raising the annual capacity to 35,000 tons, and two gas turbines were installed to meet the energy requirements of the plant.

1977

In addition to staple fiber and tops, tow was also offered to the market.

The Company opened up to foreign markets with AKSA[®] products, and first export was made to Italy.

1978

Technical assistance agreement with Chatillon ended. Aksa started to develop its own technology, supported by independent foreign consultants.



1982

Online Control System was established for the first time in Turkey, and the entire processing system monitored from a single centre.

1985

Gel dyeing technology was developed, and producer dyed tow production was initiated.

1986

Acrylic fiber production capacity reached 116,000 tons/year.

1991 Conducted the first CCE steam generation in Turkey.

1992

The Fiber Pilot Plant and the R&D Lab were established to promote polymer research, and to develop new products.

1997

Microfiber production commenced. Open end type fiber, the major input for cotton type yarn production, was also offered to the market.

Acrylic fiber production capacity reached 190,000 tons/year.

2000

Began manufacturing outdoor fiber. Switched to biological treatment with the Deep.

Tank system, the most advanced technology in water treatment, breaking new ground in Turkey.

2002

Accelerated new product development activities by refurbishing the Pilot Plant and the R&D Lab that were established in 1992.

2004

A pilot plant for textiles was established, in addition to existing pilot plants, to provide more efficient customer service in the post-processing of fiber.



2006

Began investments and initiated R&D work on carbon fiber.

2007

Acrylic fiber production capacity reached 308,000 tons/year.

With its performance in developing technology, Aksa reached a position from where it was able to establish a new acrylic fiber manufacturing facility in any part of the world, or alternatively to sell technological licenses.

2008

Began manufacturing carbon fiber at a pilot level.

Received the National Grand Prize for Quality Award.

2009

With the launch of the 1,500 tons/year capacity carbon fiber production line, Aksa became the first Turkish company in the industry to provide raw input. With this production line, it also secured its position as the ninth largest carbon fiber manufacturer in the world.

In addition to the existing power plant, a decision was made to invest in a new power plant with an electricity capacity of 100 MW, and 350 tons/hour steam production, within the Yalova plant.

2010

In line with its 10% market share target in the carbon fiber industry, Aksa decided to establish a second carbon fiber production line.

2011

Decision was made to establish a new company by the partial separation of the carbon fiber business line.

A preliminary joint venture agreement was signed between Aksa and the Dow Chemical Company for the production and marketing of carbon fiber and carbon fiber based products.

2012

On January 2, 2012, the carbon fiber business line became a separate company through partial separation, and Aksa Karbon Elyaf Sanayi A.Ş. established as a wholly owned subsidiary of Aksa. On June 29, 2012, DowAksa Ltd. was established as a 50:50 joint venture of Aksa and DowEurope. First phase of the power plant investment was completed and activated.

2013

Aksa completed and commissioned the second phase of the power plant.

Aksa was included in the Turquality Program, the world's first and only state-sponsored brand development initiative promoted by Turkey's Ministry of Economy, with the vision of "Creating 10 Global Brands in 10 years."

Aksa started pilot production of pigment dyed acrylic filament yarn, using its proprietary technology.

2014

Aksa was included in the Corporate Governance Index.

Aksa ranked second in Turkey, and FIRST among the Borsa Istanbul and Industry Sector, obtaining TS ISO 31000 "Risk Management System Verification Certification".

Aksa carried its implementation level to Level B, with its $9^{\rm th}$ Sustainability report.

2015

Upon recent modernization and efficiency projects and investments, Aksa's annual production capacity of 308,000 tons reached 315,000.



Aksa's Corporate Governance Rating, which is calculated in consequence of the assessment as per the CMB's Corporate Governance Principles, was updated to 9.5 and the Company took 3rd place in the BIST Corporate Governance Index as of year-end.

Yalova Composite and Chemical Expertize Improvement Organized Industrial Zone, the founders of which are the Acrylic Based Composite, Advanced Materials and Technology Producers Association, including Aksa, as well as Yalova Provincial Special Administration, Taşköprü Municipality and Yalova Chamber of Trade and Industry, was established in Yalova's Çiftlikköy district, within the boundaries of Taşköprü, on an area of 113 hectares, with registration number 308, by the Ministry of Science, Industry and Technology, on July 6, 2015.

2016

Aksa's CMB Corporate Governance Rating, which is calculated according to the assessment as per the CMB's Corporate Governance Principles, was updated to 9.6, and the Company won an award as the "Company with the Highest Rating" in the BIST Corporate Governance Index as of year-end.

2017

The Corporate Governance Rating, calculated by evaluating Aksa in terms of Corporate Governance Principles of the Capital Markets Board, was upgraded to 9.63, and we became the company with the Highest Corporate Governance Rating on the BIST Corporate Governance Index.

Aksa Akrilik achieved a place among other highly investible companies carried out by JCR Eurasia Rating. The JCR Eurasia Rating determined our Long-Term National Credit Rating AA (Trk) and our prospect as Stable. Our Long-Term International Foreign and Local Currency Rating and prospect were determined as BBB-, and the country ceiling as Stable.



A world-leading acrylic fiber producer, with nearly 50 years experience and a customer-focused approach, Aksa Akrilik introduced customers to four new brands that touch every aspect of life in the last activity year.

2018

Aksa Akrilik raised its Corporate Governance Rating from 9.63 to 9.70 in the evaluation made by the independent corporate rating company, Saha and won the first prize for three consecutive years again this year.

Aksa Akrilik won the first place in terms of export performance at a ceremony where the Istanbul Textile and Raw Materials Exporters' Association (İTHİB) rewarded the largest exporters of 2017.

Since its inception, Aksa Akrilik has implemented all its activities with the principle of efficient use of resources and respect for the environment. This has earned us a place in the BIST Sustainability Index with 50 other companies.

2019

Aksa Akrilik was shown among companies providing services to the chemical industry for over 50 years by the Chemical Manufacturers Association of Turkey (TKSD) and was awarded with a "50th Year" plaque.

This year as well, the Company took top spots in the Turkey's Top 500 Industrial Enterprises List. It ranked 41st in the ISO 500 list known as the "Giants League".

The Company received the second prize by raising its Corporate Governance Rating from 9.70 to 9.72.

The production capacity of Aksa was determined as 330,000 tons/year as a result of the efforts to create the optimum production track.





Akkök Holding in Brief

By closely monitoring foreign markets within its sectors, Akkök Holding aims to meet global competition and reach world standards with all its group companies. Founded in 1952 by the late Raif Dinçkök, and with deep know-how spanning 68 years, Akkök Holding ranks among the most well established industrial groups in Turkey. The Group conducts operations in the fields of chemicals, energy and real estate, with 19 commercial and industrial enterprises, one of which is overseas, and with 19 production plants. By closely following the trends in the world's markets and in its operating industries, Akkök Holding aims to catch up with the global competition, and achieve world-class standards together with all the companies under its roof.

Aksa Akrilik Kimya Sanayii A.Ş. was founded in Yalova to meet the requirements for acrylic fiber in Turkey in 1968, and started production in 1971 with an annual capacity of 5000 tons. Becoming the largest acrylic fiber producer in the world with its investments and innovations, Aksa is a world giant with approximately 300 customers in 50 cities on 5 continents. With 1200 employees, a production area of 502,000 square meters, and annual capacity of 330,000 tons, it is the largest acrylic fiber producer in the world and the only producer in Turkey. Along with textile fibers, Aksa initiated outdoor fiber production in 2001 and is becoming more ambitious within the technical fiber industry for products such as flock tow, homopolymer and filament thread.

DowAksa was established in 2012 as a joint venture of the Dow Chemical Company and Aksa Akrilik Sanayii A.Ş., with the aim of providing a wide range of products and technical services to the global composites industry, whose raw material is carbon fiber. Thanks to Dow's knowledge and experience in resins, and Aksa's infrastructure, which allows for growth, today DowAksa is one of the strongest companies vying for leadership in the production of carbon fiber and carbon fiber intermediate materials market. Moreover, DowAksa is the first and only Turkish company in the carbon fiber industry. DowAksa provides carbon fiber composite solutions to industrial sectors, namely the energy, transportation, defense and infrastructure sectors.

Turkey's leading chemicals manufacturer, Ak-Kim was established in Yalova in 1977 and has expanded its production activities in the past 42 years in many different areas. It is a chemical company serving its customers with a wide range of products covering chlorine alkali and its derivatives, peroxides, methylamines, persulfates, bisulfites, textile auxiliaries, paper and water treatment chemicals, concrete additives and plastic additives with exports to six continents.

Gizemfrit, which made its first production in 1979, continues its production in 4 different product groups including ceramics, enamel, non-stick coatings and pigments in a total of 60,000 m² fully automated facilities located in Sakarya 2 Organized Industrial Zone. Gizemfrit was included in the Akkök Group of Companies as of 2015. At the end of 2017, it acquired the Spanish Megacolor company, which is one of the significant players in the ceramic industry, producing inkjet ink and pigment.

With some 70% market share in enamel and ceramic in Turkey, Gizemfrit is the 2nd largest manufacturer of enamel in the world and the leader in its sector in Turkey. Gizemfrit has 132,500 tons of annual production capacity, more than 400 employees in Turkey and Spain, up to 1,000 indirect employees, customers in 60 countries in 6 continents and a 13% global market share.

Akiş REIT, the real estate investment company operating under Akkök Holding, continues to develop projects that help improve quality of life in the regions where it operates. The company successfully runs the Akbati Shopping Mall and Akasya projects, and as an alternative to shopping center investments, is involved in street retailing projects on Bağdat Street. Akiş REIT has cooperated with Beymen for the Uşaklıgil Apartment in its first high street retail project, and the store opened its doors to visitors in September 2017. In 2018, the Company made its first move abroad with an investment in a housing project developed in the UK. Akiş REIT completed the required applications in 2019 to become a UN Global Compact participant, the world's largest corporate sustainability initiative.

KidZania, established in 2014 on an area of 10 thousand m² in Akasya Shopping Mall, is a country of children operating in 29 cities in 22 countries. KidZania Istanbul offers learning services for families with children while having fun. It is a real city with more than 120 roles in 67 different activity areas with its bank, supermarket, fire station, hospital, earthquake simulation center, courier, stadium, streets and square. KidZania Istanbul is a special place where children between the ages of 0-14 are able to experience different professions, socialize with their peers, and expand their competence in many areas from financial literacy to social skills. KidZania supports the development of children's values such as responsibility, respect, solidarity, harmony, self-confidence, awareness and tolerance.

Adding dynamism to the social life of the city, Akmerkez Shopping Mall, continues to add value to the lives of its guests with services such as its award winning project, "Agriculture at the Terrace" that proves that a sustainable life is possible in the city. Services such as Turkish Airlines Miniport, click & collect, shopping delivery, cloakroom and left luggage, provided within the "Easy Point", and renewed according to current needs are available here. The "Kids Zone" and "Mother & Child Meeting Center" that were set up in 2019, provides both parents and children with an entertainment, a relaxation and a social zone throughout the year. Achieving a first in Turkey by winning the Best Shopping Center in Europe award in 1995 and in the World award in 1996 presented by the International Council of Shopping Centers (ICSC), Akmerkez improves itself constantly with projects adding value to city life.

Starting its activities as an auto-producer group in the Akkök Group of Companies in 1989, Akenerji has been operating as an independent power generation company since 2005. With the 50-50 strategic partnership of Akkök Holding and CEZ, the Company has installed power of 1,224 MW.

Sepaş Enerji, a strategic partnership between Akkök Holding and CEZ Group, which is considered as one of Europe's 10 largest energy firms, is one of Turkey's 21 authorized supply companies. Sepaş Enerji supplies electricity to 1.7 million consumers all over Turkey, mainly in Bolu, Düzce, Sakarya and Kocaeli.

Sakarya Electricity Distribution Inc. (SEDAŞ) provides energy distribution services to 1.9 million consumers in Sakarya, Kocaeli, Bolu and Düzce. SEDAŞ carries out its operations through its 33 distribution centers and a total of 22 Customer Services Centers. As of the end of 2019, the total electricity distributed in the 4 provinces in the Eastern Marmara region stood at 9.5 billion kWh.

Aktek was established in 2007 with the aim of guiding its customers, especially the Akkök group, by providing added value in the field of information technologies, to conduct feasibility studies, to come up with projects and to help them realize these projects economically and efficiently. According to the research on the "IT 500" list, Aktek ranked 134th in 2018 and 12th in System Integrator Services.

2019 Activities

Marketing and Sales

The economic fluctuations experienced in July 2018 caused difficulties in the production and the consumption in the acrylic fiber sector, as in all sectors. Deenergize of demand in other parts of the world, especially in China, has caused the price of our main raw material, acrylonitrile ("ACN") to drop unexpectedly. Starting 2019 with these uncertainties, our acrylic fiber domestic market customers showed high demand as of February in the first quarter of the year in order to guarantee the raw material in return for their forward sales. In this period, both our sales and acrylic fiber import figures rose. The company, which is the world's largest producer of ACN in this period, experienced technical problems in its 3 different facilities, and this caused great difficulties in supply, despite the fact that ACN demand was extremely low in the world, especially in the Far East. This has reduced our production speed somewhat and affected our sales in the domestic and export markets in the first half of the year.

When we look at the sub-sectors, the knitwear sector started 2019 with a low level in raw material and product stocks. This situation and the difficulties in ACN supply, along with the upward movement of the price, kept the sector demand alive until May and June. Capacity utilization rates throughout the year were higher than the August-December 2018 period, but remained behind the 2018 average. Although demand did not shrink in the last quarter of the year, raw material inventories declined with the usual expectation of a price fall that occurs each year. While this situation creates a positive expectation for the domestic market demand in the first quarter of 2020, general economic indicators cause us to be cautious in this regard.

In the carpet industry, 2019 has been a year for carpet weaving companies, where they raised their sales figures in export markets and recovered the market share they lost in the domestic market. However, acrylic yarn producers had a difficult year due to the lack of demand for acrylic carpet in the western markets (Europe and USA), where exports are intense, and also to the limited demand in the domestic market. Demand from the Iranian market was also insufficient, where our customers had compensated for the loss of the domestic market as in the previous years. As for 2020, we expect some demand growth as a result of the revival in the construction sector and a significant fall in inventories in the retail sector.

In the Far East and especially in the Chinese market, there was a limited demand for acrylic fiber all year, as a result Chinese producers were unable to exceed 50% capacity utilization. In the second half of the year, even if they raised production with some Iranian sales, large production capacities remained idle in general. Low demand in the world was effective in other Asia Pacific markets and capacity utilization rates remained low.

In Iran, which is the third largest acrylic fiber market in the world, the conditions of this market have remained uncertain throughout the year, as the USA has revived the embargoes and taken more drastic measures than the previous ones. Although throughout 2019, overall demand in the Iranian market has remained low compared to the previous years, Aksa and other producers have managed to continue their sales and have been able to expand both their market shares and their quantities. At the beginning of 2020, the USA announced an expansion plan for its embargoes into many sectors, including the textile sector. However, for how long these plans will be implemented will only become clear in 2020.

Similarly in the US and European markets, the demand was low generally in global markets and as a result, the demand for acrylic fiber shrank by 10% in 2019 compared to the previous year.


Production, New Product Development and R&D Operations

Based on the unique technology knowledge obtained from the R&D works conducted in Aksa, new areas of business are targeted.

Partnerships were established in 2019 in the American, Far East and European markets for Armora, our modacrylic product, which has a difficult ignition feature and a difference has been made in the market with a dope-dyed product. It was decided to expand the capacity following the positive feedback obtained from our customers and seeing the market results that 1,000 tons/year production could not meet the demand.

Another noteworthy development was the cooperation between our Filament yarn Acrylusion and Sunbrella and the HRI Rugs brands, which are well known in America for outdoor products. The carpets produced with Acrylusion, are planned to be sold in the American market and then worldwide with Sunbrella. These carpets, which can be used both indoors and outdoors, were launched at the High Point / America Show in September 2019. In addition, a new development is Acrylusion being included in the collection of some brands in the knitwear sector, as well as in the carpet industry.

In Airjet yarn spinning technology, one of the short fiber spinning technologies, Highbulk yarn production was realized in cooperation with the machine supplier company. We assist our customers with technology, by promoting to the store chains.









Acrycycle; Environmentally friendly comfort



Aksa Akrilik Kimya Sanayii A.Ş.

• TRY 3.6 billion turnover

• 88% local supplier ratio

Developments in 2019

* Data 2019. ** Includes the data between 2017-2019.



• R&D budget of approximately TL 13.4 Million, making 0.37% of the turnover



• A market share of 19% in the global market and 70% in the domestic market



• 8 completed, 23 ongoing **R&D** projects

• Nearly 400 customers in more than 50 countries on 6 continents



• 30% of office workers, 17% of management bodies, 33% of the Board of Directors are women

• Participation in seven fairs abroad,



namely Domotex Hannover, H + H Cologne, Techtextil in Germany, ITMA in Spain, NSC in America, FMCEX in Iran, Destination Africa in Egypt and two in Turkey: Domotex Turkey and the 16th International Istanbul Yarn Fair.



• Market capitalization doubled from TL 1.2 Billion to TL 2.5 Billion

 Corporate Governance Rating rose from 9.70 to 9.72

• Environmental investment over USD 820,000 with an increase of 16% compared to the previous year

• 82 million MWh energy

in the last three years **

savings worth TL 8.6 million



 Recycling of 37% nonhazardous waste

• 578,000 MWh of electricity, 280,000 MWh of steam, energy supply

• 19 hours training per employee

• 21 hours of work safety training per employee, with a 16% rise compared to the previous year

• CDP Climate Change note: B-; CDP Water grade rising to B

Integrated Annual Report 2019



Integrated Annual Report 2019

Aksa Akrilik Kimya Sanayii A.Ş.



Message from the Chairman of the Board of Directors

Dear Stakeholders,

The year 2019, which we left behind, was a year in which economic uncertainties caused by geopolitical developments were felt globally. Issues such as protectionist trade policies in G20 countries and Brexit affecting the global political outlook, especially the European Union, brought economic fluctuations. All these developments affected the Turkish economy negatively in early 2019. However, beginning in the third quarter of the year, the decline in interest rates and in inflation has provided stability in the markets.

At the beginning of 2020, the pandemic that occurred in Wuhan, China caused great losses worldwide and commercial and economic activities almost came to a standstill. While this global disaster that we are still experiencing shows that economies and the business world are unprepared for such events, it proved that egalitarian structures with high adaptability and flexibility emerged strongly from crises. At Aksa Acrylic, we exhibited a strong performance both in economic terms and in the management of non-financial assets in 2019. While our turnover reached TL 3.6 billion, our "Profit Before Interest, Taxes and Depreciation", amounted to TL 574 million and rose by 4% compared to 2018. We command a market share of 19% in the global market and 70% in the domestic market. As a key player in the global competition, we aim for sustainable and profitable growth. Digitalization and innovation in all business processes with capacity and new product investments are among the most constructive tools we possess to achieve this goal. We focus on R&D activities and strategic cooperation to find new areas where acrylic fiber can be utilized and reach different markets. Our first stage investments in acrylic filament, modacrylic and artificial hair continue to progress In line with our expectations.

The products we offer to the market with an innovative perspective also contribute positively to the sustainability performance of our customers. We cannot ignore the long-term reflection of our strategic and innovative products and sustainability performance on Aksa Acrylic's valuation, now that Environmental, Social and Managerial (ESG) issues have come to the fore for companies. AKSA Acrylic, is among Turkey's leading companies with a market value of TL 2.5 billion. We are positioned as one of the companies with the highest dividend yield among the companies traded on Borsa Istanbul.

With our strong corporate management approach based on the principles of justice, transparency, responsibility and accountability, we rose to the second rank by augmenting our score this year from 9.70 to 9.72 in the study covering 49 companies included in the Borsa Istanbul Corporate Governance Index. In the Corporate Governance Awards organized by the Corporate Governance Association of Turkey, we are among the "Top Three Companies with the Highest Corporate Governance Rating" in a row. We believe that corporate and economic success should not be separated from environmental and social performance. We share our performance in this area through our sustainability reports that we have published regularly since 2004. We have been traded on the Borsa Istanbul Sustainability Index since 2018, which includes 50 companies, thanks to the successful works we have put forward. In the same direction, in 2019, we raised our environmental investments by 15% compared to the previous year, exceeding USD 820,000. On the other hand, I would like to add that as Aksa Acrylic, we have realized approximately TL 8.6 million in energy savings in the last three years.

This year, with the report we prepared, we share our integrated business model that we have created at the focus of ESG issues and the value we create. I would like to express my gratitude to all of our stakeholders, especially my colleagues, who contributed to the preparation of the report in which you will find explanations on our ESG performance and who have contributed to all the successes we have achieved so far.

Sincerely, Raif Ali Dinçkök



A Message from the General Manager

Dear Stakeholders,

We have left behind 2019 as a period of difficult economic conditions not only in Turkey but all over the world. Trade wars, rate cuts and heightened geopolitical risks directly affected the global economy. While the economic growth in China slowed down significantly, the tension between the USA and Iran caused the economic problems to intensify. The year 2019, which progressed in a stagnant course for many sectors, was a year in which the uncertainties in the acrylic fiber sector continued as in the previous year. Following the positive trend with strong demand in the third quarter, acrylonitrile (ACN) producers, our main raw material, declared a compelling reason to suspend production and one of our largest suppliers stopped production, causing serious problems on the supply side.

On the other hand, the announcement of the sanctions to be imposed by the USA on Iran, the third largest acrylic fiber market, brought uncertainties about the future in the sector. Thanks to our active marketing activities and competitive pricing strategies in 2019, we achieved encouraging results in the face of this compelling outlook. By continuing to export to more than 300 customers in more than 50 countries on 5 continents, we managed to maintain our market share with the capacity utilization rate at market averages. We realized 57% of our sales in the domestic market and 43% in the foreign market.

In addition to political and economic developments around the world, 2019 has also witnessed major environmental crises. I am of the opinion that the effects of these crises on economies in the short and long term cannot be ignored. Last year, we witnessed the devastating effects of the climate crisis, from the economy to the loss of natural habitats. Adverse weather events in our country, forest fires in the Amazon Region, high temperatures and droughts in Europe are just to name a few. We started 2020 with the fire and flood disasters in Australia and unfortunately a huge ecosystem faced destruction due to this disaster. We also see that human intervention in natural habitats fuels the likelihood of viruses spreading on a wider scale. The balances have changed all over the world with the Covid-19 pandemic that started in Wuhan, China and affected the whole world in a very short time. Governments, companies and individuals focused on understanding the impact of this rapidly spreading pandemic on the global economy and our daily lives and responding to this situation as quickly as possible. Discussions began on how to create more resilient and adaptable business models for another possible future crisis. In addition, the global pandemic has once again revealed the extent of social inequalities. In the light of all these developments, I believe that we should consider the transition from traditional management systems to innovative systems that deal with the environment, people and economy as a whole. The new manifesto, announced at the 50th anniversary meeting of the World Economic Forum in Davos, offers companies new opportunities for managing human capital. Today, companies that adopt a management approach that includes all stakeholders gain competitive advantage by attracting the new generation workforce united around common values.

At Aksa Acrylic, we had a successful year despite such challenging developments on a global scale. As one of Turkey's biggest players in our industry, we are the world's largest producer of acrylic fiber and Turkey's only producer. Our market value doubled in this period from TL 1.2 billion to TL 2.5 billion, while our turnover reached TL 3.6 billion. We rank 41st on the "ISO 500 List" where Turkey's Top 500 Industrial organizations are listed, 78th on the "Fortune 500" list, and 103rd on the "Turkey's Largest 500 Companies" list published by the Capital Magazine.

2019 was also a year in which our success was documented for us. In the "Textile and raw materials "category of the "Export Champions Awards Ceremony" organized by the Turkish Exporters Assembly, we emerged "Industry Champion " with exports of USD 334 million. We received the "50th Year" plaque at the Turkish Chemical Manufacturers Association's awards ceremony, by being cited among companies that contributed to the development of the chemical industry in Turkey for 50 years.

In order to further enhance efficiency in our operations, we take advantage of the opportunities provided by technology in different areas, from equipping our employees with digital skills to using technology in production. We provide efficiency and prevent work accidents with robotic process automation in our factory.


Our products are used as inputs in many different sectors, and with their sustainable aspects, they provide efficiency in our customers' business processes and contribute to the reduction of their environmental footprint. With our R&D activities, we advance the properties of existing products and bring new usage areas to acrylic fiber. We produce our products by following technological developments and innovations in the sector, providing high quality, competitive advantage and energy efficiency. We contribute to the fight against the climate crisis with our strategic product, carbon fiber, which stands out with its features that uplift energy production in wind turbines and reduce fuel consumption in automobiles. With the durable fibers we provide to the fashion industry, we encourage responsible consumption by extending the life of the products.

We took steps towards managing the impact of our operations with an integrated management strategy that integrates environmental, social and economic factors in a holistic manner. In this report we prepared for the first time this year, we present our integrated business model and performance to our esteemed stakeholders.

I would like to thank our customers, suppliers, shareholders, all other stakeholders and especially my colleagues for their valuable efforts in carrying us to the future.

Sincerely, Cengiz Taş

GLOBAL TRENDS



INPUTS

- Strong Financial Management

Productive Capital

Financial Capital

- 330.000 ton/year capacity Yalova factory
 Solvent recovery and polymerization units
 Power plant
 Reverse osmosis facility
- Ship waste reception facility

Intellectual Capital

- R&D investment of 0.37% of the turnover
 Well equipped R&D Center and competent R&D
- employees
- 6 registered patents, 7 new patent applications

Human Capital

- 1,203 skilled and experienced workforce
 - 52 years of deep-rooted corporate culture

Social and Relational Capital

- Strategic collaborations
- Solution partnership with customers and suppliers
 Two-way and strong stakeholder communication

Natural Capital

 Chemical raw materials, the main raw material being Acrylonitrile
 Energy
 Water



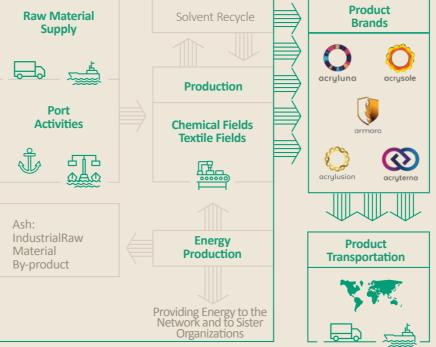
VALUE AREAS

Innovative Products and Customer Focus Efficient Operations with Focus on the Environment and People Economic Sustainability and Strong Corporate Management

Risk Management



Strategyc Resources



OUTPUTS

Financial Capital

- USD 643 Million turnover
- 48% Export Share in turnover
- 70% domestic market share
- Turkey's only and the world's largest acrylic fiber manufacturer

Productive Capital

Production capacity increased to 330,000 tons per year
 USD 30 million investment in modernization, efficiency and new products

Intellectual Capital

- 52 years of brand perception
- 31 R&D project
- Modacrylic Armora with flame retardant feature
- Acrylusion, long-lived and produced with less energy
- Being one of the 9 countries in the world where Carbon Fiber can be produced

Human Capital

- 30% professional women workers
- 33% Women in Executive Board
- 95% of employees subjected to regular performance and career development evaluation
- 19 hours SHE taining per employee

Social and Relational Capital

- Strong business partnership network in Yalova
- Since 2009, being included in the UN Global Compact
- 100% response rate to customer complaints
- 8-day deadline period giving customers a competitive advantage

Natural Capital

- 82,000,000 MWh energy savings worth TL 8.6 million in the last 3 years
- CDP Water Program grade rose to B
- CDP climate change grade at B- level
- 37% waste recycling



We are providing sustainable solutions with the power of R&D and cooperations.

Aksa Acrylic Integrated Management Model

Natural resources are diminishing rapidly due to rapid population growth and consumption habits. Water, one of the main sources for production, is running out in many parts of the world. According to projections, two-thirds of the world population will experience water shortage by 2025.⁽¹⁾ It is estimated that the demand for fossil fuels will grow by 40% by 2030, but it is thought that it will not be enough to reach new reserves in the face of rising demand.⁽²⁾ While the climate crisis intensifies problems such as the biodiversity loss and water stress, it also requires transformation in energy supply. Managing these issues, which have significant effects on production activities in the long and short term, has become a fundamental requirement for the functioning of the business world.

We are aware that renewable energy, responsible use of resources and investment in new technologies are important tools in combating global crises. By responding to the technology and digitalization trend that triggers a major transformation globally, we improve our ability to adapt to changing conditions and reduce our environmental footprint. All over the world, the importance of managing non-financial assets such as natural resources and human resources. as well as financial assets have been understood. The COVID-19 pandemic revealed that companies that shaped their business strategies around Environmental, Social and Managerial (ESG) issues performed significantly better in various markets around the world. (3) Environmental crises, next-generation talents, consumption habits and economic conditions drive the future of the business world. With the integrated management approach, we make all these elements and their effects a part of our business model.

¹ Evans. A., (2011). Resource scarcity, fair shares and development. WWF-UK / Oxfam Discussion paper ² International Energy Agency (2009). World Energy Outlook 2009. Paris: IEA. ³ Increasing risk management & resilience through ESG investing, 2020, Wbcsd



Integrated Annual Report 2019

We act with the mission of guiding the sector we lead and creating sustainable value for our shareholders. Our business model includes raw material procurement, production in textile and chemical fields supported by R&D and technological investments, and the delivery of our products, which stand out with their sustainable features at the end of this process, to our customers. Within our business model, we reduce resource use with solvent recovery. With the electrical energy and process steam we produce, we meet our own energy needs and supply excess energy to the free market.

Our products, which have durability, reusability, longevity and recyclability properties, contribute to the improvement of environmental and social performance of our customers from different sectors. We are positioned as the solution partner of our customers.

We produce sustainable solutions for industries with the power of R&D and collaborations.

R&D & innovation and collaborations are important facilitators in our value creation process. Thanks to our R&D investments, qualified R&D employees and technological infrastructure, we offer innovative products that meet the requirements of the era and provide solutions to critical global problems. Growing through strategic partnerships is one of the basic elements of our vision model. We believe in the power of collaborations with universities and stakeholders from different sectors for new product development and process improvement. We act with a collective responsibility approach to develop solutions to reduce environmental impact; we come together with industrial companies.

We create value for our business and society with our participatory management, innovation and openness to change, lean thinking, experience and knowledge and our willing, committed, resultoriented employees. Our goals to sustain this value and achieve sustainable and profitable growth are:

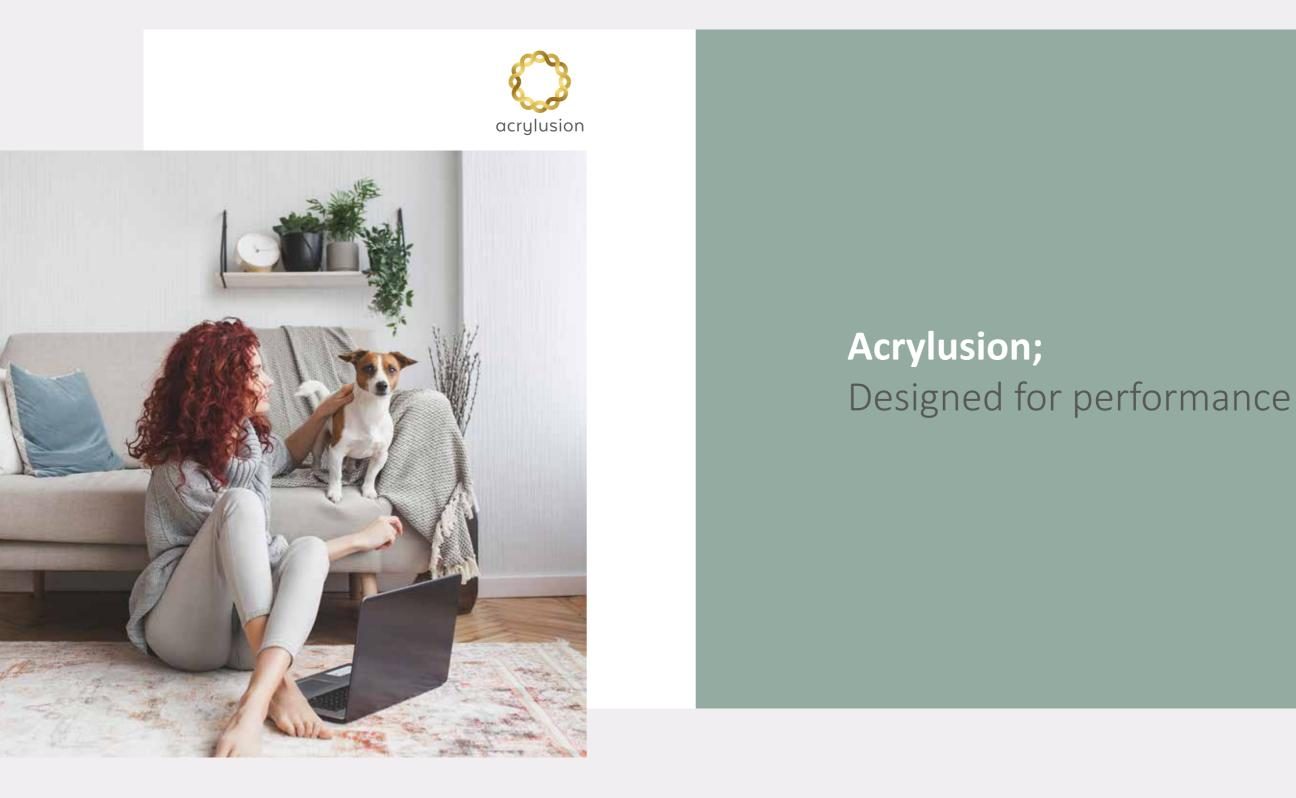
- To maximize operational excellence by investing in technology,
- ◆ Finding new usage areas for acrylic fiber,
- Growth through new products and strategic alliances.



What we are for?	for our stakeholders
	In order to reach sustainable growth and profitability by;
our Higher Goals	Investing in our technology to maximize operational excellence
Goals Where we are heading?	Discovering new usage areas for acrylic fiber
	Growing through new products or strategic collaborations
Our Core	HSE Awareness
Values What defines our stand?	Compliance with ethical values
	Openness to cooperation
	Customer orientation
	Participatory management
Our Basic	Innovativeness and openness to change
Qualities	Lean thinking
What our best features are?	Experience and knowledge accumulation
,	Enthusiastic, loyal and result-oriented employees

Value Areas	High priority issues	Contribution to Sustainable Development Goals
Innovative Products and Customer Focus We respond to the needs of our customers in an agile manner with our innovative products and customer- oriented approach that we have developed with our technology and R&D investments. Our products offer solutions that will improve our customers in many areas, from their work safety performance to their environmental impact. With a customer-oriented approach, we create value to move our customers' business forward.	 R&D and Innovation Developing eco-friendly and safe products Product life-cyle management Customer satisfaction 	 9.4. Until 2030, with each country taking action in accordance with its own capacity, raising the efficient use of resources and developing the infrastructure and reinforcement industries in a sustainable manner through the adoption of cleaner and environmentally sound technologies and industrial processes 12.2. Ensuring the sustainable management and effective use of natural resources until 2030 12.4. Ensuring environmentally sound management of chemicals and all wastes throughout their life cycles in accordance with international frameworks agreed upon by 2020, and significantly reducing the mixing of these chemicals and wastes into air, water and soil in order to minimize the negative effects of these chemicals and wastes on human health and the environment. 12.5. Significant reduction of solid waste generation by prevention, reduction, recycling and reuse by 2030 17.16. Enhancing Global Partnerships for Sustainable Development, complemented by multistakeholder partnerships that mobilize and share knowledge, expertise, technology and financial resources to support the achievement of the Sustainable Development Goals in all countries, especially developing countries
Efficient Operations with focus on the Environment and People Responsible use of resources and effective management of human resources ensure efficiency in our operations. We reduce our environmental impact with the minimum use of natural resources, recovery and recycling focus areas. These focus areas are also reflected in the production stages. While we reduce our environmental footprint in our own business, we also contribute to the environmental performance of our customers with products with low environmental impact. Our employees are among our most valuable assets for sustainable success. We invest in their talents and focus on the empowerment of women employees.	 Greenhouse gas emissions and air quality Energy and climate change Safety, Health and Environment Water and waste water management Increased use of recyclable raw materials in production Green chemistry Employee engagement and satisfaction Human and Employee Rights Waste Management Qualified workforce and talent management 	 8.8. Protecting the rights of employees and developing safe working environments for all employees, including migrant workers, especially women migrants, and people working in precarious jobs 8.8.1. Frequency rates of fatal and non-fatal occupational accidents, by gender and migrant status 13.1. Strengthening resilience and adaptation capacity against climate related risks
Economic Sustainability and Strong Corporate Governance We maintain our industry leadership with our financial sustainability and strong corporate governance	• Financial Performance	 8.2. Higher economic efficiency through focusing on high value-added and labor-intensive sectors and through diversification, technology development and innovation 16.5. Significantly reduce corruption and bribery in all its forms

Integrated Annual Report 2019



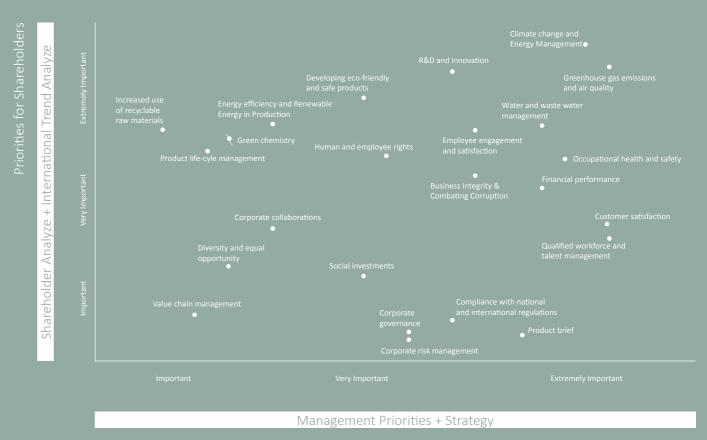


Prioritisation Analyse

We consulted our stakeholders and analyzed global trends to determine the material issues affecting our operations and the industry in accordance with the AA1000 Stakeholder Engagement Standard. These material issues tell us where to focus while evaluating the opportunities and risks that affect us. Additionally, they shape our sustainability investments and serve as a comprehensive reference for responsible investors. While identifying our material issues we consulted our customers, investors, shareholders, employees, business partners, analysts, and suppliers as well as public institutions, the media, universities, and NGOs. We contacted our stakeholders with an online questionnaire and achieved a 45% response rate. In addition, we addressed material issues affecting our business and the industry, such as global risks specified by the World Economic Forum (WEF), industry standards set by the Sustainability Accounting Standard Board (SASB) and the Sustainable Development Goals. The sustainability strategy of DowAksa, a joint venture based on 50% equity, provided us with insight in determining our priority areas. In addition, we draw upon impact analysis methodology, which is recommended by the SASB in determining priority areas and allows us to address each area in terms of various impacts and opportunities. Following this comprehensive analysis process, we categorized priority areas as priority, high priority and utmost priority.



Materiality Matrix



Sector Leadership

We are Turkey's only and the world's largest producer of acrylic fiber. We focus on creating value for our business and society, powered by industry leadership. We aim to lead in every field in our industry with our strong financial structure, corporate governance understanding, newly developed products and new markets we open up to. We have a wide range of influence from suppliers to our customers. We contribute to the sustainability transformation of different sectors with the innovative products we develop.

• We rank 41st on the "ISO 500 List" where Turkey's Top 500 Industrial organizations are listed, 78th on the "Fortune 500" list, and 103rd on the "Turkey's Largest 500 Companies" list prepared by the Capital Magazine.

• We export to more than 300 customers in more than 50 countries on 5 continents.

• We have received the "Industry Champion" award with USD 334 million worth of exports in the category of "Textile and Raw Materials" at the "Export Champions Award Ceremony" organized by the Turkish Exporters Assembly.

• We received the "50th Year" plaque at the Turkish Chemical Manufacturers Association's awards ceremony, by being cited among companies that contributed to the development of the chemical industry in Turkey for 50 years.

• We have been included in the BIST Sustainability Index for the second time.

◆ In the study covering 49 companies included in Borsa Istanbul Corporate Governance Index, we secured the second place by raising our score from 9.70 to 9.72 this year.



Economic Sustainability

As one of the biggest players in our industry, we also demonstrate a strong performance in the economic field. With our turnover of TL 3.6 billion, we have a market share of 19% in the global market and 70% in the domestic market. **We realized 57% of the sales we made in 2019 to the domestic market and 43% to the foreign market.** Managing environmental and social impacts and how they will reflect on the company's balance sheet in the medium and long term is critical for sustainable economic growth. We also consider the contribution of these reflections to the valuation of our company. Therefore, we manage our economic and non-economic assets with an integrated approach.

A market share of 19% in the global market and 70% in the domestic market, TL 3.6 billion turnover, a doubled market value from TL1.2 billion to TL 2.5 billion.

Economic and Sectoral Outlook

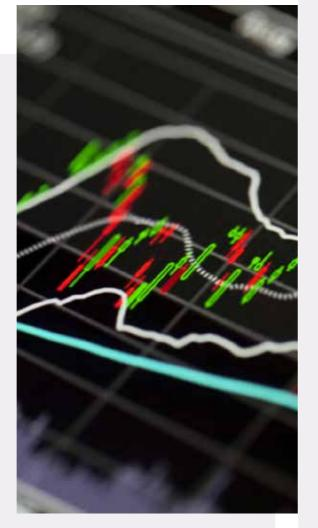
Developments in trade policies, especially the US-China trade war, the weak course of global manufacturing, the slowdown in the EU economies, geopolitical developments such as Iran sanctions and Brexit, and the uncertainty created by the US elections in 2020 were among the main risks affecting the global economy in 2019. The world economy, which followed a strong course in 2017 and the first half of 2018, had a difficult period since the first half of 2018, with the effect of trade wars. According to the International Monetary Fund (IMF), global growth for 2019 was estimated at 3%. In the period of 2020-2021, it is predicted that the growth will approach 3.6% and reach the average of the last 10 years.

While global industrial production was at a negative growth rate in October 2019, the value of the Purchasing Managers' Index (PMI) in the manufacturing industry fell below 50. In 2020, it is expected to remain at a similar level.

While globally effective risk elements created pressure on developing countries, the Turkish economy started to grow again after a recession in 2019 as a result of the measures taken and structural changes implemented. Records were broken in exports, while record current surpluses were seen. Turkey is expected to record a growth of 3% in 2020.

As the blended fabrics to which acrylic fiber is added raise the flexibility and durability of the end product, the use of acrylic fiber is expanding, and this is among the important factors that trigger growth in the market.

As of 2019, Germany is the leader in the market where Germany, France, India and China are among the top four major players. With a market share of 19%, we are one of the most vital players on a global scale, shaping the industry.



Investments

In 2019, when modernization and standardization investments were generally intense, some USD 30 million of investment expenditure was made.

Energy, Production and Sales

Our company meets its own energy needs with the electric energy and process steam it produces and sells the excess of the energy produced in the free market. Our company meets its own energy needs with the electric energy and process steam it produces and sells the excess of the energy produced in the free market. With a capacity of 145 MW of electricity and 1,005 tons/hour of steam production, our Company has achieved European norms with its water - steam quality in the Power Plant where the improvement efforts and investments were put into operation in 2019. In this way, the entire power plant, and especially the 99 MW power turbine, which was put into operation in recent years, has been operated on the basis of operational excellence and profitability strategies. As a result we were able to produce low-cost and quality energy.

With the turbine renewal and steam line modernization projects planned for the coming years, this mission will be enhanced. By following the latest technologies, using competent consultants and academic partnerships, the mission of low-cost and quality energy will be carried forward continuously.

In 2019, all maintenance and investment units were combined under one roof within the scope of operational excellence. In 2019, when modernization and standardization investments were generally intense, some USD 30 million of investment expenditure was made.

State-of-the-art fire detection and extinguishing systems have been installed at all sites throughout the facility. In 2019, a total of USD 6 million was spent on these 7 projects.

By establishing a condensate treatment plant for sustainable energy production, the working times of the power plant have been increased.

We decided to renew all autoclaves in the facility, and changes started in this context in 2019.

The new deionized and ultra-pure water production facility, which was built to ensure sustainability, was established at a price of USD 5 million. In this way, the chemicals consumed to produce the water used in the process have been reduced by 50%.

Project

- Infrastructure and Maintenance Investments
- Energy Efficiency Enhancing Investments
- Textile Investment
- Process and Product Development Investments
- Seveso Investment
- Renewal Modernization Investment



102-45

Within the scope of Seveso, advanced technology fire detection and extinguishing systems were installed in critical fields such as polymer, fiber drafting, and energy, in place of standard systems. Within the scope of sustainability works, a new deionized water production facility with a technology that cuts the chemical consumption in half was established.

Capital and Shareholding Structure

Aksa accepted the registered capital system outlined in the provisions of Law No. 2499, and on the basis of Permission No. 90 granted by the Capital Markets Board on February 20, 1992, the Company adopted this system. The Company's registered capital is TL 425,000,000 (valid for 2016-2020), and its paid in capital stands at TL 185,000,000. Company shareholders and their respective shareholding are as provided in the table:

Capital and Shareholding Structure

Shareholder	Share (%)	Nominal Value (TL)
Akkök Holding A.Ş.	39.59	73,237,497
Emniyet Ticaret ve Sanayii A.Ş.	18.72	34,638,843
Other ^(*)	41.69	77,123,660
Total	100.00	185,000,000

^(*) 37.68% of Aksa's shares are traded on BİST, de facto, as of December 31, 2019, and 1.99% of the shares are owned by the Company.

Shares that were bought back

The share buyback program was initiated with the decision of the Board of Directors dated 9 May 2018. Within the scope of the current program, a total of 3,675,059 shares, which corresponds to 1.99% of the Company's capital were bought for TL 38.027 thousand. The financing of the share buyback is obtained from the Company's internal resources. The sale of all repurchased shares was realized on 23 January 2020 at a price of 13.87 TL.



Subsidiaries Dow Aksa

With the aim of offering an extensive product range and technical service to the global composite sector, which uses carbon fiber as raw materials, DowAksa was established as a joint venture between the Dow Chemical Company and Aksa Akrilik San. A.Ş. in 2012. Carbon fiber is a strategic product with high added value that provides innovative solutions to critical global problems such as raising the energy production of wind turbines, reducing fuel consumption in automobiles, strengthening infrastructure and structures and extending their life span. With the completion of projects focusing on reducing product costs in 2018, the base product cost has been reduced to its lowest since 2012 and cost savings of up to 40% have been created compared to previous years. DowAksa's carbon fiber production capacity is over 90% and efforts to expand its capacity to 5.500 tons/ year will begin in 2020.

Aksa Egypt


Aksa Egypt is a 99.8% subsidiary of Aksa and extends the scope of activities of Aksa in the whole North Africa region and especially in Egypt. It has a capacity of about 15,000 tons. In 2019, Aksa Egypt maintained its position as the key player in the Egyptian market with approximately 10,000 tons of sales and a turnover of up to USD 25 million.

Subsidiaries Title	Country	Operation	Subsidiary(%)
Aksa Egypt Acrylic Fiber Industry S.A.E. ^(*)	Egypt	Textile	99.84
Title of Partnership Subject to Joint Management	Country	Operation	Subsidiary(%)
DowAksa Advanced Composites Holding B.V. ^(*) Th	ne Netherlands	Foreign	50.00

^(*)No dividends were received from these companies in 2019.







Armora; Armoring you for safety and comfort



Durable and Innovative Products

In the face of global environmental problems such as climate change and plastic pollution putting pressure on natural resources, consumers and investors expect companies to produce more responsibly and transparently. As the world's leading acrylic fiber producer, we create common value by taking advantage of opportunities against environmental risks. With our strategic product, carbon fiber, we contribute to the fight against the climate crisis, and we encourage responsible consumption by extending the life of our products with durable and innovative fibers.

We offer durable, safe and innovative products and create value for our customers with our business model based on R&D, innovation and customer focus. We offer products and solutions that respond to the sustainability needs of our customers and their customers. We design our products in a low environmental impact and efficient manner, in accordance with customer expectations and contemporary requirements. Technological developments that we adapt to our processes with R&D and innovation investments are among our principal tools that enable us to support the transformation of our customers and therefore different sectors.

Textile Exchange, which promotes sustainable practices in the textile value chain, is among the organizations we are a member of. Our innovative products, which we have created based on the standards and principles of the company, set an example for creating sustainable value in the sector. In 2020, we aim to enter the Textile Exchange's Prefered Fiber Material (PFM) list.





We work towards the Global Goal of ensuring sustainable management and effective use of natural resources by 2030 (12.2).

Our Products

In order to meet the differentiating needs of our customers, of which we are solution partners, we advance the features of existing products with R&D and bring new usage areas to acrylic fiber. We are constantly expanding our product portfolio with our competence in R&D and innovation. We manufacture our products by following technological developments and innovations in the sector, providing high quality, competitive advantage and energy efficiency.

Under Aksa Acrylic, we develop sustainable products with R&D and innovation investments. While Acryluna, Acrysole and Acryterna come into prominence with their durability and reuse, Acrylusion stands out with its longevity and low water consumption and Acrycycle stands out with its features that minimize the use of natural resources. Armora, on the other hand, guarantees the safety of employees in risky working environments with its fireretardant feature, and prevents exposure to chemicals thanks to its developed polymer.



Types of Acrylic Fiber	Product	Usage Areas	Features	Product Sustainability
Textile Fibers	acryluna	It is used in different products from knitwear to carpets, hand knitting to upholstery and blankets.	 Resistance to sunlight No smell More than 10,000 color varieties Easy to wash and keep its shape Resistance to moth, mildew and chemicals 	 Thanks to its low moisture retention feature, it dries without the need for a dryer and minimizes microfiber release. Acryluna-Everfresh fiber causes less microfiber release as it requires less washing thanks to its antimicrobial feature. It does not require ironing after washing and thus prevents significant energy consumption. Thanks to the Pillout technology, it can be used for a long time since it does not cause pilling. Compared to other fibers, it requires less energy and water thanks to the dyeing technology. With these features, it stands out as a product with low environmental impact.
	acrycycle	It is used in textile products such as ready-to-wear, carpet, upholstery fabric and blankets.	 Acrycycle is a fiber produced by recycling wastes generated during production processes. 	Acrycycle stands out with its feature that minimizes the use of natural resources. Compared to traditional fibers, 86% less water is consumed in its production; It provides 30% less carbon emission.
Outdoor Fiber	acrysole	It is mainly used in convertible automobiles with headliners, boat covers, indoor and outdoor furniture and awnings.	 Durability, longevity and hygiene Excellent light and weather fastness The ability to keep its shape in the fabric High wear resistance Resistance to moth, mildew and chemicals 	In terms of low environmental impact, it stands out most with its low water consumption during the coloring process.
Industrial Fiber	acryterna	It is used in filters, concrete production for stronger structures, car batteries and brake pads for longer life.	 High strength Low shooting Chemical resistance Temperature resistance High level of filtering Excellent hydrolysis resistance Reliability up to 140 °C peak temperature with 125 °C continuous operating temperature with high modulus 	 It is used in industrial facilities for a long time thanks to its resistence to high temperatures and chemicals. Copolymer has twice the length of service life due to its higher strength compared to acrylic. Since its hydrolysis resistance is much better compared to PES, it has twice the lifespan compared to other fibers.
Acrylic Filament	acrylusion	It is used in carpet and upholstery fabrics.	 Pigment dyed acrylic filament yarn product Silky softness and shine Lasting and vibrant colors Resistant to bleach Zero dust, dirt-free and easy to use Resistance to moth, mildew and chemicals 	 Compared to other products, low water consumption is made during dyeing. Since there is almost no pilling, it is among the products with a long service life. It provides low water consumption during use with its easy cleaning feature.

New Products and Technologies

As the world's largest acrylic fiber producer, we aim to maintain our leading position, enter new markets and reach different customer groups. In this direction, we continued to develop products and technologies that stand out with their durable and innovative aspects with R&D in 2019. The ratio of new products to company turnover was 0.17%. (The share of our sustainable products in turnover is 95%.) Product development studies contribute to expanding the area of usage of acrylic.

R&D at Aksa Acrylic

- R&D budget of approximately TL 13.4 Million, making 0.37% of the turnover
- 38 R&D employees
- ♦ 8 completed, 23 R&D projects
- The ratio of new products to company turnover is 1.14%
- "Alternative Solvent Project" for the transition to a greener solvent
- "Project for Recovery of Acetic Acid Going to SSI Unit" in order to reduce cost and energy consumption by reducing the amount of acid in the rotating solution
- "Modacrylic Fiber Development Project" for the flame retardant fiber sector
- Ongoing studies for biodegradable fiber

Carbon fiber

In 2009, we entered the carbon fiber market thanks to our R&D efforts. In 2012, we founded DowAksa, a joint venture based on 50% equity with Dow Europe Holdings B.V., a subsidiary of The Dow Chemical Company. We continue our production as Turkey's first and only company operating in the carbon fiber industry, with a production capacity of 3,500 tons per year. Carbon fiber is a high value-added and strategic product that provides innovative solutions to the most important problems facing the world such as increasing the energy production of wind turbines, reducing fuel consumption in automobiles, strengthening infrastructures, and reinforcing structures to extend their lives.

This energy-efficient product reduces carbon emissions and provides financial benefits by extending the life of buildings.

Armora: In 2019, we established partnerships with Armora, a modacrylic product with a high degree of non-flammability, in the American, Far East and European markets and made a difference in the market with the dop dyed product. Our dop dyed modacrylic product enabled us to create a new market due to its high light and air fastness in awning fabric. In protective clothing, in addition to high light and air fastness, it provides long-lasting use with color permanence thanks to its resistance to industrial washings. We have received positive feedback from customers about the new product we produce for use in textile products such as protective clothing, upholstery and awning fabric, and we decided to expand production accordingly. We are also exploring the usability of modacrylic fiber in different markets such as home and transportation textiles.

Filament special products: We continue to work on the production of high water-shrink filament and modacrylic filament yarn. After our ongoing patent applications in the filament special products group, we will bring new products to the market.

Product traceability on customer basis: Within the scope of the studies we have been carrying out since 2018, we aim to bring traceability feature to the fiber. This feature provides the opportunity to follow up the textile products put on the market by our customers. In this way, we will be able to determine whether it was Aksa Acrylic fiber by analyzing when customers or our company receive any negative feedback about the product. Traceability will help us improve customer satisfaction and protect our brand reputation by preventing false reports.

Acrylic fiber production by gel spinning method:

Acrylic fiber is produced in two different systems: wet fiber spinning and dry fiber spinning. By using the gel spinning method in the wet fiber spinning system, we give the fiber a higher strength and a durable structure. Within the scope of the ongoing project, we aim to achieve results such as industrial new fiber drafting system, high strength, high elongation and capacity increase.



Value for Entrepreneurship Project

Aksa Akrilik, the world's largest acrylic fiber producer, aims to invest in both the industry and the future by supporting innovative and technology-developing startup projects that contribute to sustainability. Aksa Akrilik cooperates with ITU Cekirdek, an early stage venture platform that combines science, technology and design, within the scope of the start-up support project called "Value for Entrepreneurship". There is no financial expectation in the project, where entrepreneurs will be given financial support in realizing their projects and mentoring support to carry out their current business.

In the first year of the project, it is decided to invest in the start-up company called Porima that started the production of cartridge for three-dimensional printers, which is accepted as the technology of the future. Porima, established in 2017, which operates in Yalova, where Aksa Akrilik has production facilities, aims to reduce foreign dependency in the cartridge used in three-dimensional printers with domestic filament production.

Quality and Product Safety

We are committed to producing products responsibly for employees, customers, society and the environment throughout their entire life cycle. In this direction, we apply international product safety and quality standards in all processes from raw material procurement to the delivery of the final product to the customers. Since 1995, we have had OEKO-TEX[®] Standard 100, an independent inspection and certification system covering all production stages of textile products. By producing all Aksa products in accordance with this certificate, we ensure that we produce without harming human health and the environment. We also offer Acrcycle branded products that contain recycled material within the scope of Recycled Claim Standard (RCS), which confirms the presence and amount of recycled material in the final product, if requested by customers.

Additionally, we closely monitor our operations in Europe and Turkey through Registration, Evaluation, Authorisation and Restriction of Chemicals (REACH) to determine the safe limits of chemicals for human health and the environment. By putting into use the new chemical management system in 2019, we made the management of chemicals reliable and traceable, and gathered the health and environmental effects of each chemical used on a single platform. The Safety Data Sheets of all chemical-derived raw materials and auxiliary materials supplied to our factory are checked for compliance with the relevant legislation. According to the material hazard information contained in the safety data sheets, studies are carried out on the health and safety of the employees and the safety of the process. We will manage substance classification, annual usage amount and supplier information with a chemical management system in order to make records in accordance with the KKDIK (Registration, Evaluation, Authorization and Restriction of Chemicals) legislation that will start after December 31, 2020. All information on chemicals is stored under the name of "Chemical Management Report" in the integrated database of the company and is the basis of the chemical management system.

We are the signatory of the Triple Responsibility Commitment, which is a voluntary practice that ensures that companies operating in the chemical industry since 1993 will pay utmost attention to the environment, human health and occupational safety at every stage of their activities and fulfill their social responsibilities regarding their activities. Also, last year, we switched to the TS EN 9001: 2015 certificate with the version update in the ISO 9001 Quality Management System standard.



Customer Focus

At Aksa Acrylic, we are positioned as the solution partner of our customers with a customer-oriented approach, which is one of our core values. Global trends such as the climate crisis, limited natural resources, demographic changes are transforming the needs of customers. Changing demands and expectations provide input for product development processes. In this direction, we expand our R&D studies for the development of products with low environmental impact and contribute to the sustainability performance of our customers. Standing out among these, the carbon fiber product provides added value to customers in many aspects such as energy efficiency and financial profitability. With our innovative and diverse product portfolio, we support customers to stand out in the competitive race in their respective sectors.

In 2019, we served nearly 400 customers in more than 50 countries on 6 continents.

We serve in two main groups: standard fibers such as carpet, knitwear and blankets and technical fibers such as modacrylic, filament and homopolymer. In this way, we offer customized products according to customer groups. 70% of our customers are standard fiber customers and 38% are technical fiber customers. 8% of our customers buy technical and standard fibers.

We establish bilateral communication in order to keep customer satisfaction at the highest level and to closely follow the opinions and demands of the customers. Customers can convey their feedback to us through communication channels such as e-mail, video call and Whatsapp. We record the submitted feedback in the database. At the daily quality meeting, we share the notifications with the factory employees, talk to the relevant unit for a solution, and provide the customer with information and solutions on the issue. We reviewed all 365 feedbacks submitted in 2019. We resolved 45% of them by determining the root cause. It was determined that the notifications that were not taken action were due to customer use.

Customer feedback plays an important role in the creation of action plans for the improvement and development of products. To support our customers in the standard fiber group to maintain their competitive position in the fast fashion market, we launched the Express Service service, thereby reducing the delivery time from 30 days to 8 days. In order to follow the needs and opinions of customers more closely, we aim to conduct a customer satisfaction survey with broad participation by 2020.



AksaGO

With AksaGo, the internet and mobile sales platform where we offer a digital shopping experience, we provide the opportunity to quickly create orders and requests. Customers who can view the current status of their requests with AksaGo can also access past order information through this platform. Thus, they have a more effective shopping experience. In 2019, 57% of total orders were made through AksaGo, and these sales accounted for 52% of the total revenue. In 2020, we aim to increase the rate of domestic customers using AksaGo from 89% to 96%.

Protection of Personal Data

We fully comply with legal requirements and international standards on the privacy and protection of customer information. We have been carrying out information security management since 2016 within the scope of the international standard ISO / IEC 27001 Information Security Management System.

You can access the Information Security Management System Policy from the Corporate tab, Policies section of our website.

Compliance with the Law on the Protection of Personal Data


With our work we have carried out since 2018, within the scope of the Compliance with Personal Data Protection Law, the protection of fundamental rights and freedoms, protection of privacy, information security and respect to ethical values, constitute our primary principles.

In this context, we have completed our VERBİS (Data Controllers Registration Information System) registration and continue to fulfill our responsibilities in compliance with the required legal requirements.



Sub Brands / Special Products

ever**fresh**




Everfresh; Everlasting Freshness

Integrated Annual Report 2019

Efficient Operations

Operation and resource efficiency constitute one of our most critical value areas at Aksa Acrylic. In the population estimates for 2030, it is predicted that the world population will reach 8.5 billion.⁽¹⁾ With the deepening of the pressure on natural resources due to the increase in population and demand, efficiency in business processes and consequently resource savings will become more important than ever. In order to increase efficiency in our operations, we invest in developing our human resources who have perfected our work with their skills. We protect our natural resources for the sustainability of production. We support low environmental impact production models. From equipping our human capital with digital capabilities to the use of technology in production, we take advantage of the opportunities provided by our age in different areas.

The value area we define as efficient operations is not limited to our own operations. At the same time, we consider the opportunities our products bring to customers within the scope of operational efficiency. The products we develop with an innovative approach contribute to safe, efficient and low environmental impact production, processes and operations of our customers and touch the lives of the end consumer. For example, the carbon fiber used in airplanes provides lightness and reduces emissions related to fuel consumption. Fibers with fireproof and non-flammable properties contribute to ensuring occupational safety. Acrylic fiber, which stands out with its durability feature, increases the service life of the product. In this sense, we provide efficiency not only in our own resources but also in the resource management of our customers.



Natural Resource Management

Today, global trends put significant pressure on natural capital, which is indispensable for the continuity of life and work. Among these global trends, the climate crisis, rapid population growth, exponential increase in plastic pollution and reduction in natural resources directly affect our operations.

On the global agenda, the commitment to limit the global temperature rise to 1.5 °C in order to manage the risks due to climate change⁽¹⁾ and preventing waste pollution, especially plastic, are among the most critical issues. Limited resources need to be protected with more measures and transformation in business models. The increase in resource scarcity reveals the necessity of economic growth by consuming less natural resources.⁽²⁾

Acrylic fiber is a product that has environmental effects such as high energy and water use in production. On the other hand, it provides important opportunities for the development of responsible consumption habits with its features such as durability and late aging, and stands out with its strategic areas of use in different sectors.

In addition to the positive impact we create, we also manage the risks associated with negative effects. In this context, we take advantage of low-carbon production opportunities to reduce the effects of climate change, and focus on reducing the pressure on water resources. We implement practices aimed at recycling wastes to the economy by evaluating cyclical approaches at every stage of the production, from design processes to the evaluation of waste. We are included in CDP Climate Change and CDP Water Programs from 2018. While our CDP Water rating rose to B in 2019, our CDP Climate Change rating remained at B-.

In 2019, we made an environmental investment of USD 820,000, with an increase of 15% compared to the previous year, in order to manage our environmental impact and use our resources in the most efficient way.

While conducting environmental management with the Environmental Management System Policy, we carry out our practices in this area under the guidance of the Framework Environmental Management System Summary. In accordance with the Environmental Management System standard and conditions, we establish a comprehensive environmental management system, including processes and their interaction, and ensure the implementation, maintenance and continuous improvement of the relevant system. We manage all of our facilities at international standards in accordance with TS EN ISO 14001, TS 18001, ISO 50001, ISO 9001, TS ISO / IEC 27001, Green Port / Eco Port, ISO 14046, ISO 14064, TS EN ISO IEC 17025 certificates.

As of June 2018, we started to receive services from Yalkim OIZ Environment Directorate on Aksa Waste Management and Environmental Consultancy. The environmental impact of all business processes is evaluated with the consultancy service received. Aksa HSE Directorate and Corporate Development Directorate are informed about all activities carried out within the scope of environmental legislation in Aksa. Within the scope of Integrated Management Systems, the Institutional Development Department is responsible for fulfilling the requirements of this system and ensuring that the relevant policies are established. In 2019, we reviewed the leadership roles and responsibilities in order to augment the success of the system by focusing on the issues related to the expectations of our stakeholders and the environmental conditions affecting Aksa Acrylic in our Environmental Management System approach. By raising the emphasis on the improvement of environmental performance, we adopted a proactive approach with a life cycle perspective on issues such as sustainable resource use, climate change and reducing the effects, and protection of biological diversity and the ecosystem. Last year, we switched to the Environmental Management System TS EN ISO 14001: 2015 version.

¹ Sustainable Development Goals Report 2019 ² Sustainable Development Goals Report 2019

¹ United Nations Population Forecast

Climate Crisis and Energy

Climate crisis and environmental risks constitute the biggest global risks for the next 10 years.⁽¹⁾ The climate crisis, which has a direct impact on the ecosystem, food, human life and habitats, has become one of the most vital global trends that necessitates transformation in the business world. Our production processes are energy intensive. Therefore, every measure taken to reduce the effects of the climate crisis has a great impact on our business model and energy resources. We are evaluating investments to be made in energy efficiency projects, superior and cleaner fossil fuel technologies within the framework of transition to a low carbon economy and sustainable economic growth.



Issues related to the climate crisis are under the responsibility of the Sustainability Committee under the Board of Directors.

The ever-intensifying sensitivity and expectation in low-carbon production in the markets we export to trigger our investments in this area.

13 action

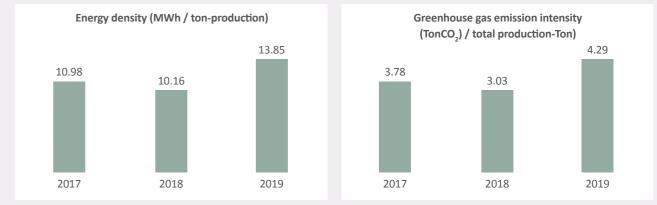
0

13.1 of the Global Goals: We contribute to strengthening the resilience and adaptation capacity against climate-related risks.

We are taking the 7.A to the agenda, which indicates the promotion of technologies that include renewable energy, energy efficiency and advanced and cleaner fossil fuel technology.

The growing sensitivity and expectation in low-carbon production in the markets we export to trigger our investments in this area. Depending on the energy intensity of our production processes, we calculate the possible costs that the climate crisis may bring and follow them among environmental risks. Our performance has been audited under ISO 14064-1 since 2010.

We use our resources effectively. With energy-saving projects, we have saved approximately 82,000 MWh of energy in the last three years, worth some TL 8.6 million.



We also provide the energy we generate in our natural gas and cogeneration power plant for the purpose of uninterrupted production to the subsidiaries and supply the excess energy to the electricity market. We have a production capacity of 145 MW of electricity and 1,005 tons/hour of steam. We achieved European norms with the water-steam quality in the power plant with the improvement works and investments made in 2019. The entire power plant and the turbine with 99 MW power, which has been commissioned in recent years, are operated in accordance with our strategy of operational excellence and profitability, thus producing low-cost and high-quality energy. We raised the operating time of the power plant by establishing a condensate treatment facility.

In 2019, we supplied approximately 578,000 MWh of electricity and 280,000 MWh of steam energy.

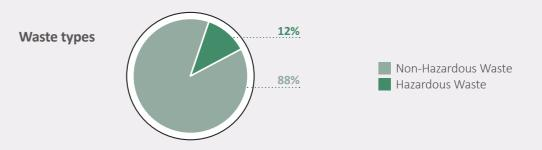
Polymerization Unit Energy Saving Project

We set out to provide operational convenience and energy savings (cost reduction) for the polymerization unit. We made changes in the usage points and exchangers in order to benefit more efficiently from the hot filtrate (residue) water, which is one of the waste heat sources in the unit. We have achieved the 1 million kcal/hour energy savings we targeted.

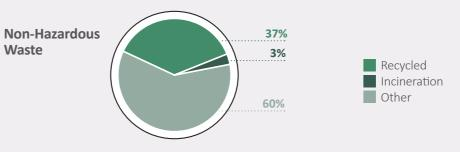
¹ World Economic Forum, Global Risk Report 2020

Waste

Waste management is a vital part of environmental impact management. Thus, we set priorities in waste management to reduce and separate waste at the source and follow the relevant legislation in their disposal. **In 2019, we recycled 37% of non-hazardous waste.**



At the same time, we invest in innovation to reduce waste and pave the way for reusable designs with a product life cycle approach. **Our aim is to reduce the environmental impact of the sector by ensuring the establishment of responsible production and consumption approach, especially in the fast fashion sector, and to ensure that consumers cause less waste with longer-lasting products.**



*In the other category, incineration and recoveries within the scope of the relevant regulation are expressed.

Of the Global Goals, 12.4: Environmentally effective management of chemicals and all waste throughout their life cycle in accordance with international framework; In order to minimize the negative effects of these chemicals and wastes on human health and the environment, we take into account the significant reduction of their mixing into air, water and soil.

A standard was prepared by the Quality Environment Board (KÇK) in 2019 for wet gypsum classified as waste in Aksa Acrylic. We have been audited within the scope of the standard accepted by the National Technical Approval (UTO) and certified by the approval of the Ministry of Environment and Urbanization. Product certification has been realized for its use in both the cement industry and the gypsum industry.


We designed reusable waste buckets for solid distillation waste generated as process waste at the Solvent Recovery Unit. We started to transport the solid distillation waste transported from the unit to the temporary waste storage area with barrels more safely with reusable waste buckets and achieved cost savings.

In addition, 45% of the paper and cardboard we use in packaging, 19% of the nylon material and 83% of the plastics were recycled.

Water

As a result of impacts such as the reduction in water resources and pollution due to the growing world population, water scarcity is shown among the biggest environmental risks. Acrylic fiber production requires extensive use of water. We comply with legal regulations and focus on efficiency studies for the responsible use of water, which directly affects our production processes and is a risk factor in our operating geography.

Thanks to the Reverse Osmosis system implemented in 2015, we use water efficiently and increase the quality of discharged water in the common treatment plant. This year, we recycled 23% of water used. With a responsible production perspective, we recovered 99.7% of the solvent we use in our production process with advanced distillation techniques, and contributed to the protection of clean water resources by recovering approximately 1 million tons of water in 2019.



50% Surface water Other

We carried out infrastructure works in order to prevent any leakage from underground waste water lines to the ground and to intervene more easily.

*Other, refers to dam waters.

With the new deionized and ultrapure water production facility we established with an investment of USD 5 million, we reduced the amount of chemicals consumed to produce the water used in the process by 50%.

From the Global Goals, 14.1: We contribute to the prevention and significant reduction of all forms of marine pollution, including water pollution, especially caused by terrestrial activities.

Conservation of Biodiversity

Biodiversity is an essential element for the continuity of systems around the world. We follow the negative impact of our activities on biodiversity under the guidance of the Convention on Biological Diversity (CBD) principles. Since 2016, we have been conducting studies that reveal the ecological characteristics of our production facilities and their immediate surroundings. In this context, we examine species that are rare and needed to be protected and natural life with evaluations on vegetation, animal life and aquatic life. By determining the species that need to be protected in 2019, we evaluated the measures required to prevent the extinction of these species and to reduce the negative effects that may occur on natural life due to production.

In 2016, we created an Ecosystem Assessment Report for our Acrylic Fiber and Energy production facilities in cooperation with Hacettepe University and Ankara University. This initative examines our impact on the facility area and the ecosystem in its immediate surroundings.

With a project that we started in 2019, field and observation studies are carried out in a wide area including Acrylic Fiber and Energy Production Facilities and other facilities within the Organized Industrial Zone. In cooperation with Ankara University, we put together the determination of the vegetation and animal life of the project area, its effects on endemic, rare and endangered plant species and the precautions to be taken in the Flora and Fauna Assessment Report.

With ecological evaluations, we established that there are no species that are endemic (region specific) or non-endemic but rarely spread or are included in the protection list of the Convention on the Trade of Endangered Species (CITES) and the Convention on the Conservation of European Wildlife and Habitat (Bern) and crop plants are not affected by emissions and wastes originating from the facility. We also found that there is no significant difference in biodiversity between the stations around the facility area and the relatively naturally preserved control stations.

We have taken measures regarding the possible impact on terrestrial animal life within the facility area. We focused on reducing the potential impact by going beyond regulations, even though background emission and noise values are below legislation. For example, we have adopted the principle of preventing the damage of breeding animals and their offspring in the facility area and its close vicinity, reducing the noise and dust caused by vehicle traffic, and bringing the animals with limited mobility (such as tortoise and hedgehog) to a safe place if they are encountered in the facility.

For the marine ecosystem, we try to prevent the spread of hydrocarbon compounds (petroleum derivatives such as gasoline, oil, diesel oil) that will mix with the marine environment in possible accident situations by wind and wave movements on the sea surface. In this context, we have started to keep floating barriers and equipment to mechanically collect oil derivatives from the barrier where they are confined in emergency warehouses. In 2020, we aim to carry out conservation studies by measuring the impact of our production activities on biodiversity more broadly.

Human Resource Management

The announcement of the new manifesto as Stakeholder Capitalism at the 50th Anniversary meeting of the World Economic Forum in Davos offers companies new opportunities for managing human capital. Companies that adopt a management approach that includes all stakeholders gain competitive advantage by attracting the new generation workforce united around common values.(1) On the other hand, global developments such as business equity, flexible working conditions, agility and human resource analytics play a decisive role in human capital management. It is critical to invest in development and education practices to raise leaders who can manage a well-equipped workforce under the influence of an important global trend such as digitalization and technology.

At Aksa Acrylic, we aim to create long-term common value for all our stakeholders, especially our employees. By investing in the development of our human capital, we both create value for our own business and bring qualified workforce to the sector. We evaluate risks and opportunities depending on global developments and adopt a holistic management approach. In this context, we focus on ensuring gender equality, and providing simplicity and efficiency at work by using digitalization. In order to attract and retain talent, we create a flexible, modern working environment in which all employees feel equal and valuable.

Employee Profile

We are aware of the role of our human capital in the sectoral leadership we have achieved with our success in corporate governance and strong economic performance. A fair, equitable, inclusive work environment that is open to talent development is one of the key factors behind our success. We treat all our employees equally, regardless of age, disability, ethnic origin, gender, belief, sexual orientation, in all matters such as recruitment, remuneration, performance and career management.



We take into account 8.3 of the Global Goals that aim to support decent employmentoriented policies while determining the policy. Of the Global Goals, we direct our work in the light of 5.5, which aims to ensure women's full and effective participation in the decisionmaking processes of economic life, as well as providing equal opportunities for leadership, and 5.5.2, which aims to increase the ratio of women in managerial positions.

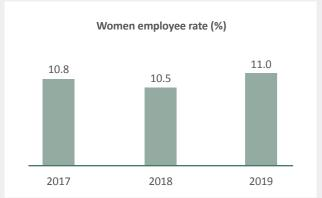
As of 2019, we employ 1,203 people within Aksa Akrilik. **17% of our employees are experts and above levels, and 83% are operational level employees.**

¹ What is Stakeholder Capitalism?, WEF, 2020



We created the Women's Employment and Women's Board Membership Policy to ensure gender equality, augment the employment of women and strengthen women's position in decision-making mechanisms. With this policy, we ensure gender equality in recruitment, training and career planning processes. In all processes involving our human capital, we are based on merit and employment, and provide equal conditions for equal work.

In 2019, we managed to raise the rate of female employees among experts and above level employees to 30%, while the rate of female employees in management positions was 17%. 33% of the members of the Board of Directors are women.



Since 2018, we have the Equality of Opportunity Model (FEM) certificate developed under the leadership of KAGIDER in order to ensure gender equality and raise women's employment.

Digitalization and agility in business processes

We invest in digitalization to raise efficiency in our business by saving time and managing processes effectively. In order to raise the efficiency and speed of decision-making processes, we are expanding the use of business intelligence throughout the company. With the Tableau application, we quickly analyse the data in complex, large and different sources, transform them into meaningful visual reports, and develop a common language by enabling different departments to speak based on the same reports. While this new application is put into use in all our directorates, our efforts continue without slowing down to increase the number of our reports. We have developed 3 projects to be used in accounting and purchasing processes within the scope of robotic process automation (RPA). We aim to increase this number to 5 with the 2 projects we plan to realize in 2020. Thanks to the software developed for recurring employee applications regardless of human input, we achieve efficiency during business hours. For the year 2020, we identified 20 different applications suitable for robotization and started their software operations. Energy purchase / sales transactions that were made manually at the Energy Directorate were automated using the EPIAŞ API (Application Programming Interface) application, and labor gains and purchasing / sales transactions at the best price started to be made through this application.

In order to create the digitalization strategy of the company and to carry out digital transformation and industry 4.0 activities, we established the Digital Transformation Management under the Corporate Development Directorate. We are transferring all existing business processes to the digital environment with additional improvements made on Oracle. We ensure efficiency in business by transforming the habit of online meetings into a culture.

Employee Rights, Satisfaction and Commitment

Employee demographics, changing with the growing involvement of Y and Z generations in business life, requires companies to benefit from digitalization and technology in ensuring employee happiness. Companies that create a flexible and modern working environment and combine new talents around a goal-oriented approach provide competitive advantage.

We carry out the Trust Index study, which we started with Great Place to Work Institute in 2015 to measure employee engagement and satisfaction, every three years. The positive response rate to the Confidence Index, which is the average of 58 questions in the survey we conducted in 2018, was measured as 55%. The positive response rate given to the last question. "I can generally say that this is a very good workplace." was 69%. In addition, we expanded employee participation and ensure their involvement in decision-making mechanisms through focus group studies, employee representation delegation and communication and feedback channels such as Aksa News. In 2019, we continued our activities within the scope of the Culture and Internal Communication Project, which we initiated in 2017 to raise employee engagement. With the awareness that culture is one of the pertinent factors in the successful implementation of strategic goals, we focused on the elements that will accelerate us in achieving our strategies, as well as on our strong values that we want to protect in our works. In 2019, we launched "Together Proudly Aksa", our employer brand that represents our values at our "Hello to Summer", "Farewell to Summer" and New Year parties. We announced the employee of Aksa Discourse, in which we emphasized our cultural elements, to our employees. We conveyed our values that we want to emphasize to our employees through an enjoyable event by organizing the theater play, "Together Proudly Aksa". In order to strengthen our internal communication, we started a mobile application work and detailed the scope of the application we aim to implement in 2020 and evaluated the company alternatives.

In order to make internal communication more transparent, we published the Employee Handbook in 2019, after the Executive Handbook we prepared for managers in 2018. We aim to ensure that applications throughout the company reach all employees and make answers to problems more accessible. We carry out rewarding practices to support the success of our employees and to spread success within the organization. In the Yıldız Akkök Award Process, which took place for the fourth time in 2019, our employees who took part in the project team consisting of Aksa, Sepaş and Akyaşam with the Energy Trade Cooperation project received an award in the Collaboration Development category.

Within the scope of our exemplary employee of Aksa application, which we revised by reflecting our cultural elements and organizational changes, 14 operational level employees were rewarded and their achievements were appreciated. Our 27 employees were recognized with instant rewards for their distinctive performance and achievements.

All employees of Aksa Akrilik transmit their notifications on the Ethics line with confidentiality. With the support of an independent company, notifications received by third parties are delivered to the Ethics line by phone and e-mail. In addition to the Ethics Line, employees can send their notifications to the Ethics Representative. The notifications sent to the Ethics Line and the Representative are reviewed by the Ethics Committee, which consists of three fixed representatives and the Ethics Committee after the case study. The notification owner is informed and the necessary actions are forwarded to the relevant persons. The evaluations regarding the notifications are forwarded to the General Manager by the ethics representative. In 2019, 5 responses and complaints by way of feedback were received from employees about managerial errors and lack of communication, while 7 violations of ethics were reported. A total of 7 of them have been resolved.

Talent Management

For the continuity of sectoral success, the acquired talents should be strategically managed in the light of global developments. For employees to work in a happy and peaceful environment, it is important to support egalitarianism, inclusion and innovation, and to develop competencies through training and development programs. While developing competencies with various training plans enables companies to differentiate in their sectors and become the preferred brand, it has an important place in terms of supporting employee career journeys and bringing qualified employees to the sector.

At Aksa, we are working to unveil the potential of our employees and to continuously improve their competencies. Being aware of the value that every talent will add to Aksa, we create modern working conditions for the acquisition and retention of qualified human capital to our company. Within the scope of talent management, we determine the competencies and development areas of our employees using up-to-date human resources methods and conduct studies that will guide their career development.

As a result of the strategic workforce planning meetings held every year, backup plans for managers and above, and operational level critical personnel backup plans are reviewed. We evaluate the risk and impact of losing employees included in the backup plan, as well as their strengths and openness to improvement for the relevant role. We conduct the development planning process every year for experts and above level employees.

> By joining the UNGC Young SDG Innovators program, which was held for the first time in 2019, we take the Sustainable Development Goals as a guide for innovative thinking and create opportunities for the development of our employees.

Employee Development

While development, training and leadership programs are vital for employees in achieving their career goals, they enable companies to reach their strategic goals and gain competitive advantage. We design training and development programs and raise new leaders with the aim of creating value for both our employees and Aksa Acrylic in the long run. In our participatory training model, Aksa Training Board (AKEK), which consists of all unit representatives and members of the Representation Committee, provides advice and support to the Human Resources department on training and employee development.

In 2019, we started improvement studies in order to build employee trainings in a more systematic structure and to adopt a holistic management. We continued our efforts to make all training programs systematic and innovative in line with our goals and strategy from the perspective of the Corporate Education Academy.

In 2019, we provided approximately 33 hours of training per employee on subjects such as compulsory trainings, professional development, personal development, foreign language needs and orientation programs. Our employees also completed a total of 148 hours of ethics training. Within the scope of the Professional Competence Certification process we started in 2016, the certification processes of the qualifications of Dyeing Operator, Front Thread Operator, Yarn Finishing Operator and Bridge Crane Operator, published in 2019, were completed for approximately 450 employees.



In 2019, 10 first-level managers participated in Multi-Dimensional Leadership Training, 2 mid-level managers participated in the Sabanci Manager Development Program, 18 first and mid-level managers participated in the Intergenerational Communication Training, and 2 first-level managers started the Turquality Manager Development Program.

Within the scope of leadership development, we evaluate our employees with the Leadership Potential Inventory (LPI), which measures leadership potential and performance. As a result of this assessment, we determine the place of employees in the performance-potential matrix and include them in promotion processes. We continue to implement the Mentor-Mentee, Coaching and Rotation programs. These programs that raise the level of employee motivation and loyalty also enable our employees to be trained as leaders. In 2019, a one-year mentor-mentee program between our mentors, consisting of our General Manager, Assistant General Managers, Directors and Managers, and 11 mentees from manager and expert levels was completed. We have prepared plans in line with the development needs of our expert and higher-level employees as well as the backup employees determined for critical roles at the operational level.

At Aksa Acrylic, we prioritize raising our own leaders. In 2019, 24 of our current employees were promoted to management or appointed to a higher-level manager. 10 employees working as specialist and above levels moved to a different department with rotation / job change. As part of the operational level promotion process, 36 employees were included in the Assessment Center application specific to the position, and 10 of our evaluated employees were promoted to a higher role. In this process, we take as basis the competencies determined according to the job description of the position, and we use measurement tools such as OHS Comprehensive Selection Exam (IKSS), Personality Inventory, Case Study, Competency Based Interview and Transition Criteria Score.

In order to measure the benefits of employee development programs, we receive the feedback from the participants about the training organization, content and trainers through the post-training Training Evaluation Form. We carry out exams before and after the training in the trainings provided in accordance with the legislation. In addition, we measure the numerical benefit of the programs by monitoring indicators such as internal promotion, rotation and employee turnover.

We provided 22 students with 3-month long-term internship opportunities within the scope of the Express Career Program, which we started with our approach that cares about development of our employees as well as for the workforce of the future and in 2019, we implemented this program for the 6th time. In addition to the projects they worked on throughout the program, they also had the opportunity to participate in personal development trainings and personality inventory feedback interviews. Participants who completed their internships shared their presentations on the work they were involved in, their general evaluations about the company, improvement suggestions and career goals, at an event attended by the senior management. In 2020, we aim to expand the Express Career Program, which is carried out in order to offer undergraduate, graduate students and new graduates the opportunity to experience business life, support their development and enable them to make a more conscious start to their career, to include the winter period and turn it into a part-time study program.

Performance Management

Raising the performance of employees, recognizing and rewarding achievements is critical to becoming the preferred employer. While companies implementing a systematic performance management approach enables employees to reach their highest potential by raising the level of their performance, it plays a major role in ensuring the sustainability of corporate success.

We follow innovative practices in the management of employee performance, and we improve our performance management systems every year based on company goals. As part of the revisions we initiated in 2018 in order to get the highest efficiency from the performance management processes, we implemented major steps in 2019, such as removing the Target Assessment Committee, reducing the target numbers, removing the target weighting and simplifying the scales, specifying only the target value and the possibility of revising the target throughout the year. In addition to these, we added the discretion of the manager to the evaluation process and we decided not to run our Development Planning process as a separate process.

We implement the Performance Management System every year to cover all our employees with indefinite term contracts. At the beginning of the year, with an understanding focused on business results, we set employee goals that are lean, in line with company goals and strategies, and simplified based on efficiency. At the end of the year, employees are evaluated by their managers, taking into account their success on the basis of targets and their overall performance during the year. Performance evaluation results are used as inputs in performance bonus rewarding, wage management and career management processes.

We follow a fair and competitive remuneration policy, on the basis of a human resources strategy. We use internationally valid wage management systems methodologies for a job group and level for each position. Wage policies are reviewed during the general wage assessment period in January every year and the wages of all employees are updated taking into account the determined policy, inflation rate, industry data and the company's budget. Wage changes due to new hires, appointments and promotions during the year are evaluated in April and October.

Occupational Health and Safety (OHS)

Since we are a company operating in the hazardous class in terms of Occupational Health and Safety, we develop an OHS management approach focused on zero accidents throughout the entire value chain, paying the utmost importance to the health and safety of our workforce. We analyze and evaluate all working environments, especially production processes, within the scope of OHS, which is among our priority issues. We quickly make improvements where deemed necessary, and make sure that preventive measures, dangerous situations and emergency plans are in place. In this way, we continuously improve our OHS performance. In the management of all processes, we act in accordance with local regulations and implement international management systems.



Thanks to Aksa's OHS Policy, we protect employee rights and work towards the goal of ensuring a safe work environment for all, especially out-of-scope employees (8.8), and reducing fatal and non-fatal occupational accidents (8.8.1).

OHS activities are carried out by the OHS Management and Workplace Health Unit Management under the HSE Directorate. On the Board where all employees are represented, the HSE Manager is two reporting levels away from the CEO. Our factory has been OHSAS 18001 certified since 2007, and we have been working towards obtaining the ISO45001 ISG Management System certification in 2020.

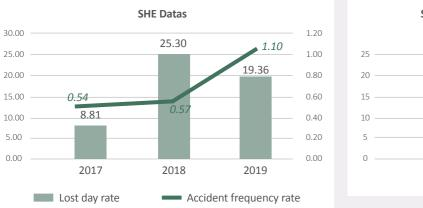
The OHS Board convened 12 times, once a month, in 2019. Participants on the Board, representing all our employees evaluate different Items on the agenda such as machine safety, accident data, risk assessment actions, safety culture and OHS training.

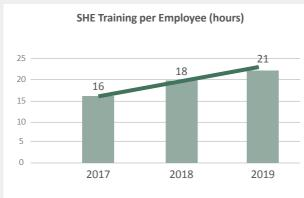
With our Golden Rules declared in 2019, we will continue our work with a safer working environment and methods.

We ensure the participation of our managers and operational level employees in the OHS processes with our Accident Prevention Culture studies. In 2020, we started to plan our training and activities that will contribute to the cultural development of our managers and supervisors within the scope of the KÖK project.

In 2019, the accident frequency rate was 1.10, while it was 6.10 for subcontracted employees. In 2019, there was no accident that resulted in death in our covered or out-of-scope employees.

Annual total OHS training rose to some 25,000 hours, an increase of 10% compared to the previous year. OHS training hours per employee increased by 16% to 21 hours.





Supply Chain

The global supply chain network, which includes a wide stakeholder ecosystem, carries risks such as human rights violations, child labor, and negative environmental impact. In order to prevent these risks, it is necessary to develop a supply chain management approach that integrates social and environmental issues. At Aksa Acrylic, we offer high quality products with low environmental impact, that meet the expectations of customers with a comprehensive supply chain management where all stakeholders are observed. Supply chain management is owned at the highest level and the Supply Chain Director, who is responsible for supply chain working standards, reports directly to the General Manager.

Being the largest manufacturer of acrylic fibers in the world while being Turkey's only manufacturer, we contribute to the economic development of the geography in which we are active with our supply chain. We prioritize local suppliers in supplier selection to support local economic development. In this context, local suppliers constituted 88% of our 1211 suppliers in 2019.

We spread our influence with the innovative and responsible solutions we offer to both our suppliers and our customers. We spread our sustainability approach among our suppliers, we support the development of our suppliers and thus strengthen the ecosystem. We closely monitor the performance of suppliers through the bilateral communication, audit and performance evaluation we carry out in this process. We provide trainings that serve to raise awareness of suppliers and reflect our way of doing business. In 2019, 183 suppliers received 3,294 hours of training on OHS, the environment and first aid. The average training hours per supplier employee per year was 18 hours.

In the selection of new suppliers and in the evaluation processes of existing suppliers, we observe that they comply with the standards we have set on the environment, OHS and ethics. We expect suppliers to identify and develop their core competencies and evaluate their annual performance through the Supplier Performance Evaluation System so that they can achieve the Aksa Acrylic standards we have set.

37% of the 150 suppliers we evaluated in 2019 were classified as medium and high-risk suppliers. We conduct audits on critical suppliers throughout the year, including environmental and social issues. Three of our 79 critical suppliers had a social and environmental audit in 2019. We did not detect any non-conformities in supplier audits in 2019.

In audits, we conduct risk and action plan inquiries to understand how environmental impact and risks are evaluated by suppliers. Socially, we question whether the organization has written policies / procedures prohibiting discrimination on the basis of color, race, ethnicity, age, gender, sexual orientation, disability, religion, political affiliation, association / union membership, marital status, pregnancy or illness. In addition, we have been auditing for strikes, demonstrations or worker disputes, child labor, compliance with normal working hours / overtime hours limits set by local regulations or contracts in the last three years.

We take care to work with logistics business partners who take actions to reduce carbon emissions in the supply chain. Most of our logistic suppliers using vehicles that have least carbon emission values in their class and produced in EU norms. We pay attention to the original filters of the vehicles used by our suppliers, and we keep the vehicle maintenance time 10% shorter. We use electric forklifts in warehouses. We use the intermodal transportation model to move cargo from one place to another in the most efficient, punctual, cost-effective and environmentally friendly way, prioritizing supply chain security, and pay attention to the use of rail alternatives to reduce carbon emissions. In addition, we canceled the use of tractors in intra-factory shipments and switched to the use of electric tow trucks, thereby reducing CO₂ emissions by 25 km/day.

In 2019, we aimed to reduce year-end stock and coal costs through cycles throughout the supply chain and took actions in this direction. With the Demand Forecasting / MRP Process Project, which stands out among these actions, we aim to improve the demand forecasting process for 18 months and to use resources efficiently and minimize stocks by switching to material requirement planning.



We focus on diversification, innovation and improvement for economic productivity in line with 8.2 of the Global Goals by 2030.



Companies, The Shares of Which Are Owned Indirectly

Trade Name	Country	Operation
DowAksa İleri Kompozit Malzemeler San. Ltd. Şti.	Turkey	Chemical
DowAksa Switzerland Gmbh	Switzerland	Investment
DowAksa USA LLC	USA	Chemical
DowAksa Deutschland GmbH	Germany	Investment
Nanotechnology Centre of Composites	Russia	R&D/Chemical
c-m-p GmbH	Germany	Chemical
LLC NCC-EVOPRO	Russia	R&D/Chemical
LLC NCC-SIM-R	Russia	R&D/Chemical
LLC NCC-TVF	Russia	R&D/Chemical
LLC NCC-Alabuga	Russia	R&D/Chemical

	2019
Market Value	TL 2,535 million
BIST Trading Ratio	37.68%
Foreign Investor Shares ^(*)	47%

^(*) Foreign investor stake among shares traded on the BIST.

Activities of the Investor Relations

With a score of 9.72, our Company became the second company with the highest Corporate Governance Rating. The fundamental duty of Aksa Akrilik Investor Relations is to keep in line with legal regulations and transparency to stakeholders, and it adopts an accountable, fair and responsible management model. In order to attain this goal, Aksa uses and manages an investor relations tool for the purpose of providing comprehensive and fully accurate information to stakeholders with regard the course of Aksa shares.

The basic working principles of the Investor Relations can be listed as: availability, providing swift feedback to stakeholders, transparent, consistent and prompt information sharing, and maintaining an updated website. Strict attention is paid so that the unit is composed of competent individuals, who have good command of legal regulations, hold the licenses stipulated by the Capital Markets Board, know the company and sector dynamics intimately, and have the ability to transfer the same. Accordingly, the Investor Relations department knows well and analyzes the company, has an excellent command of company strategies, and thus aims to create differentiation by communicating these strategies through the most efficient methods.

Significant Developments in 2019

1. Corporate Governance Rating

The "Corporate Governance Rating Report" was issued for update work is done by Saha Kurumsal Yönetim ve Kredi Derecelendirme Hizmetleri A.Ş., which holds an operating license to issue ratings in Turkey, in accordance with the Capital Market Board's (CMB) Corporate Governance Principles.

This report, which rates the Company's alignment with Corporate Governance principles, was prepared based on the current methodology, benefiting from the results obtained from detailed reviews made by Saha at our Company.

The Company's Corporate Governance Rating was updated at 9.72 out of 10, and the ratings of the subheadings were identified as Shareholder 97.62, Public Disclosure 98.43, Stakeholders 98.51 and Board of Directors 95.51 out of 100. Our company was the second company with the highest Corporate Governance Rating with a score of 9.72.

2. Share Performance

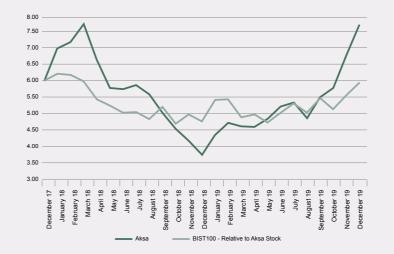
Our Company shares are listed in the following indexes of the Borsa Istanbul (BIST) stock market, and our share performance is shown below.

- BIST 100-30
- BIST Chemical, Oil, Plastic
- BIST Industrial
- BIST Dividend
- BIST Dividend 25
- BIST Corporate Governance
- ♦ BIST Sustainability

BIST All

BIST Star

BIST 100



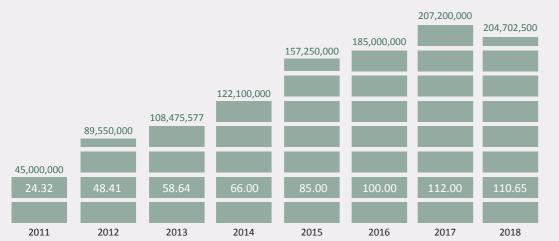
The Company's shares have been traded on the Istanbul Stock Exchange since 1986. The performance of the stocks on the stock exchange since 2015 is summarized in the table below.

Share	2015	2016	2017	2018	2019	2020 Feb.
Lowest Price (TL)	2.74	4.10	3.94	6.10	3.80	7.77
Highest Price (TL)	4.86	4.34	6.9	8.68	7.91	8.70
Closing Price (TL)	4.13	3.94	6.09	3.79	7.83	7.43
Market Value (thousand TL)	1,337,088	1,275,575	1,971,638	1,227,013	2,534,963	2,405,463

The prices valid for previous years on the table show corrected share prices.

3. Dividend

The dividend distribution for the period 2018 was approved during the Ordinary General Assembly on April 2, 2019, and it was paid in cash to the Company shareholders on April 9-11, 2019. Gross dividend amounts distributed within the past eight (8) years, and gross dividend amount distributed per share (kurus), are as follows:



4. General Assembly

The Ordinary General Assembly Meeting of the Company for the year 2018 was held on April 2, 2019 at the Yalova Factory. Shareholders representing 73.63% of the Company's shares attended the meeting.

5. Other Activities within the Year

It was aimed to answer questions from the Capital Markets Board completely and accurately, to provide documents and information swiftly, and to establish accurate and efficient communication with the Board.Activities of the Investor Relations were conducted within this scope. The necessary replies were given to investors' questions with the same information, and retaining the principle of equal treatment for all shareholders. Disclosures made to the public via the Public Disclosure Platform were to be shared on time and in an accurate, complete, comprehensible and interpretable manner, and it was ensured that all shareholders would be informed about any developments, equally and simultaneously.

Strategic thinking and effective communication are the main targets of our investor relations department. Aware of aksa company strategies, our knowledge and analysis aims to communicate by effective methodology and create a positive difference.

As a result of the transactions made by our Company based on the decision of the Board of Directors dated May 9, 2018, all of the repurchased shares were sold on the stock exchange on January 23, 2020, at a unit price of TL 13.87, for a total value of TL 50,973,000 and a profit of TL 12,947,000, excluding dividends.

As of the report date, our company has completed the bonus issue and its paid-up capital has reached TL 323,750,000.

Other activities performed by the Investor Relations department during the year are summarized as follows:

Thirteen (13) press releases and sixty-two (62) material disclosures on the Public Disclosure Platform

◆ Face-to-face or telephone interviews with hundred and nine (109) local and foreign investors/analysts

• One (1) time factory field trip for analysts Seminar on "Digital Age Profession - Financial Engineering" with Marmara University

Investor Relations Department Information:

Name Surname	Title	Phone	License Document	Document No	E-Mail
Erdinç KAZAK	Financial Affairs Director	0(226) 353 25 45 / 41400	Capital Markets Activities Level 3	205781	erdinc.kazak@aksa.com
			Corporate Governance Rating Expertise	700753	
Erdem TATBUL	Accounting and Reporting	0(226) 353 25 45 / 41500	Sermaye Piy. Faaliyetleri Düzey 3	208881	erdem.tatbul@aksa.com
	Manager		Kurumsal Yön. Der. Uzmanlığı	701742	
Furkan CEYLAN	Investor Relations and Reporting Manager	0(226) 353 25 45 / 41520	-	-	furkan.ceylan@aksa.com

Investor Relations Department Contact information:

Phone:	0 (226) 353 25 45
Fax:	0 (226) 353 33 07
E-mail:	ir@aksa.com
Address:	Merkez Mahallesi Ali Raif Dinçkök Caddesi No: 2 Taşköprü, Çiftlikköy/Yalova

Social Investments

The details of Aksa's "Charitable Donations and Social Welfare" expenditure in 2019, mainly in the areas of education, culture, arts and sports are as follows:

Charitable Donations and Social Welfare	Amount (TL)
Associations, foundations	
and municipalities	55,400
Other	23,300
Total	78,700

Corporate Social Responsibility (CSR)

We support social development in Yalova, where we have been producing for 50 years. In 2018 and 2019, we brought together Mr. Okay Temiz, who has been working in music in Sweden and Finland for many years and is a master in interpreting percussion instruments in a unique way, with children from Yalova. More than 100 children between the ages of 11 and 13 from Yalova Rahmi Tokay Secondary School and Cumhuriyet Secondary School took rhythm lessons for three months. Children who learned how to use musical instruments such as the darbuka, maracas, tambourine, rhythm stick, agogo bell and erbane gave a concert at the Raif Dinçkök Cultural Center (RDKM) on June 1.

• We have been supporting the blue cap campaign of the Turkish Spinal Cord Injury Association (TOFD) for the last two years. Approximately two container loads of caps have been collected to date. Employees accumulate the plastic caps they collect at the production facilities and at their homes and leave them at the collection points in the facilities. In this campaign run by the TOFD, all of the income generated by the recycling of the caps collected is delivered to the needy by purchasing battery powered and manual wheelchairs.

• Our company continued to host hundreds of students who want to receive information and various trainings about production processes from many different educational institutions in 2019. During the visits programmed according to the departments they studied and specific requests, the students had the opportunity to see the production processes closely. Within the scope of Open-Door Visits, non-governmental organizations, local people, customers, benchmarking teams, domestic and foreign visitors were also hosted, in addition to students.

• Children of Yalova celebrated April 23rd National Sovereignty and Children's Day with Aksa Acrylic's free cinema event, as in the last four years. With Aksa Acrylic, 1,000 children watched the movie "Mansion with Puppets: The Thieves" on April 23 at Özdilek Cinetime.

Strong Corporate Governance

Our understanding of Corporate Governance is shaped within the framework of fair, transparent, accountable and responsible management. Compliance with these principles and a strong Corporate Governance structure lie behind our long-standing success.

There are nine members in total, including three independent members, on the Board of Directors, which is the highest management body of the company. 33% of the Board of Directors consists of female members. The Board of Directors convenes at least three times a year, according to the calendar determined at the beginning of the year. The posts of Chairman of the Board of Directors and General Manager are carried out by different individuals.

The Corporate Governance Committee, Early Risk Detection Committee and Audit Committee serve under the Board of Directors. The responsibilities of the Nomination Committee and the Remuneration Committee are carried out by the Corporate Governance Committee.

In the study which is based on the Corporate Governance Principles of the Capital Markets Board involving 49 companies included in the Borsa İstanbul Corporate Governance Index, **our Company ranked second by raising its score from 9.70 to 9.72 this year.**

Corporate Governance Rating: 9.72

Main parts: App. 97.22

Sub-Categories	Rating Obtained	Rating Allocated
Shareholders	0.25	9.76
Public Disclosure and Transparency	0.25	9.84
Stakeholders	0.15	9.85
Board of Directors	0.35	9.55

Our Corporate Governance Rating Report can be accessed on the corporate website of Saha, www.saharating. com, Aksa Acrylic corporate website (www. aksa.com) and the Public Disclosure Platform (KAP, www.kap.gov.tr).





Acryterna; Performance, technology and the environment



Ethics

Ethical business conduct is at the heart of our Corporate Governance understanding. Akkök Group of Companies Business Ethics Principles guide us in this direction. The Business Ethics Principles establish the standards required for us to conduct our relations with employees, suppliers, customers, dealers, competitors and the public in a responsible and ethical manner. There is a Gift Acceptance and Giving Policy supporting the Business Ethics Principles.

You can access the Akkök Holding Business Ethics Principles and Gift Accepting and Giving Policy on the Corporate tab of the Akkök Holding website.

All employees and external stakeholders can report violations of legislation or ethics to the Akkök Ethics Line by phone (0 800 211 01 07 and 0212 213 97 18) or e-mail (akkoketik@kpmg.com.tr). The ethics line is operated by an independent organization. This independent organization shares the identity information of the notifier with the Akkök Ethics Committee only with the permission of the person.

Additionally, they can send feedback to the Corporate Governance Committee and the Ethics Committee using the Ethics Line. The Ethics Committee, consisting of Akkök Holding representatives and the ethics representative of the relevant group company, evaluates claims reported to the Ethics Line. In 2019, all five notifications received on the ethics line were resolved. There are no reports or identified cases of corruption regarding bribery, fraud and human rights.

The Ethics Committee consists of Akkök Holding Human Resources Director and Legal Director, Ak Havacılık General Manager and Aksa Ethics Representative. The primary duties of the Ethics Committee include embracing and implementing the Code of Business Ethics as a fundamental and indispensable corporate value, and being a reference center for principles. The Board acts on its own initiative or makes necessary evaluations and examinations on possible violation claims of the Code of Business Ethics and notifies the relevant authorities about the result.

This year, 296 employees received half-hour ethics training in order to adopt the Principles of Business Ethics. The training covers the Code of Business Ethics, the Ethics Line within the company, channels and structures such as the Ethics Representative and the Ethics Committee, examples of ethics violations and their management. Ethical training is provided as part of the orientation training for new employees to adopt Aksa Acrylic's way of doing business based on ethical principles. All employees can access the Code of Business Ethics on the electronic learning platform.

CV of the Board of Directors

Raif Ali Dinçkök Chairman of the Board of Directors

Born in Istanbul in 1971, Raif Ali Dinçkök graduated from Boston University (USA), Department of Business Administration in 1993, and subsequently started working at Akkök Holding. Mr. Raif Ali Dinçkök continued his career in the Purchasing Department of Ak-Al Tekstil San. A.Ş. between 1994 and 2000, and later served as Coordinator of Akenerji Elektrik Üretim A.Ş. from 2000 to 2003. Prior to his current position as the Chairman of the Board of Directors at Akkök Holding A.Ş., he served as a Member of the Board of Directors and Vice Chairman of the Executive Committee at Akkök Holding A.Ş. Since January 1, 2019, Mr. Raif Ali Dinçkök has served as the Chairman of the Board of Aksa Akrilik, Ak-Kim, Akiş REIT and Akmerkez REIT, as well as a Member of the Board of Directors in other companies within Akkök Holding.

Mehmet Ali Berkman Deputy Chairman of the Board of Directors

Born in Malatya in 1943, Mehmet Ali Berkman graduated from Middle East Technical University, Faculty of Administrative Sciences, Department of Industrial Management. After wards, he obtained an MBA in Operations Research from Syracuse University (USA). Mr Berkman joined Koç Group in 1972, and assumed the role of General Manager in MAKO, Uniroyal, DÖKTAŞ and Arçelik respectively. Subsequently he worked as Head of Strategic Planning, Human Resources and Industrial Relations, and left the Group on December 31, 2003 due to the Group's retirement policy. In September 2005, he assumed the position of Member of the Board of Directors and Chairman of the Executive Board of Akkök Holding A.Ş. He also served as Member and Chairman of the Boards of Directors of other Group companies. On January 1, 2013, Mr Berkman stepped down from his position as Chairman of the Executive Board, and he continues to serve as a Board Member in Akkök Holding and Akkim, Board Chairman in Aksa, Akenerji, Akiş, Aktek and Akcez, and Vice Chairman of DowAksa, in addition to his Akkök Holding Executive Board Consultant duty. A member of the Turkish Industrialists' and Businessmen's Association and the Kalder and Turkish Education Volunteers Association, Berkman also continues to be a Member of the Istanbul Erkek High School Foundation Board of Trustees, the Turkish Education Foundation, the DEIK (Foreign Economic Relations Board of Turkey) and the Turkey Czechia Business Council.

Nilüfer Dinçkök Çiftçi *Member of the Board of Directors*

Born in Istanbul in 1956, Nilüfer Dinçkök Çiftçi graduated from Lycée Français Sainte Pulchérie in Istanbul in 1970. She continued her education in Switzerland, where she later graduated from St. Georges School in 1976. Assistant Chairman of the Board of Directors of Akkök Holding A.Ş., Nilüfer Dinçkök Çiftçi is acting on the Board of Directors of Akkök Group Companies.

Alize Dinçkök Member of the Board of Directors

Born in 1983 in Istanbul, Ms. Alize Dinçkök graduated in 2004 from the Business Administration Department of the Suffolk University Sawyer School of Management. In 2015, she joined the Harvard Business School General Management Program and completed it successfully. In 2018, she completed the MIT Sloan School of Management Innovative Thinking program. She started her career in 2005 as a Strategic Planning Specialist at Ak-Al Tekstil Sanayi A.Ş. Ms. Alize Dinçkök was transferred to the Akiş REIT upon its establishment in 2005 and assumed the duties of Project Coordinator, Sales and Marketing Manager and Assistant General Manager of Sales and Marketing, respectively. Ms. Alize Dinçkök, who is a member of the Board of Directors and the Executive Board of Akkök Holding A.Ş., also serves on the Board of Directors of various Akkök Holding Companies, as well as Chairman of the Board of Directors of Akmerkez Lokantacılık and Ak-Pa Tekstil. Ms. Alize Dinçkök also manages the Akkök Group Marketing Platform, founded in 2015.

Ahmet Cemal Dördüncü *Member of the Board of Directors*

Born in Istanbul in 1953, Ahmet C. Dördüncü, graduated from Çukurova University, Department of Business Administration. Later, he pursued his postgraduate studies at Mannheim and Hannover Universities. Mr Dördüncü began his professional career at Claas OHG Company in Germany, and after returning to Turkey, he worked at Mercedes Benz A.Ş. between 1984 and 1987. He joined Sabancı Group in 1987, and assumed several positions at Kordsa A.Ş. until 1998. Mr Dördüncü served as General Manager/President at DUSA South America, and later at DUSA North America in 1998. After working as Group President of Strategic Planning and Business Development at Sabancı Holding A.Ş. in 2004, he assumed the position of Chairman of the Executive Board of Sabancı Holding from 2005 to 2010. Mr. Ahmet C. Dördüncü has served as Chairman of the Executive Board of Akkök Holding since January 2013. He also serves as the Chairman of the Board of Directors of Akenerji, Akcez, Akiş REIT, Ak-kim and Gizem Frit, as well as on the Board of Directors at International Paper Co. He speaks English, German and Portuguese.

İzer Lodrik *Member of the Board of Directors*

Born in Istanbul in 1971, İzer Lodrik graduated from Northeastern University (USA), Department of Economics. Subsequently, he started working at Emboy Yuntaş Tekstil Sanayi ve Ticaret A.Ş. Mr Lodrik currently serves as Chairman of the Board of Directors of Emniyet Ticaret ve Sanayi A.Ş., Emboy Yuntaş Tekstil Sanayi ve Ticaret A.Ş. Additionally, he is a Member of the Board of Directors of Akkök Holding Companies.

Dr. Mehmet Abdullah Merih Ergin Independent Member of the Board of Directors - M

Independent Member of the Board of Directors - Member of the Early Detection of Risk Committee - Member of the Corporate Governance Committee (Passed away on February 8, 2020)

Born in 1938 in Istanbul, Dr Ergin received his BSc in Textile Process Engineering from the Department of Textile at the University of Leeds (United Kingdom), and received a PhD from the same university. He undertook various duties for the Sabanci Group. By the end of 2008, Ergin had worked as General Manager and Chairman of the Board of Directors at Ak-AI Tekstil Sanayii Anomin Şirketi, one of Akkök Group's companies. He later served as a member of the Board of Overseers at FMV Işık University, and Chairman of the Board of Directors at Kabataş High School. Not included in the Executive Board, Ergin holds an independent membership according to the CMB Corporate Governance Principles. The services he has provided over the last decade are briefly explained above. Regarding his services for the past five years, he has had no relationship with Aksa Akrilik Kimya Sanayii A.Ş. and its related parties. Mr. Ergin has experience in auditing / accounting and finance.

Atty. Başar Ay

Independent Member of the Board of Directors - Member of the Corporate Governance Committee - Member of the Audit Committee

He was born in 1965 in Amasya. After his graduation from the Law School of Ankara University, he did his internship and started work as a lawyer registered with the Istanbul Bar Association. He began work at the Turkish Textile Employers' Association in 1991 as Legal Counsel. Mr. Av was appointed Deputy General Secretary in 2005, and General Secretary in 2007 in the same organization, a position he still holds today. He is completing his Master's in International Banking and Finance at the Finance Institute of Istanbul Commerce University. He is also registered with mediators and the UYAP conciliator register at The Department of Mediation of the Ministry of Justice. Mr. Ay also serves as a member of the Minimum Wage Fixing Commission, representing the Turkish Textile Industry Employer's Union (TISK), member of the General Assembly at the Istanbul Arbitration Center (ISTAC), commissioner of the R & D Center of the General Directorate of Science and Technology at the Ministry of Science, Industry and Trade, an independent board member of Aksa Acryilic, member of the Board of the Social Security Institution (SGK), delegate and representative of employers at Is-Kur. He is also a member of the Istanbul Provincial Employment and Vocational Training Committee, a Board member of the TİSK Microsurgery and Reconstruction Foundation established for the purpose of reducing and treating work accidents. He also carries out the duties of observer membership at the International Textile Manufacturers Federation (ITMF) and at the International Labor Organization (ILO), as a member of the Turkish Employer Delegation. Mr. Ay has experience in auditing / accounting and finance. His roles over the past 5 years are explained above and he does not have any connection to Aksa Akrilik Kimya Sanayii A.Ş. or its related parties.

İlknur Gür Uralcan

Independent Member of the Board of Directors - Member of the Early Detection of Risk Committee - Member of the Audit Committee

Born in Ankara, İlknur Gür Uralcan graduated from the Chemistry Department at Boğaziçi University. She began her career in 1993 at Degere International Trading as Chemical Materials Sales Representative, and transferred to Kordsa's Sabancı Talent Pool Program as a Sales Representative in 1996. In 1998, Uralcan became Customer Executive in the Istanbul office of GE Plastics and then served as Country Leadership Regional Manager for Central Europe, Turkey and Israel, and General Manager of Developing Countries and General Manager of European Countries at GE Plastics / Sabic Innovative Plastics. Between 2013 and 2019, Ms. Uralcan served as the President of Wilsonart LLC for the Eastern Europe, Middle East and Africa region. At present, she provides angel investment and consultancy services at her own company in Germany. Uralcan is not included on the executive board but is an independent member according to the Capital Markets Board Corporate Governance Principles. In the last five years, except for being an Independent Board Member of Aksa Akrilik Kimya Sanayii A.Ş., she has no other relation with Aksa Akrilik Kimya Sanayii A.Ş. nor with the related parties.

Declaration of Independent Membership of the Board of Directors

To the Aksa Akrilik Kimya Sanayii A.Ş. Board of Directors, Corporate Governance Committee,

Pursuant to the Communiqué Regarding the Determination and Implementation of Corporate Governance Principles (Serial: II, No: 17.1) issued by the Capital Market Board, Articles of Association, and the criteria set forth in related legislation, as a candidate for independent membership of the Board of Directors of Aksa Akrilik Kimya Sanayii Anonim Şirketi, I hereby declare that:

a) There is no employment relationship between myself, my spouse, relatives by blood or by marriage up to the second degree and Aksa Akrilik Kimya Sanayii A.Ş., any partnerships of which the Company holds or significantly affects management control, or shareholders who hold or significantly affect the management of the Company, or any legal entities of which these shareholders hold the management control, at a managerial position to undertake major duties and responsibilities in the last five years, and that I do not have, together or alone, more than 5% of the Company's capital or voting rights or privileged shares, and I do not have a business relationship of significant nature,

b) I have not served as a partner (5% and above), at a managerial position to undertake major duties and responsibilities and/or as a board member in any companies, particularly those conducting the auditing (including tax audit, legal audit and internal audit), grading and counseling of the Company, to which the company has sold or purchased a significant amount of products or services in the framework of the agreements, during the periods of selling or purchasing products or services, in the last five years,

c) I have the requisite professional training, knowledge and experience in order to fulfill the tasks that I will assume in the Company as an independent member of the Board of Directors,

d) I will not work in public institutions and organizations, other than academic positions at universities, provided that it is appropriate to their relevant legislations, on a full-time basis, after being elected as a member,

e) I am considered as a resident in Turkey according to the Income Tax Act (I.T.A.) dated December 31, 1960 and numbered 193,

f) I possess the requisite strong ethical standards, professional reputation and experience to contribute positively to the Company's activities, to maintain my objectivity in conflicts of interest between the company and the shareholders, and to decide freely in consideration of stakeholders' rights,

g) I will spare enough time for the Company's affairs in order to follow-up the functioning of the Company's activities, and to fully meet the requirements of the duties that I will assume,

h) I haven't served as a member of the Company's Board of Directors for more than six years during the last ten years,

i) I haven't served as an independent member of the Board of Directors in more than three companies whose management is controlled by the same person, Company or shareholders holding the management control of the Company, and in more than a total of five companies traded on the exchange,

I will therefore act as an independent member of the Board of Directors of Aksa Akrilik Kimya Sanayii Anonim Şirketi. Pursuant to the related legislation, I also declare that should a situation arise that removes my independence, I would communicate this to the Board of Directors in order for it to be announced to the public, and that I would resign on principle.

Sincerely,

Name and Surname Date Signature

: BASAR AY

04.03.2019

Declaration of Independent Membership of the Board of Directors

To the Aksa Akrilik Kimya Sanayii A.Ş. Board of Directors, Corporate Governance Committee,

Pursuant to the Communiqué Regarding the Determination and Implementation of Corporate Governance Principles (Serial: II, No: 17.1) issued by the Capital Market Board, Articles of Association, and the criteria set forth in related legislation, as a candidate for independent membership of the Board of Directors of Aksa Akrilik Kimya Sanayii Anonim Şirketi, I hereby declare that:

a) There is no employment relationship between myself, my spouse, relatives by blood or by marriage up to the second degree and Aksa Akrilik Kimya Sanayii A.Ş., any partnerships of which the Company holds or significantly affects management control, or shareholders who hold or significantly affect the management of the Company, or any legal entities of which these shareholders hold the management control, at a managerial position to undertake major duties and responsibilities in the last five years, and that I do not have, together or alone, more than 5% of the Company's capital or voting rights or privileged shares, and I do not have a business relationship of significant nature,

b) I have not served as a partner (5% and above), at a managerial position to undertake major duties and responsibilities and/or as a board member in any companies, particularly those conducting the auditing (including tax audit, legal audit and internal audit), grading and counseling of the Company, to which the company has sold or purchased a significant amount of products or services in the framework of the agreements, during the periods of selling or purchasing products or services, in the last five years,

c) I have the requisite professional training, knowledge and experience in order to fulfill the tasks that I will assume in the Company as an independent member of the Board of Directors,

d) I will not work in public institutions and organizations, other than academic positions at universities, provided that it is appropriate to their relevant legislations, on a full-time basis, after being elected as a member,

e) I am considered as a resident in Turkey according to the Income Tax Act (I.T.A.) dated December 31, 1960 and numbered 193,

f) I possess the requisite strong ethical standards, professional reputation and experience to contribute positively to the Company's activities, to maintain my objectivity in conflicts of interest between the company and the shareholders, and to decide freely in consideration of stakeholders' rights,

g) I will spare enough time for the Company's affairs in order to follow-up the functioning of the Company's activities, and to fully meet the requirements of the duties that I will assume,

h) I haven't served as a member of the Company's Board of Directors for more than six years during the last ten years,

i) I haven't served as an independent member of the Board of Directors in more than three companies whose management is controlled by the same person, Company or shareholders holding the management control of the Company, and in more than a total of five companies traded on the exchange,

I will therefore act as an independent member of the Board of Directors of Aksa Akrilik Kimya Sanayii Anonim Şirketi. Pursuant to the related legislation, I also declare that should a situation arise that removes my independence, I would communicate this to the Board of Directors in order for it to be announced to the public, and that I would resign on principle.

Sincerely,

Name and Surname Date Signature : MEHMET ABDULLAH MERİH ERGİN : 04.03.2019

Declaration of Independent Membership of the Board of Directors

To the Aksa Akrilik Kimya Sanayii A.Ş. Board of Directors, Corporate Governance Committee,

Pursuant to the Communiqué Regarding the Determination and Implementation of Corporate Governance Principles (Serial: II, No: 17.1) issued by the Capital Market Board, Articles of Association, and the criteria set forth in related legislation, as a candidate for independent membership of the Board of Directors of Aksa Akrilik Kimya Sanayii Anonim Şirketi, I hereby declare that:

a) There is no employment relationship between myself, my spouse, relatives by blood or by marriage up to the second degree and Aksa Akrilik Kimya Sanayii A.Ş., any partnerships of which the Company holds or significantly affects management control, or shareholders who hold or significantly affect the management of the Company, or any legal entities of which these shareholders hold the management control, at a managerial position to undertake major duties and responsibilities in the last five years, and that I do not have, together or alone, more than 5% of the Company's capital or voting rights or privileged shares, and I do not have a business relationship of significant nature,

b) I have not served as a partner (5% and above), at a managerial position to undertake major duties and responsibilities and/or as a board member in any companies, particularly those conducting the auditing (including tax audit, legal audit and internal audit), grading and counseling of the Company, to which the company has sold or purchased a significant amount of products or services in the framework of the agreements, during the periods of selling or purchasing products or services, in the last five years,

c) I have the requisite professional training, knowledge and experience in order to fulfill the tasks that I will assume in the Company as an independent member of the Board of Directors,

d) I will not work in public institutions and organizations, other than academic positions at universities, provided that it is appropriate to their relevant legislations, on a full-time basis, after being elected as a member,

e) I am considered as a resident in Turkey according to the Income Tax Act (I.T.A.) dated December 31, 1960 and numbered 193,

f) I possess the requisite strong ethical standards, professional reputation and experience to contribute positively to the Company's activities, to maintain my objectivity in conflicts of interest between the company and the shareholders, and to decide freely in consideration of stakeholders' rights,

g) I will spare enough time for the Company's affairs in order to follow-up the functioning of the Company's activities, and to fully meet the requirements of the duties that I will assume,


h) I haven't served as a member of the Company's Board of Directors for more than six years during the last ten years,


i) I haven't served as an independent member of the Board of Directors in more than three companies whose management is controlled by the same person, Company or shareholders holding the management control of the Company, and in more than a total of five companies traded on the exchange,

I will therefore act as an independent member of the Board of Directors of Aksa Akrilik Kimya Sanayii Anonim Şirketi. Pursuant to the related legislation, I also declare that should a situation arise that removes my independence, I would communicate this to the Board of Directors in order for it to be announced to the public, and that I would resign on principle.

Sincerely,

Name and Surname Date Signature : İLKNUR GÜR URALCAN : 01.03.2019





Acrysole; Perfection in durability

Corporate Governance Principles Compliance Report

STATEMENT OF COMPLIANCE WITH CORPORATE GOVERNANCE PRINCIPLES

In this era of global competition and change, the goal of Aksa Akrilik Kimya Sanayii A.Ş. ("Aksa", or "the Company") is to achieve change in corporate management practices alongside financial achievements, thereby remaining a company based on fair business practice. With this awareness, Aksa considers the creation of sustainable value for its stakeholders to be among its primary objectives. Aksa maintains its position as a reputable, innovative, hardworking, creative and equitable company, and its corporate and reliable stance, primarily in the eyes of its shareholders and investors, and also in those of its customers, employees and society at large by adhering to its long adopted Principles of Corporate Governance.

The reason behind determining and applying these Principles is to strengthen the trust of all Company stakeholders. In this regard, Aksa Akrilik Kimya Sanayii A.Ş. declares that it has committed itself to the application of Corporate Governance Principles, and that it will adopt the practices required by these Principles within the framework of current practices.

The Company abides by all obligatory corporate governance principles stipulated under the Capital Markets Board's Corporate Governance Communiqué numbered (II-17.1). Pursuant to Article 6 of the Capital Markets Board's Corporate Governance Communiqué numbered (II-17.1), the principle that is not available.

The reason for not applying the non-obligatory principles that are stipulated under Corporate Governance Communiqué numbered (II-17.1) of the Capital Markets Board are provided below:

Since there are only independent Board members and licensed personnel in the committees in accordance with the "Corporate Governance Communiqué", no 4.5.5, 3 independent Board members are appointed in 3 committees, each at a maximum of 2 committees. Other Board members do not take part in the committees.

In accordance with the 'Corporate Governance Communiqué", no 4.6.5, the remunerations and all other benefits provided to the members of the Board of Directors and senior executives are disclosed to the public through the Annual Report. Our disclosure is not on an individual basis and includes the Board of Directors and senior executives. The remuneration policy has been issued in writing and is added as an agenda item to the General Assembly meeting. In the current situation, personal salary information will not be disclosed.

There is no conflict of interest arising from the foregoing non-obligatory principles governed under the Capital Markets Board's Corporate Governance Communiqué numbered (II-17.1). In the future period, the necessary works will be conducted in consideration of the developments and practices in the regulation towards alignment with Corporate Governance Principles.

The following Corporate Governance Compliance Report (URF) and the Corporate Governance Information Form (PIF) can be accessed via the Corporate Governance and Corporate Governance Compliance Report sections of the Public Disclosure Platform (https://www.kap.org.tr/en/sirket-bilgileri/ozet/840-aksa-akrilik-kimya-sanayii-a-s)

Corporate Governance Compliance Report						
		Compan	y Complia	Company Compliance Status		
	Yes	Partial	No	Exempted	Not Applicable	Explanation
1.1. FACILITATING THE EXERCISE OF SHAREHOLDER RIGHTS						
1.1.2 - Up-to-date information and disclosures which may affect the exercise of shareholder rights are vailable to investors at the corporate website.	×					
1.2. RIGHT TO OBTAIN AND REVIEW INFORMATION						
1.2.1 - Management did not enter into any transaction that would complicate the conduct of special audit.	×					
1.3. GENERAL ASSEMBLY						
1.3.2 - The company ensures the clarity of the General Assembly agenda, and that an item on the agenda does not cover multiple topics.	×					
1.3.7 - Insiders with privileged information have informed the board of directors about transactions conducted on their behalf within the scope of the company's activities in order for these transactions to be presented at the General Shareholders' Meeting.					×	
1.3.8 - Members of the board of directors who are concerned with specific agenda items, auditors, and other related persons, as well as the officers who are responsible for the preparation of the financial statements were present at the General Shareholders' Meeting.	×					
1.3.10 - The agenda of the General Shareholders' Meeting included a The agenda of the General Shareholders' Meeting included a donations and contributions.	×					
1.3.11 - The General Shareholders' Meeting was held open to the public, including the stakeholders, without having the right to speak.	×					
1.4. VOTING RIGHTS						
1.4.1 - There is no restriction preventing shareholders from exercising their shareholder rights.	×					

Report	
mpliance	
nance Coi	
e Goverr	
Corporat	

		Company	' Complia	Company Compliance Status		Fxnlanation
	Yes	Partial	No	Exempted	Not Applicable	
1.4.2 - The company does not have shares that carry privileged voting rights	×					
1.4.3 - The company withholds from exercising its voting rights at the General Shareholders' Meeting of any company with which it has cross-ownership, in case such cross-ownership provides management control.					×	
1.5. MINORITY RIGHTS						
1.5.1 - The company pays maximum diligence to the exercise of minority rights.	×					
1.5.2 - The Articles of Association extend the use of minority rights to those who own less than one twenthieth of the outstanding shares, and expand the scope of the minority rights.	×					
1.6. DIVIDEND RIGHT						
1.6.1 - The dividend policy approved by the General Shareholders' Meeting is posted on the company website.	×					
1.6.2 - The dividend distribution policy comprises the minimum information to ensure that the shareholders can have an opinion on the procedure and principles of dividend distributions in the future.	×					
1.6.3 - The reasons for retaining earnings, and their allocations, are stated in the relevant agenda item.					×	
1.6.4 - The board reviewed whether the dividend policy balances the benefits of the shareholders and those of the company.	×					
1.7. TRANSFER OF SHARES						
1.7.1 - There are no restrictions preventing shares from being transferred.	×					

Corporate Governance Compliance Report

		Company C	company compliance status	0	Explanation
	Yes	Partial	No Exempted	Not Applicable	
2.1. CORPORATE WEBSITE					
2.1.1 The company website includes all elements listed in Corporate Governance Principle 2.1.1.	×				
2.1.2 - The shareholding structure (names, privileges, number and ratio of shares, and beneficial owners of more than 5% of the issued share capital) is updated on the website at least every 6 months.	×				
2.1.4 - The company website is prepared in other selected foreign languages, in a way to present exactly the same information with the Turkish content.	×				
2.2. ANNUAL REPORT					
2.2.1 - The board of directors ensures that the annual report represents a true and complete view of the company's activities.	×				
2.2.2 - The annual report includes all elements listed in Corporate Governance Principle 2.2.2.	×				
3.1. CORPORATION'S POLICY ON STAKEHOLDERS					
3.1.1 - The rights of the stakeholders are protected pursuant to the relevant regulations, contracts and within the framework of bona fides principles.	×				
3.1.3 - Policies or procedures addressing stakeholders' rights are published on the company's website.	×				
3.1.4 - A whistleblowing programme is in place for reporting legal and ethical issues.	×				
3.1.5 - The company addresses conflicts of interest among stakeholders in a balanced manner.	×				

to
lep
e B B B B B B B B B B B B B B B B B B B
iano
ldu
Ğ
Ce
rnance
over
ც
ate
bou
S

vertication No Exempted Not Applicable initiandicement. x x x x initiandicement. x x x x initiandicement. x x x x initiandicement. x x x x x an opsitions. x			Compar	ער Compl	Company Compliance Status		Evaluation
ions (terms of sin management. interviews, ons from an softions. ensuring equal al positions. velopment, velop		Yes	Partial		Exempted	Not Applicable	
ation, or the internal regulations (terms of the participation of employees in management. × ch techniques, consultation, interviews, the conducted to obtain opinions from × opted an employment policy ensuring equal × opted an employment policy ensuring equal × opted an employment policy ensuring equal × opted an employment policy ensuring equal × opted an employment policy ensuring equal × sion plan for all key managerial positions. × are documented. × olicy on human resources development, mployees. × one and optimation, career planning, education × opted an of the related trade × strainings, raising awareness, goals, anisming) have been prepared × of the main deta any anisming, have been taken to prevent to employees against any strainings, raising awareness, goals, anisming) have been taken to prevent to employees against any ×	3.2. SUPPORTING THE PARTICIPATION OF THE STAKEHOLDERS IN THE CORPORATION'S MANAGEMENT						
ch techniques, consultation, interviews, x re conducted to obtain options from x iat significantly affect them. x opted an employment policy ensuring equal x sion plan for all key managerial positions. x are documented. x are documented. x olicy on human resources development, x onloyees. x organised to inform employees on the financial x ineration, career planning, education x performance criteria have been prepared x act ot them and taken into account to determine x assimus) have been taken to prevent x ass trainings, raising awareness, goals, ass trainings, raising awareness, goals, and mistreatment. x	3.2.1 - The Articles of Association, or the internal regulations (terms of reference/manuals), regulate the participation of employees in management.	×					
pted an employment policy ensuring equal x point for all key managerial positions. x are documented. x are documented. x are documented. x olicy on human resources development, x rmployees. x organised to inform employees on the financial x neration, career planning, education x epresentatives, were notified of the opinion of the related trade x performance criteria have been prepared of the opinion of the related trade x s, trainings, raising awareness, goals, anistres) have been taken to prevent to determine x s, trainings, raising awareness, goals, anistreatment. x	3.2.2 - Surveys/other research techniques, consultation, interviews, observation method etc. were conducted to obtain opinions from stakeholders on decisions that significantly affect them.	×					
company has adopted an employment policy ensuring equal x es, and a succession plan for all key managerial positions. x uitment criteria are documented. x company has a policy on human resources development, x company has a policy on human resources development, x rest trainings for employees. x tings have been organised to inform employees on the financial x e company, remuneration, career planning, education x opees, or their representatives, were notified of also taken. x also taken. x also taken. x also taken. x also taken. x also taken. x also taken. x also taken. x also taken. x also taken. x also taken. x also taken. x also taken. x also taken. x also taken. x also taken. x	3.3. HUMAN RESOURCES POLICY						
uitment criteria are documented. X company has a policy on human resources development, X company has a policy on human resources development, X tings have been organised to inform employees on the financial e company, remuneration, career planning, education X e company, remuneration, career planning, education X e company, remuneration, career planning, education X e company, remuneration, career planning, education X e company, remuneration, career planning, education X e company, remuneration, career planning, education X e company, remuneration, career planning, education X acting them. The opinion of the related trade also taken. The opinion of the related trade also taken. The opinion of the related trade succedures, ransing awarenes, goals, complaint mechanisms) have been taken to prevent ion, and to protect employees against any ental, and emotional mistreatment. X	3.3.1 - The company has adopted an employment policy ensuring equal opportunities, and a succession plan for all key managerial positions.	×					
company has a policy on human resources development, x ves trainings for employees. x tings have been organised to inform employees on the financial x e company, remuneration, career planning, education x e company, remuneration, career planning, education x loyees, or their representatives, were notified of ppacting them. The opinion of the related trade also taken. x descriptions and performance criteria have been prepared overs, announced to them and taken into account to determine x x escriptions and performance criteria have been prepared overs, announced to them and taken into account to determine x x enuneration. x x enuneration. x x onto account to determine x x x enuneration. x x enuneration. x x enuneration. x x enuneration. x x	3.3.2 - Recruitment criteria are documented.	×					
tings have been organised to inform employees on the financial e company, remuneration, career planning, education yees, or their representatives, were notified of apacting them. The opinion of the related trade also taken. X descriptions and performance criteria have been prepared ovees, announced to them and taken into account to determine emuneration. X sures (procedures, trainings, raising awareness, goals, complaint mechanisms) have been taken to prevent or, and to protect employees against any complaint mechanisms into account. X sures (procedures, trainings, raising awareness, goals, complaint mechanisms) have been taken to prevent or, and to protect employees against any complaint mechanisms into account.	3.3.3 - The company has a policy on human resources development, and organises trainings for employees.	×					
× × ×	3.3.4 - Meetings have been organised to inform employees on the financial status of the company, remuneration, career planning, education and health.	×					
	3.3.5 - Employees, or their representatives, were notified of decisions impacting them. The opinion of the related trade unions was also taken.	×				Employee as Represe notified c them. All Represen any syndi	s, or their representativ entative Board were of decisions impacting employees are member tative Board and there i cate
	3.3.6 - Job descriptions and performance criteria have been prepared for all employees, announced to them and taken into account to determine employee remuneration.	×					
	3.3.7 - Measures (procedures, trainings, raising awareness, goals, monitoring, complaint mechanisms) have been taken to prevent discrimination, and to protect employees against any physical, mental, and emotional mistreatment.	×					

Corporate Governance Compliance Report

		Company	Compli	Company Compliance Status		Fxolanation
	Yes	Partial	No	Exempted	Not Applicable	
3.3.8 - The company ensures freedom of association and supports the right for collective bargaining.	×					
3.3.9 - A safe working environment for employees is maintained.	×					
3.4. RELATIONS WITH CUSTOMERS AND SUPPLIERS						
3.4.1 - The company measured its customer satisfaction, and operated to ensure full customer satisfaction.	×					
3.4.2 - Customers are notified of any delays inhandling their requests.	×					
3.4.3 - The company complied with the quality standards with respect to its products and services.	×					
3.4.4 - The company has in place adequate controls to protect the confidentiality of sensitive information and business secrets of its customers and suppliers.	×					
3.5. ETHICAL RULES AND SOCIAL RESPONSIBILITY						
3.5.1 - The board of the corporation has adopted a code of ethics, disclosed on the corporate website.	×					
3.5.2 - The company has been mindful of its social responsibility and has adopted measures to prevent corruption and bribery.	×					
4.1. ROLE OF THE BOARD OF DIRECTORS						
4.1.1 - The board of directors has ensured strategy and risks do not threaten the long-term interests of the company, and that effective risk management is in place.	×					
4.1.2 - The agenda and minutes of board meetings indicate that the board of directors discussed and approved strategy, ensured resources were adequately allocated, and monitored company and management performance.	×					

Integrated Annual Report 2019

		Compa	any Com	Company Compliance Status		Evnlanation
	Yes	Partial	No	Exempted	Not Applicable	
4.2. ACTIVITIES OF THE BOARD OF DIRECTORS						
4.2.1 - The board of directors documented its meetings and reported its activities to the shareholders.	×					
4.2.2 - Duties and authorities of the members of the board of directors are disclosed in the annual report.	×					
4.2.3 - The board has ensured the company has an internal control framework adequate for its activities, size and complexity.	×					
4.2.4 - Information on the functioning and effectiveness of the internal control system is provided in the annual report.	×					
4.2.5 - The roles of the Chairman and Chief Executive Officer are separated and defined.	×					
4.2.7 - The board of directors ensures that the Investor Relations department and the corporate governance committee work effectively. The board works closely with them when communicating and settling disputes with shareholders.	×					
4.2.8 - The company has subscribed to a Directors and Officers liability insurance covering more than 25% of the capital.	×					
4.3. STRUCTURE OF THE BOARD OF DIRECTORS						
4.3.9 - The board of directors has approved the policy on its own composition, setting a minimal target of 25% for female directors. The board annually evaluates its composition and nominates directors so as to be compliant with the policy.	×					

Corporate Governance Compliance Report

		Company Compliance Status
	Yes	Partial No Exempted Not Applicable
4.3.10 - At least one member of the audit committee has 5 years of experience in audit/accounting and finance.	×	
4.4. BOARD MEETING PROCEDURES		
4.4.1 - Each board member attended the majority of the board meetings in person.	×	
4.4.2 - The board has formally approved a minimum time by which information and documents relevant to the agenda items should be supplied to all board members.	×	
4.4.3 - The opinions of board members that could not attend the meeting, but did submit their opinion in written format, were presented to other members.		×
4.4.4 - Each member of the board has one vote.	×	
4.4.5 - The board has a charter/written internal rules defining the meeting procedures of the board.	×	
4.4.6 - Board minutes document that all items on the agenda are discussed, and board resolutions include director's dissenting opinions if any.	×	
4.4.7 - There are limits to external commitments of board members. Shareholders are informed of board members' external commitments at the General Shareholders' Meeting.	×	
4.5. BOARD COMMITTEES		
4.5.5 - Board members serve in only one of the Board's committees.	×	There are only independent members of the Board of Directors and licensed personnel in the committees. Three (3) independent Board Members are apointed in three (3) committees, each with a maximum of two (2) members are not included in the committees.

Report	
Compliance	
Governance (
Corporate	

		Con	ipany Co	Company Compliance Status	tus	Evolanation
	Yes	Partial	No	Exempted	Not Applicable	
4.5.6 - Committees have invited persons to the meetings as deemed necessary to obtain their views.	×					
4.5.7 - If external consultancy services are used, the independence of the provider is stated in the annual report.					×	
4.5.8 -Minutes of all committee meetings are kept and reported to board members.	×					
4.6. FINANCIAL RIGHTS						
4.6.1 - The board of directors has conducted a board performance evaluation to review whether it has discharged all its responsibilities effectively.	×					
4.6.4 - The company did not extend any loans to its board directors or executives, nor extended their lending period or enhanced the amount of those loans, or improve conditions thereon, and did not extend loans under a personal credit title by third parties or provided guarantees such as surety in favour of them.	×					
4.6.5 -The individual remuneration of board members and executives is disclosed in the annual report.	×				The r benef benef benef admirt throu our d iour d senio senio	The remunerations and all benefits provided to the members of the Board of Directors and executives with administrative responsibility are disclosed to the public through the annual report. Our disclosure is not on an individual basis and includes the Board of Directors and senior executives.

Integrated Annual Report 2019

Corporate Governance Information Form

1. SHAREHOLDERS	
1.1. Facilitating the Exercise of Shareholders Rights	
The number of investor meetings (conference, seminar/etc.) organised by the company during the year	In the year of 2019, 109 meetings are organised by the company as conferance call and meetings in person and a field visit had organised for Analysts
1.2. Right to Obtain and Examine Information	
The number of special audit request(s)	
The number of special audit requests that were accepted at the General Shareholders' Meeting	
1.3. General Assembly	
Link to the PDP announcement that demonstrates the information requested by Principle 1.3.1. (a-d)	https://www.kap.org.tr/en/Bildirim/745681
Whether the company provides materials for the General Shareholders' Meeting in English and Turkish at the same time	Company provides materials for the General Shareholders' Meeting in English and Turkish at the same time
The links to the PDP announcements associated with the transactions that are not approved by the majority of independent directors or by unanimous votes of present board members in the context of Principle 1.3.9	1
The links to the PDP announcements associated with related party transactions in the context of Article 9 of the Communique on Corporate Governance (II-17.1)	1
The links to the PDP announcements associated with common and continuous transactions in the context of Article 10 of the Communique on Corporate Governance (II-17.1)	https://www.kap.org.tr/en/Bildirim/770813
The name of the section on the corporate website that demonstrates the donation policy of the company	Our corporate website at www.aksa.com/en, Investor Relations/Policies/Policy on Donations and Aids

https://www.kap.org.tr/en/Bildirim/426564	12	Stakeholder groups that participated in the General Shareholders' Assembly is as of the link below. Representatives of Independent auditor, Corporate Governance Rating Company, Ministry of Commerce and Board of Directors and those who are not shareholder but requested, participated to General Assembly https://www.kap.org.tr/tr/Bildirim/751983		No	1	%39,59		Yes	17		Our corporate website at www.aksa.com/en, Investor Relations/Policies/Dividend Distrubition Policy	It was decided to distribute dividend in the General Assembly for the year 2018 dated 2 April 2019	
The relevant link to the PDP with minute of the General Shareholders' Meeting where the donation policy has been approved	The number of the provisions of the articles of association that discuss the participation of stakeholders to the General Shareholders' Meeting	Identified stakeholder groups that participated in the General Shareholders' Meeting, if any	1.4. Voting Rights	Whether the shares of the company have differential voting rights	In case that there are voting privileges, indicate the owner and percentage of the voting majority of shares.	The percentage of ownership of the largest shareholder	1.5. Minority Rights	Whether the scope of minority rights enlarged (in terms of content or the ratio) in the articles of the association	If yes, specify the relevant provision of the articles of association.	1.6. Dividend Right	The name of the section on the corporate website that describes the dividend distribution policy	Minutes of the relevant agenda item in case the board of directors proposed to the general assembly not to distribute dividends, the reason for such proposal and information as to use of the dividend.	PDP link to the related general shareholder meeting minutes in case the board of directors proposed to the general assembly not to distribute dividends

Corporate Governance Information Form

General Meeting Date	02.04.2019
The number of information requests received by the company	
regarding the clarification of the agenda of the General	
Shareholders' Meeting	
Shareholder participation rate to the General	
Shareholders' Meeting	73.63%
Percentage of shares directly present at the GSM	2.08%
Percentage of shares represented by proxy	71.55%
Specify the name of the page of the corporate website that	Our corporate website at www.aksa.com/en,
contains the General Shareholders' Meeting minutes, and also	Investor Relations/General Assembly/Minutes of
indicates for each resolution the voting levels for or against	Assembly
Specify the name of the page of the corporate website that	Our corporate website at www.aksa.com/en,
contains all questions asked in the general assembly meeting	Investor Relations/General Assembly/Minutes of
and all responses to them	Assembly
The number of the relevant item or paragraph of General	
Shareholders' Meeting minutes in relation to related party	
transactionsveya paragraf numarası	10
The number of declarations by insiders received by the board	
of directors	0
The link to the related PDP general shareholder	
meeting notification	https://www.kap.org.tr/en/Bildirim/745681

Form
formation
overnance In
e Gover
Corporat

2. DISCLOSURE AND TRANSPARENCY	
2.1. Corporate Website	
Specify the name of the sections of the website providing the information requested by the Principle 2.1.1.	Our corporate website at www.aksa.com/en, the information requested by Principle 2.1.1. are provided as Corporate Governance, Policies, Material Disclosures, Financial Statements and Reports, Corporate sections under Investor Relations.
If applicable, specify the name of the sections of the website providing the list of shareholders (ultimate beneficiaries) who directly or indirectly own more than 5% of the shares.	Our corporate website at www.aksa.com/en, Investor Relations/Capital and Shareholding Structure.
List of languages for which the website is available	Turkish and English
2.2. Annual Report	
The page numbers and/or name of the sections in the Annual Report that demonstrate the information requested by principle 2.2.2.	
a) The page numbers and/or name of the sections in the Annual Report that demonstrate the information on the duties of the members of the board of directors and executives conducted out of the company and declarations on independence of board members	Corporate Governance/CV of the Board of Directors
b) The page numbers and/or name of the sections in the Annual Report that demonstrate the information on committees formed within the board structure	Other Information
c) The page numbers and/or name of the sections in the Annual Report that demonstrate the information on the number of board meetings in a year and the attendance of the members to these meetings	Other Information
c) The page numbers and/or name of the sections in the Annual Report that demonstrate the information on amendments in the legislation which may significantly affect the activities of the corporation	Other Information
d) The page numbers and/or name of the sections in the Annual Report that demonstrate the information on significant lawsuits filed against the corporation and the possible results thereof	Litigations
e) The page numbers and/or name of the sections in the Annual Report that demonstrate the information on the conflicts of interest of the corporation among the institutions that it purchases services on matters such as investment consulting and rating and the measures taken by the corporation in order to avoid from these conflicts of interest	Other Information

Corporate Governance Information Form

Integrated Annual Report 2019

Integrated Annual Report 2019

19

Form	
nation	
Infor	
rnance	
Goveri	
orporate	
Ű	

The name of the section on the corporate website that demonstrates the human resource policy covering discrimination and mistreatments and the measures to prevent them. Also provide a summary of relevant parts of the human resource policy.	Our corporate website at www.aksa.com/en, Human Resources/The Value Added to the Employees and Investor Relations
The number of definitive convictions the company is subject to in relation to health and safety measures	
3.5. Ethical Rules and Social Responsibility	
The name of the section on the corporate website that demonstrates the code of ethics	Our corporate website at www.aksa.com/en, Investor Relations/Corporate Governance/Code of Ethics
The name of the section on the company website that demonstrates the corporate social responsibility report. If such a report does not exist, provide the information about any measures taken on environmental, social and corporate governance issues.	Our corporate website at www.aksa.com/en, Sustainability section
Any measures combating any kind of corruption including embezzlement and bribery	The actions against any kind of corruption including embezzlement and bribery is held by Company.The necessary awareness-raising and control activities are coordinated by the Human Resources and ethics representative. Ethical management in this direction is available under the ar human resources section of our corporate website (www.aksa.com/en), we have disciplinary rules governing ethical management and compliance with the Company rules.
4. BOARD OF DIRECTORS-I	
4.2. Activity of the Board of Directors	
Date of the last board evaluation conducted	20.12.2019
Whether the board evaluation was externally facilitated	No
Whether all board members released from their duties at the GSM	Yes
Name(s) of the board member(s) with specific delegated duties and authorities, and descriptions of such duties	With respect to the duty distribition among the Board of Directors, Mr. Raif Ali Dinçkök was appointed as the Chairman of the Board of Directors and Mr. Mehmet Ali Berkman as the Vice Chairman. There is no any other delagated duties and authorities
Number of reports presented by internal auditors to the audit committee or any relevant committee to the board	12

Corporate Governance Information Form

Specify the name of the section or page number of the annual report that provides the summary of the review of the effectiveness of internal controlsInternal control MechanismName of the ChairmanRaif All DinçkiskName of the ChairmanRaif All DinçkiskName of the CEOCengiz TagName of the CEOCengiz TagIf the CEO and Chair functions are combined: provide the link to the celevant PDP anoucement providing the rationale for such celevant PDP anoucement providing the rationale for such the the CEO and Chairman functions are not combinedIf the CEO and Chair function starting that any damage that may be caused but the nembers of the board of directors during the discharge of their but the such constant and rationale for such the thes://www.kap.org.tr/en/Bildirim/801613In an end fractor an anount exceeding 25% of the company's company's board Membership PolicyThe number of the section on the corporate website that demonstrates turent diversity policy targeting women directorsIn enumber and ratio of female directors within the Board of DirectorsNumber of 3 and 33% percentage		
airman O C chair functions are combined: provide the link to the noucement providing the rationale for such notification stating that any damage that may be caused s of the board of directors during the discharge of their I for an amount exceeding 25% of the company's capital e section on the corporate website that demonstrates r policy targeting women directors d ratio of female directors within the Board of Directors	Specify the name of the section or page number of the annual report that provides the summary of the review of the effectiveness of internal controls	Internal Control Mechanism
O chair functions are combined: provide the link to the noucement providing the rationale for such notification stating that any damage that may be caused is of the board of directors during the discharge of their I for an amount exceeding 25% of the company's capital e section on the corporate website that demonstrates i policy targeting women directors d ratio of female directors within the Board of Directors	Name of the Chairman	Raif Ali Dinçkök
Chair functions are combined: provide the link to the noucement providing the rationale for such notification stating that any damage that may be caused s of the board of directors during the discharge of their I for an amount exceeding 25% of the company's capital e section on the corporate website that demonstrates r policy targeting women directors d ratio of female directors within the Board of Directors	Name of the CEO	Cengiz Taş
	If the CEO and Chair functions are combined: provide the link to the relevant PDP annoucement providing the rationale for such combined roles	The CEO and Chairman functions are not combined
that demonstrates ne Board of Directors	Link to the PDP notification stating that any damage that may be caused by the members of the board of directors during the discharge of their duties is insured for an amount exceeding 25% of the company's capital	https://www.kap.org.tr/en/Bildirim/801613
	The name of the section on the corporate website that demonstrates current diversity policy targeting women directors	Our corporate website at www.aksa.com/en, Investor Relations/Policies/Women's Employment and Women's Board Membership Policy
	The number and ratio of female directors within the Board of Directors	Number of 3 and 33% percentage

Corporate Governance Information Form

4. BOARD OF DIRECTORS-II	
4.4. Meeting Procedures of the Board of Directors	
Number of physical board meetings in the reporting period (meetings in person)	4
Director average attendance rate at board meetings	97%
Whether the board uses an electronic portal to support its work or not No	
Number of minimum days ahead of the board meeting to provide information to directors, as per the board charter	At least 3 days
The name of the section on the corporate website that demonstrates information about the board charter	Our corporate website at www.aksa.com/en, Investor Relations/Corporate Governance/Board of Directors
Number of maximum external commitments for board members as per the policy covering the number of external duties held by directors	While the maximum limit is not defined, nomination is accepted or not accepted by taking into consideration the duties of the candidates outside the Company in the election of board members. The Nominating Committee makes an evaluation on this issue and submits it to the Chairman of the Board of Directors.
4.5. Board Committees	
Page numbers or section names of the annual report where information about the board committees are presented	Board of Committees
Link(s) to the PDP announcement(s) with the board committee charters	www.kap.org.tr/tr/Bildirim/210845, www.kap.org.tr/tr/Bildirim/279952

_
orn
ŭ
n
ation
na
E
ę
<u>_</u>
e
ğ
nance
5
NO5
Ğ
e
rat
bo
Ľ,
ö

Names Of The Board Committees	Name Of Committees Name-Surnam Defined As "Other" In The of Committee First Column Members	Name-Surname of Committee Members	Whether Committee Chair Or Not	Whether Board Member Or Not
Audit Committee	I	ilknur Gür URALCAN	Yes	Yes
Audit Committee	I	Başar AY	No	Yes
Corporate Governance Committee	I	Başar AY	Yes	Yes
Corporate Governance Committee	I	Mehmet Abdullah Merih ERGİN	No	Yes
Corporate Governance Committee	I	Erdinç KAZAK	No	No
Committee of Early Detection of Risk	I	Mehmet Abdullah Merih ERGİN	Yes	Yes
Committee of Early Detection of Risk	I	İlknur Gür URALCAN	No	Yes
Committee of Early Detection of Risk	I	Firat DUMAN	No	No

4. BOARD OF DIRECTORS-III	
4.5. Board Committees-II	
Specify where the activities of the audit committee are presented in your annual report or website (Page number or section name in the annual report/website)	Audit Committee
Specify where the activities of the corporate governance committee are presented in your annual report or website (Page number or section name in the annual report/website)	Corporate Governance Committee
Specify where the activities of the nomination committee are presented in your annual report or website (Page number or section name in the annual report/website)	Corporate Governance Committee
Specify where the activities of the early detection of risk committee are presented in your annual report or website (Page number or section name in the annual report/website)	Early Risk Detection Committee

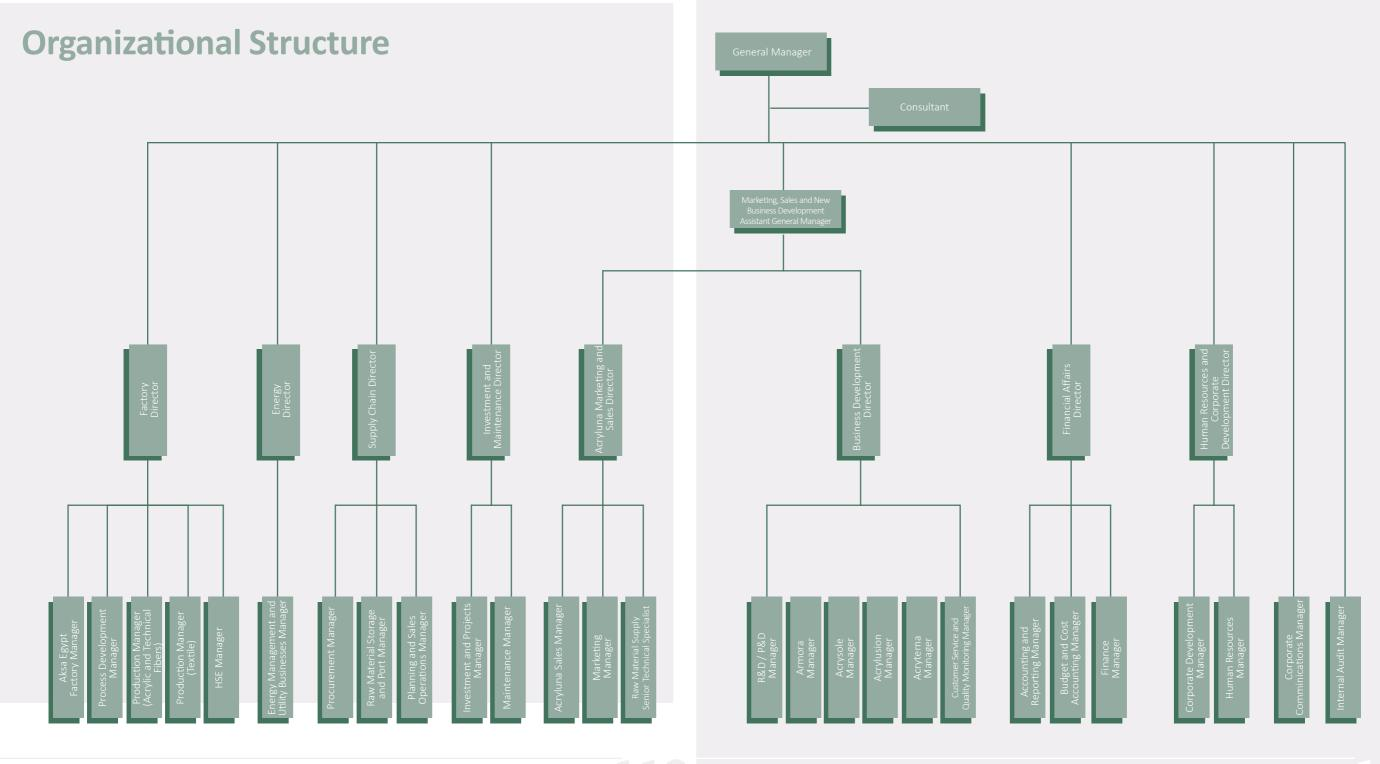
Integrated Annual Report 2019

Corporate Governance Information Form

Specify where the activities of the remuneration committee are presented in your annual report or website (Page number or section name in the annual report/website)	Corporate Governance Committee
4.6. Financial Rights	
Specify where the operational and financial targets and their achievement are presented in your annual report (Page number or section name in the annual report)	Targets and Actuals
Specify the section of website where remuneration policy for executive and non-executive directors are presented.	Our corporate website at www.aksa.com/en, Investor Relations/Policies/Policy On Remunerations
Specify where the individual remuneration for board members and senior executives are presented in your annual report (Page number or section name in the annual report)	Consolidated Financial Statements / Note 27

ard Committees	Name of committees defined as "Other" in the first column	The Percentage Of Non- executive Directors	The Percentage Of Independent The Number Of Directors In The Meetings Held Committee In Person		E O E S B
Audit Committee		100%	100%	7	13
Corporate Governance Committee	I	68%	68%	5	7
Committee of Early Detection of Risk	I	68%	68%	4	9





Integrated Annual Report 2019

Executive Management



General Manager



Development Assistant General Manager



Abdullah Ocak Investment and Maintenance Director



Development Director



Energy Director





Financial Affairs Director, Corporate Governance Committee Member







EXECUTIVE MANAGEMENT

Cengiz Taş General Manager

Born in Bursa in 1966, Cengiz Taş graduated from the Industrial Engineering Department at Boğaziçi University in 1989. He began his career at Kordsa as an Investment Planning Engineer in 1989. He joined Akkök Holding Companies in 1991 as a Budget Expert at Ak-Al Tekstil Sanayii Anonim Şirketi and acted respectively as Budget Chief, Budget Manager, Production Coordinator, Assistant General Manager in Charge of Planning and as General Manager between 2004 and 2011. He has been the General Manager of Aksa Akrilik Kimya Sanayii A.Ş. since February 1, 2011. Mr. Cengiz Taş, who is a member of the Akkök Holding Executive Board, also serves on the Boards of the Akkök Group Companies. Mr. Taş has membership in various associations and con-tinues to serve as the Vice President of the Board of Directors of the Turkish Textile Industry Employers' Union. From June 2019 on, he is a Board Member of the Turkish Confederation of Employers' Unions. Mr. Taş is married with two children and speaks English and French.

Sabri Arca

Marketing, Sales and New Business Development Assistant General Manager

Born in 1960, Sabri Arca graduated from the Department of Business Administration at the University of Southern California (USA). He worked at Dinarsu T.A.Ş. between 1985 and 1989, and at Ak-Al between 1990 and 1994. Mr Arca was promoted to Assistant General Manager at Aksa in 1994, and since then he has held the positions of Administrative Assistant General Manager, Assistant General Manager of Purchasing, Assistant General Manager of New Business Development and Purchasing, and Director of New Business Development and Purchasing, respectively. In December 2011, Mr Arca was appointed Director of Marketing, Sales and New Business Development. On January 1, 2018 a new Assistant General Manager for Marketing, Sales and New Business Development was assigned. He is a board member of Dow Aksa

Abdullah Ocak

Investment and Maintenance Director

Born in 1983, Mr. Abdullah Ocak is a graduate of Boğaziçi University, the Faculty of Mechanical Engineering. His career started in Aksa in 2007, and then he worked as Aksa Egypt Factory Specialist Engineer, Budget and Cost Accounting Specialist, Energy Planning and Sales Manager, Energy Planning, Sales and Auxiliary Operations Manager and Investment and Maintenance Director, respectively. Having a Master's degree in Business Administration (MBA) from AAST Graduate School of Business and Master of Energy Technologies and Management from Sabanci University, Mr. Ocak holds the Advanced Level / Corporate Management / Derivative Tools / Credit Rating Specialist degrees from the Capital Markets Board of Turkey.

Aydın Fethi Baytan

Human Resources and Corporate Development Director

He started his career in 1988 as Software Development Specialist at Bios Computer and continued as Project Manager. Between 1994 and 2000, he served as Information Technology Manager at Continent and subsequently, post-merger, at Carrefour. He joined Ak-AI Tekstil Sanayii A.Ş in 2000 as Information Technologies Manager. He assumed the position of Assistant General Manager of Purchasing, Logistics and System Development at Ak-AI Tekstil between 2007-2010, and became the General Manager and Board Member in 2011. Between December 2011 and September 2018, he worked at Aksa Akrilik Kimya Sanayi A.Ş. as Human Resources, Management Systems and Purchasing Director. Since then, he has been working as the Human Resources and Corporate Development Director at Aksa Akrilik Kimya Sanayii A.Ş. He had various Professional Committee memberships in the Istanbul Chamber of Industry and served as the Chairman of the Audit Committee of the Turkish Confederation of Employers' Unions and as the Vice President of the Board of Directors of the YALKIN Yalova Composite Organized Industrial Zone. Currently, he serves on the Board of Akhan Maintenance Management AŞ and on the Supervisory Boards of the Turkish Confederation of Employers' Unions and Turkish Textile Industry Employers' Union. Mr. Baytan completed the Saint Joseph French High School in 1983 and Boğaziçi University Computer Engineering Department in 1988. He was born in 1965, married with a child. He speaks English and French.

Ceyhan Arık Energy Director

Born in Afyon in 1978, Ceyhan Arık graduated from the Department of Industrial Engineering at Istanbul University in 2000. He started his career as a Production Planning Specialist at Bossa Tekstil A.Ş. in 2001. Between 2002 and 2007, he worked as Production and Material Planning Engineer at Areva Elektrik End. A.Ş. Starting his duty as Budgeting Specialist in the Investment Department at Aksa Akrilik Kimya Sanayii A.Ş. in 2007, he served respectively as Budget and Financing Specialist, Budget and Cost Accounting Deputy General Manager, and Budget and Cost Accounting General Manager. He was appointed Investment and Engineering Manager in November 2015. As of September 2016, Arık has acted as a deputy Investment Director. As of January 1, 2018, a new Energy Director was assigned.

Didem Tunçbilek Business Development Director

isiness Development Director

He worked at Aksa in the following positions, respectively: Technology Engineer, Marketing Expert Engineer, Product Development Manager, Marketing and Sales Market Research Expert Engineer, Outdoor and Special Fibers Marketing and Sales Manager. Born in 1975, Mr. Tuncpilek graduated from the Middle East Technical University, Department of Chemical Engineering.

Erdinç Kazak

Financial Affairs Director, Corporate Governance Committee Member

Born in 1983, He graduated from Marmara University, the Department of Business Administration in 2005, Erdinç Kazak began his career as an independent auditor at PricewaterhouseCoopers and then continued his progress as Senior Financial Control Expert at Turkcell İletişim Hizmetleri A.Ş. In 2011, he started working as a Reporting Expert at Aksa Akrilik Kimya Sanayii A.Ş., and subsequently served as Investor Relations and Reporting Manager, Accounting and Reporting Manager, Budget and Cost Accounting Manager and Financial Affairs Director in Proxy. As of January 1, 2018, he was designated Financial Affairs Director. He holds the titles of Independent Accountant and Financial Advisor (SMMM), Independent Auditor of the Public Oversight Authority (KGK) and the degrees of Advanced Level / Corporate Governance Specialist by the CMB. He has been serving as Financial Affairs Director since January 1, 2018.

Gürcan Koman

Factory Director

Born in Bursa in 1982, Gürcan Koman graduated from the Department of Chemical Engineering at Middle East Technical University in 2005. He started his career at Aksa Akrilik Sanayi in 2006. Within Aksa, he undertook the duties of Investment Engineer, Process Engineer and R&D Engineer; Fabric Pullout and Dope Areas Manager; Process and Product Development Manager. He has been working as Factory Director since February 2019.

Haydar İnan Supply Chain Director

Born in İstanbul in 1979, Haydar İnan graduated from the Department of Industrial Engineering at Istanbul University in 2001, and completed his Masters in Polymer Engineering at Yalova University in 2015. He started his career as a Human Resources Specialist for the Aksa Akrilik Kimya Sanayi's facilities in Yalova in 2002, and in 2005, he worked as a Specialist in the department of Investment Planning, and Industrial Engineer at the Ak-Al Tekstil's facilities in Yalova. Serving as a Production Planning Specialist at Ak-Al Tekstil facilities between 2006 and 2008, Mr Inan undertook his additional duty at Budget Planning in 2008, while he served as Budget and Strategic Planning Manager at Ak-Al's Central office in Istanbul between 2009 and 2011. He acted as Finance Manager in 2011, reporting to Akkök Holding's Chief Financial Officer. Mr Inan started to serve as Planning and Product Warehouse Manager at Aksa Akrilik Kimya Sanayi in 2012, he was appointed as Textile Director in February 2015 and Supply Chain Director in February 2019.

Serhan Belener Acryluna Marketing and Sales Director

Born in 1977, Mr. Serhan Belener is a graduate of the International Trade Department of Boğaziçi University. He started his career in 2000 as Export Marketing Representative at Akpa Textile Export Marketing. Between 2004 and 2011, he worked as Sales and Marketing Manager at Ak-Al Tekstile Industry. Since 2011, he has worked as Export Marketing Manager, Sales Marketing Manager (Acrylic Fibers) at Aksa Akrilik. He is currently Sales Marketing Director (Acrylic Fibers) at Aksa Akrilik.

Amendment to the Articles of Association

PREVIOUS VERSION

CAPITAL:

CAPITAL:

ARTICLE 6- The Company has adopted the registered capital system in accordance with the provisions of the Capital Markets Law, and switched to this system with the permission of the Capital Markets Board dated 20.02.1992 and numbered 90.

The registered capital ceiling of the Company stands at 425,000,000- (four hundred and twenty five million) Turkish Liras, divided into 42,500,000,000 shares, each with a nominal value of 1-Kr (One Kuruş).

The capital of the Company can be raised or reduced when necessary within the framework of the provisions of the Turkish Commercial Code and the Capital Markets legislation.

The registered capital ceiling permit issued by the Capital Markets Board is valid for the years 2016-2020 (5 years). Even if the permitted registered capital ceiling could not be reached at the end of 2020, in order for the Board of Directors to make a decision to raise the capital after 2020; It is obligatory to obtain authorization from the General Assembly for a new period by obtaining permission from the Capital Markets Board for the previously allowed ceiling or a new ceiling amount. In the event the said authorization is not obtained, no capital increase can be made with the decision of the Board of Directors.

The issued capital of the Company stands at 185,000,000- (One hundred and eighty five million) Turkish Liras.

Shares representing the capital are monitored on a registered basis.

Between 2016 and 2020, the Board of Directors is entitled to raise the issued capital up to the registered capital ceiling, by issuing shares above or below its nominal value, by limiting the shareholders' rights to buy new shares, and by issuing premium shares, when necessary and in accordance with the provisions of the Capital Markets Law. The power to restrict the right to buy new shares cannot be used in a way that causes inequality among shareholders.

All Company shares are registered. The Company cannot issue bearer share certificates.

The Company may acquire its own shares and accept them as pledges, subject to the restrictions specified in the Turkish Commercial Code and the Capital Markets Law, provided that the approval of the Energy Market Regulatory Board has been obtained.

ARTICLE 6- The Company has adopted the registered capital system in accordance with the provisions of the Capital Markets Law, and switched to this system with the permission of the Capital Markets Board dated 20.02.1992 and numbered 90.

NEW VERSION

The registered capital ceiling of the Company stands at 425,000,000- (four hundred and twenty five million) Turkish Liras, divided into 42,500,000,000 shares, each with a nominal value of 1-Kr (One Kuruş).

The capital of the Company can be raised or reduced when necessary within the framework of the provisions of the Turkish Commercial Code and the Capital Markets legislation.

The registered capital ceiling permit issued by the Capital Markets Board is valid for the years 2016-2020 (5 years). Even if the permitted registered capital ceiling could not be reached at the end of 2020, in order for the Board of Directors to make a decision to raise the capital after 2020; It is obligatory to obtain authorization from the General Assembly for a new period by obtaining permission from the Capital Markets Board for the previously allowed ceiling or a new ceiling amount. In the event the said authorization is not obtained, no capital increase can be made with the decision of the Board of Directors.

The issued capital of the Company is wholly paid and stands at 323,750,000- (Three Hundred and Twenty Three Million Seven Hundred Fifty Thousand) Turkish Liras.

Shares representing the capital are monitored on a registered basis.

Between 2016 and 2020, the Board of Directors is entitled to raise the issued capital up to the registered capital ceiling, by issuing shares above or below its nominal value, by limiting the shareholders' rights to buy new shares, and by issuing premium shares, when necessary and in accordance with the provisions of the Capital Markets Law. The power to restrict the right to buy new shares cannot be used in a way that causes inequality among shareholders.

All Company shares are registered. The Company cannot issue bearer share certificates.

The Company may acquire its own shares and accept them as pledges, subject to the restrictions specified in the Turkish Commercial Code and the Capital Markets Law, provided that the approval of the Energy Market Regulatory Board has been obtained.

After 2019...^(*)

1) All of the shares that were repurchased by the Company were sold on the stock exchange on 23 January 2020 at a unit price of TL13.87, and a total value of TL50,973,000. A profit of TL 12,947,000 was obtained from this transaction excluding dividends. The said profit will be accounted under equity.

2) As of February 14, 2020, the company completed its bonus issue and its paid-up capital reached TL 323,750,000 as of the date of the report.

3) Mr. Mehmet Abdullah Merih ERGİN who was serving as Independent Member of the Board of Directors of our Company passed away on 8 February 2020.

4) The amendment of Article 6 titled "Capital" of the Articles of Association was registered on 13 February 2020.

5) Our Joint Venture Partnership DowAksa Advanced Composites Holdings BV, "DowAksa", sold the shares that it owned in the German prepreg manufacturer "c-m-p GmbH" (50% of the company), to Mitsubishi Chemical Advanced Materials for € 18.9 million.

^(*) Major events for the year 2020 as of the date of the report

Other Informations

The Company's other statements within the scope of the Capital Markets Board and the Turkish Commercial Code regulations are as follows:

- The Company has acquired its own shares during 2019 and it corresponds to 1.99% of the capital as of 31 December 2019. The Company repurchased TL 6,563,000 (796,525 shares) worth of shares in 2019.
- In 2019, there were no private or public audits in our Company.
- There are no administrative or judicial sanctions imposed on the Company or the Board of Directors for any reason.
- There were no legislative changes in 2019 which significantly changed the Company's activities.
- There were no conflicts of interest between the Company and the institutions that provide services in areas such as investment consultancy and rating in 2019.
- The Company has no unredeemed capital and the Company is not in a debt-choked status.
- None of the Company's partnerships has a cross shareholding relationship.
- Information regarding the benefits provided in accordance with the legislation to the related party transactions and balances, as well as the Board of Directors and the senior executives, is provided in footnote No. 27, titled Related Party Disclosures, in the Financial Statements section.
- Information regarding the Company's financial resources is provided in footnote No. 7, titled "Financial Borrowings", in the Financial Statements section. There are no capital market instruments issued during the year or still active.
- The decisions taken in the General Assembly were implemented.
- There was no extraordinary meeting held within the year.
- 4 Board meetings were held during the activity period and the attendance rate of the members of the Board of Directors was 97%.

Litigations

There are various lawsuits filed in 2019 in favor of or against the Company, such as debt claims, business or administrative proceedings, and various lawsuits filed by the Company's shareholders. These lawsuits do not have a material impact on the Company's financial status and activities.

Dividend Distribution Policy

In accordance with the provisions of the Turkish Commercial Code, the Capital Markets Board (CMB) Corporate Governance Communiqué, the Dividend Communiqué no II-19.1 and other CMB Legislation, Tax Legislation and other relevant legislation and also within the context of Article 25 of the Articles of Association, the Dividend Distribution Policy of our Company was determined as follows in a resolution taken in 2014.

1) In order to ensure that our partners achieve dividends regularly, in addition to return on shares, concerning the profits related to 2014 and the following years, at least 20% of the distributable profit is distributed annually within the framework of Article 25 of the Company's Articles of Association, provided that it doesn't conflict with existing regulations of the Capital Markets Board, and there aren't any negative economic conditions, and taking into consideration the Company's anticipated investment expenditures and other funds needed.

Within the framework of the provision of sub-paragraph (c) of Article 25 of the Articles of Association and the Company's "Remuneration Policy for the Members of the Board of Directors and Senior Executives", it will be possible to pay dividends to the Members of the Board of Directors depending on the General Assembly decision.

The entire amount of the dividend planned to be distributed, may be distributed only if it can be met from net distributable profits and other resources existing in statutory records.

2) There are no privileged shares in the Company. The dividends to be distributed to the shareholders are distributed equally to all of the existing shares in proportion to their share, as of the distribution date, regardless of their dates of issue and acquisition.

3) Dividend can be distributed in cash or by bonus shares or partially in cash and partially by bonus shares.

4) The dividend distribution date is determined by the General Assembly in accordance with the proposal of the Board of Directors provided that it is not contrary to the Capital Markets Board legislation, and starting no later than the end of the fiscal year of the General Assembly in which the distribution decision was taken.


5) Distributable dividend can be paid in equal or varying installments. The number of installments shall be determined by the General Assembly or by the Board of Directors, provided that it is expressly authorized by the General Assembly. In the event that the installment payment dates are determined by the Board of Directors, the payment dates shall be disclosed to the public, in the framework of the Capital Markets Board's regulations on material disclosures, within fifteen days following the date of the General Assembly.

6) Dividend advance payments may be distributed to the shareholders provided that such payments are in compliance with the relevant Capital Markets Board Legislation.

7) This "Dividend Distribution Policy" may be revised annually, taking into account the Company's financial performance, anticipated investment projects, and sectoral and economic conditions.

Sub Brands / Special Products

pillout



Pillout; As perfect as the first day

Risk Management

Risk management plays an active role in identifying threats and opportunities on the company and reaching its goals. The Early Risk Detection Committee is responsible for risk management at Aksa Acrylic. Through the committee, we establish risk management and internal control systems that can minimize the effects and possibilities of risks that may affect our company, and regularly review risk effectiveness.

The Committee reports every two (2) months and offers advice and recommendations to the Board of Directors upon early detection of any kind of strategic, financial, operational, etc. risks that may affect the Company, assessment of these risks, evaluation of their impact and probability, management and reporting of these risks in accordance with the Company's corporate risk-taking profile, implementation of the necessary measures in relation to the risks identified, consideration of these risks in decision-making mechanisms, and establishment and integration of effective internal control systems in this regard.



The Company's risk inventory is one of the most important follow-up tools used in Aksa's risk management activities. The risk inventory, created by considering sales, productivity, income generation capacity, profitability, indebtedness, and all future expectations depending on the corporate risk management policies of the Company, includes the company's operational, financial, reputational and strategic risks. Risks with high or very high level risk scores are monitored at the level of the Board of Directors. Detailed action plans are created for such risks, and a risk owner is assigned for each of these risks. The risk owner is responsible for managing the related risk within the framework of the agreed action plan. Thus, the risk management philosophy has become a permanent item on the agenda of routine business of Aksa executives. Updated in line with sectoral and institutional developments, this philosophy has become an integral part of the Company's applications.

Nine main risks with the highest score in the Risk Inventory in 2019 were identified as critical. Three of these risks are strategic, three are operational, two are financial and one is compliance risk. Related risks are monitored and action taken at the level of the Board of Directors. For risks that may affect financial performance, processes have been developed according to the type of risk regardless of whether it is critical or not. These risks are mainly credit risk, currency risk, liquidity risk and interest risk. Non-financial risks such as climate change and water risks are also evaluated in the risk inventory.



Internal Control Mechanism

The existing internal control system is audited by the Internal Audit Department within the framework of the annual internal audit plan and the results of the audit are reported to the Audit Committee and to the Board of Directors by the Audit Committee. The aim of this audit is the improvement of efficiency and productivity in the operations of the Company, ensuring reliability in financial reporting and compliance with the relevant laws and regulations. The efficiency of internal audit operations has been reviewed by the Audit Committee at 7 (seven) meetings held throughout the year. Opinions of the internal auditor, external auditor, or other Company executives have also been obtained when required at these meetings. The Internal Audit team contacts independent auditors when necessary within the scope of their activities. By reviewing the structure and activities of the existing committees within the framework of the provisions of the Corporate Governance Communiqué of the Capital Markets Board, the Board of Directors has formed the Audit Committee, the Committee for Early Detection of Risk and the Corporate Governance Committee. The duties and responsibilities of the Nomination Committee and the Remuneration Committee are fulfilled by the Corporate Governance Governance Committee.

Assessment of the Board of Directors Regarding Committees

The Committees come together to discuss the agenda items pertaining to themselves among the agenda of the Board of Directors and submit their opinions to the Board of Directors. Unless there is a specific reason to preclude their gathering, it is essential for them to come together to discuss the issue before the meeting.

Audit Committee

The Audit Committee is composed of independent members and is responsible for taking the necessary measures for the effective and transparent performance of all kinds of internal and external audit processes of the Company. The Committee also monitors the effective implementation of the internal control system managed within the Holding. In 2019, the Committee reported 13 (thirteen) times to the Board of Directors within the scope of all these responsibilities. The Audit Committee held one (1) meetings in total, seven (7) of which were with the Independent Audit Company. At these meetings with the Independent Audit Company, information was received regarding audit work in process for the Company, and regarding the pre-examination before the year-end audit, and development areas were observed. The audit methodology, test methods applied and the audit findings after the year-end audit were assessed together with the Independent Audit Company. At other meetings, the audit committee assessed the financial data published within the year, evaluated the effectiveness of internal audit systems and activities and the independent auditor selection process, and gave recommendations to the Board of Directors.

Corporate Governance Committee

The Corporate Governance Committee observed whether or not the corporate governance principles are applied in the Company. If not, the committee identified the reasons and the conflicts of interests arising due to not fully complying with these principles. The committee offered recommendations on optimizing corporate governance practices, and monitored the works of the Investor Relations unit. The duties of the Nomination Committee and Remuneration Committee are also carried out by the Corporate Governance Committee. Within the scope of these responsibilities, the Corporate Governance Committee managed to;

- Undertake efforts to create a transparent system to identify, evaluate and train qualified candidates for the Board of Directors and executive management positions, and formulate the relevant policies and strategies,
- Make regular evaluations on the structure and efficiency of the Board of Directors, and to advise the Board on changes that can be made on these issues,
- Express their views in the determination of the recommendations regarding the principles of remuneration of the Board members and senior executives by taking into account the long-term goals of the Company,
- Make determinations regarding the criteria that can be used in the remuneration, depending on the performance of the Company and the member.

Early Detection of Risk Committee

The Early Detection of Risk Committee is responsible for early detection of risks that jeopardize the existence, development and continuity of the Company, applying the necessary measures and remedies in this regard, managing the related risks, and undertaking efforts to fulfill requirements. The Committee reviews the risk management systems at least once a year. The Committee reported to the Board of Directors six (6) times in line with the regulations, and met four (4) times within 2019.

Committees of the Board of Directors

Audit Committee:

Name Surname	Title	Commencement of Duty
İlknur Gür URALCAN	Chairman of the Committee (Independent Member)	17.04.2019
Başar AY	Committee Member (Independent Member)	17.04.2019

Corporate Governance Committee:

Name Surname	Title	Commencement of Duty
Başar AY	Chairman of the Committee (Independent Member)	17.04.2019
Mehmet Abdullah Merih ERGİN	Committee Member (Independent Member)	17.04.2019
Erdinç KAZAK	Committee Member (Licensed Personnel)	17.04.2019

Early Detection of Risk Committee:

Name Surname	Title	Commencement of Duty
Mehmet Abdullah Merih ERGİN İlknur Gür URALCAN	Chairman of the Committee (Independent Member) Committee Member (Independent Member)	17.04.2019 17.04.2019
Firat DUMAN	Committee Member	17.04.2019

Duties and Working Principles of the Audit Committee

1. Authorization

- The Committee is formed and authorized by the Board of Directors.
- The resolutions of the Committee are in an advisory capacity to the Board of Directors and the decisions taken by the Board of Directors is ultimate in the related matters.
- All resources and support necessary for the Committee to perform its duties are provided by the Board of Directors.

2. Membership

- The Committee consists of at least two members.
- All members of the Committee are elected from among independent Board members.
- The Chairman and the Members of the Committee are determined by the Board of Directors and disclosed to the public.

3. Meeting and Reporting

- The Committee meets at least 4 times a year and at least once every three months.
- The quorum for meetings and resolutions is the absolute majority of the total number of Committee members.
- The decisions taken in the Committee meetings are written down, signed by the members of the Committee and kept regularly.
- Meetings may be held at the company headquarters or at any other location where Committee members can easily access.
- Meetings may also be held by using technological means if members cannot come together. The Committee submits reports containing the results of meetings and activities to the Board of Directors.

4. Duties and Responsibilities

Independent External Audit

- The Committee takes the necessary measures to ensure that the independent external audit is conducted effectively, adequately and transparently. In this context, the Committee oversees the selection of an independent audit firm, the preparation of independent audit contracts to initiate the independent audit process and the work of the independent audit firm at all stages.
- The independent audit firm and the services to be received by the Company are determined by the Audit Committee and submitted to the Board of Directors for approval.
- The Committee reviews the audit scope and audit approach proposed by independent external auditors, informs and advises the Board of Directors about the issues that restrict or limit its operations.
- The Committee ensures that any significant problems identified during or after the audits carried out by the independent external auditors and their suggestions regarding the elimination of these problems are reached and discussed in a timely manner.
- The Independent audit firm submits in writing to the Committee, pertinent aspects of the Company's accounting policy and practices, alternative options within the framework of implementation and public disclosure of accounting principles with the Turkish accounting standards, their possible consequences and their implementation recommendations and also important correspondence with the Company management.

Accounting System and Financial Reporting

- The Committee oversees the functioning and effectiveness of the accounting system.
- The Committee takes into account the views of the Company's responsible managers and independent auditors regarding the accuracy, conformity to the accounting principles followed by the Company, of the annual and interim financial statements to be disclosed to the public. The Committee notifies the Board of Directors in writing, together with its assessments.

Internal Control

- The Committee monitors the operation and effectiveness of the Company's internal control system. For this purpose, the Company reviews the work, organizational structure, duties and working principles of the internal audit unit and makes recommendations to the Board of Directors.
- Informs the Board of Directors about the issues that limit the work of the internal auditors and the efficiency of their activities and advises the Board on these issues.
- The Committee reviews and evaluates the internal audit report issued by the Company's internal audit unit. The Committee airs its opinions to the Board of Directors on the important issues in the internal audit report and on the warnings and recommendations regarding these issues.

Other Responsibilities

- The Committee reviews complaints from shareholders and stakeholders regarding the Company's accounting and internal control system and independent audit. It determines the methods and criteria to be followed so that such complaints and notifications reach the Committee within the framework of the confidentiality principle.
- The Committee also carries out other surveillance and monitoring activities requested by the Board of Directors.

- Performs other duties assigned/to be assigned to the committee by the CMB regulations and the Turkish Commercial Code. In fulfilling its duties, the Committee;
 - May invite the manager it deems necessary to its meetings to obtain his/her opinions.
 - Uses independent experts' opinions on the subjects it needs for its activities. The cost of the consultancy services required by the Committee is paid by the Company.
 - In order to ensure the effectiveness of its work, it may form sub-working groups consisting of people with sufficient experience and knowledge in internal audit, financial reporting and independent audit, to be elected from amongst its members and/or from the outside.

Corporate Governance Committee - Tasks and Working Principles

1. Authorization

- The Committee is formed and authorized by the Board of Directors. The duties of the Nomination and Remuneration Committee will be fulfilled by the Corporate Governance Committee within the framework of the following principles:
- The resolutions of the Committee are advisory to the Board of Directors and the Board of Directors is the final decision maker in related matters.
- All resources and support necessary for the Committee to fulfill its duties are provided by the Board of Directors.

2. Structure of the Committee

- The Committee consists of at least two members.
- The Chairman of the Committee is elected from among the independent Board members.
- In the event that the Committee consists of two members, both of them shall be appointed from among the non-executive members of the Board of Directors. If there are more than two members, then the majority of them shall be appointed from among the non-executive members of the Board of Directors
- The CEO / General Manager cannot take part in the committees.
- The Chairman and the members of the Committee shall be determined by the Board of Directors and disclosed to the public.
- Licensed staff

3. Meeting and Reporting

- Committees meet at least once a year, as often as necessary for the effectiveness of their work.
- The quorum for meetings and resolutions is the absolute majority of the total number of Committee members.
- The resolutions taken at the Committee meetings are written down, signed by the Committee members and kept regularly.
- Meetings may be held at the Company headquarters or at any other venue easily accessible by the Committee members.
- Meetings may also be held by using other technological means if members cannot come together. The Committee submits reports containing the results of the meetings and activities to the Board of Directors.

4. Duties and Responsibilities

4.1. Corporate Governance

- The Committee ensures the establishment and adoption of Corporate Governance Principles within the Company.
- The Committee determines whether the Corporate Governance Principles are applied or not, if not implemented, determines the rationale and conflicts of interest arising due to noncompliance with these principles and makes recommendations to the Board of Directors for improvement.
- The Committee oversees the work of the Investor Relations Unit. It advises the Board of Directors to maintain effective communication with the shareholders and to resolve any disputes that may arise.
- The Committee submits the transactions that are alleged to be illegal or unethical to the Company by the stakeholders to the Audit Committee and ensures the necessary coordination.
- The Committee carries out other activities that may be evaluated within the scope of Corporate Governance as requested by the Board of Directors.

4.2. Nomination

- The Committee establishes a transparent system for identifying, evaluating and training candidates for the Board of Directors and determining policies and strategies in this regard.
- The Committee makes regular assessments on the structure and efficiency of the Board of Directors and presents its recommendations to the Board of Directors on the possible amendments to these issues.
- The Committee determines and supervises the approaches, principles and practices regarding the performance evaluation and career planning of the members of the Board of Directors and senior executives.
- In the selection of the independent members of the Board of Directors, the Committee evaluates the proposals for candidates for independent membership, including from the management and the shareholders, by taking into consideration the candidate's independence criteria, and submits its assessment in a report to the Board of Directors for approval.
- ◆ In order to ensure the minimum number of independent members of the Board of Directors to be re-established if there is a drop in the membership of the Independent Board of Directors, the Committee shall make an assessment for the election of independent members to the vacant positions to serve until the first Annual General Meeting to be held. It submits the results of its assessment to the Board in writing.

4.3. Remuneration

- The Committee determines the suggestions of the members of the Board of Directors and senior executives regarding the remuneration principles by taking into consideration the long-term objectives of the Company.
- The Committee determines the criteria that can be used in remuneration in connection with the performance of the Company and the member.
- It submits its recommendations to the Board of Directors regarding the fees to be paid to the members of the Board of
- Directors and senior executives, taking into account the degree of fulfillment of the criteria. In fulfilling its duties, the Committee;
 - May invite the manager it deems necessary to its meetings to obtain his/her opinions.
 - Uses the opinions of independent experts on the subjects that are needed for its activities. The cost of the consultancy services required by the Committee shall be borne by the company.
 - In order to ensure the effectiveness of its work, may create sub-working groups composed of people with sufficient experience and knowledge to be chosen from among its members and/or from the outside.

Duties and Working Principles of the Committee for the Early Detection of Risk

1. Authorization

- The Committee is formed and authorized by the Board of Directors.
- The resolutions of the Committee are advisory to the Board of Directors and the Board of Directors is the final decision maker in related matters.
- All resources and support necessary for the Committee to fulfill its duties are provided by the Board of Directors.

2. Structure of the Committee

- The Committee consists of at least two members.
- The Chairman of the Committee is elected from among the independent Board members.
- In the event that the Committee consists of two members, both of them shall be appointed from among the non-executive members of the Board of Directors. If there are more than two members, then the majority of them shall be appointed from among the non-executive members of the Board of Directors
- The CEO / General Manager cannot take part in the committees.
- The Chairman and the members of the Committee shall be determined by the Board of Directors and disclosed to the public.

3. Meeting and Reporting

- The Committee convenes at least once a year, as often as necessary for the effectiveness of its activities. The quorum for meetings and resolutions is the absolute majority of the total number of Committee members.
- The resolutions taken at the Committee meetings are written down, signed by the Committee members and kept regularly.
- Meetings may be held at the Company headquarters or at any other venue easily accessible by the Committee members. Meetings may also be held by using other technological means if members cannot come together.
- The Committee submits the reports containing the meeting and activity results to the Board of Directors every two months. Such reporting should also be shared with the independent auditor.

4. Duties and Responsibilities

- The Committee conducts studies to ensure the early identification of risks that may endanger the existence, development and continuity of the Company, to implement the necessary measures regarding the identified risks and to manage the risk.
- The Committee reviews risk management systems at least once a year.
- The Committee collaborates with those responsible for coordinating corporate risk management, examines reports and if deemed necessary, meets with the related risk holders.
- In fulfilling its duties, the Committee;

• When deemed necessary, may request information, opinions and reports from the relevant units and may invite the relevant managers to its meetings to seek their opinions.

• Uses the opinions of independent experts on the subjects that are needed for their activities. The cost of the consultancy services required by the Committee shall be borne by the company.

• In order to ensure the effectiveness of its work, may create sub-working groups composed of people with sufficient experience and knowledge to be chosen from among its members and/or from the outside.

Summary of the 2019 Subsidiary Company Report Prepared By the Board of Directors of Aksa Akrilik Kimya Sanayii A.Ş. Pursuant to Article 199 of the Turkish Commercial

Pursuant to Article 199 of the Turkish Commercial Code No. 6102, which came into force on July 1, 2012, the Board of Directors of Aksa is obliged to prepare a report within the first three months of the fiscal year about the relations of the Company with its controlling shareholder and the subsidiaries of the controlling shareholder, and to include the conclusion part of this report in the annual report. The necessary explanations on related party transactions made by Aksa are provided in footnote No. 27 of the financial report. It is stated in the Commitment report prepared by the Board of Directors of Aksa that, "An appropriate counter action was taken in all transactions made in 2019 by Aksa with its controlling shareholders or subsidiaries, according to the circumstances known by us at the time the transaction was made or the measure was taken or avoided, and any measure that was taken or avoided didn't cause any damage to the Company, and in this context, it is concluded that no damage that would require compensation was encountered".

Targets and Actuals

Our Company's expectations for the end of 2019 and the evaluations of realizations at the end of 2019 are as follows.

	Target (USD million)	Actual (USD million)
Turnover	650-700	643
Investment	35-40	31

	Target (%)	Actual (%)
EBITDA Margin	15-17	16
Capacity Utilization Rate	80	77

Statement of Responsibility

STATEMENT OF RESPONSIBILITY AS PER ARTICLE 9 OF THE CAPITAL MARKETS BOARD COMMUNIQUE SERIAL: II-14.1 ON PRINCIPLES REGARDING FINANCIAL REPORTING IN CAPITAL MARKETS

UPON THE APPROVAL OF THE ANNUAL REPORT, THE BOARD OF DIRECTORS'; DECISION DATE: 04.03.2020 DECISION NUMBER: 2020/11

We hereby declare that,

The 2019 annual report, which was prepared pursuant to the provisions of the Capital Markets Board's (CMB) Communiqué Serial: II-14.1 on "Principles Regarding Financial Reporting in Capital Markets" ("Communiqué"), and in compliance with the format and content specified by the CMB and the relevant legislations;

- ♦ Was examined by our side;
- Did not include any explanation contrary to the facts with respect to important matters or any gaps that could be misleading as of the date when the explanation was made, to the extent of the information we have, as per our duty and responsibility within the Company;
- To the extent of the information we have, as per our duty and responsibility within the Company, the Annual Report, which was prepared in accordance with the relevant Communiqué, solely reflects the truth regarding the development and performance of the business; and along with those under the scope of consolidation, reflects the truth regarding the Company's financial status, together with the significant risks and uncertainties it faces, and that we are liable for the statement made.

ilknur Gür Uralcan Chairman of the Committee **Başar Ay** Member of the Audit Committee **Erdinç Kazak** Director of Financial Audit Affairs

Dividend Distribution Proposal

Dear Shareholders.

We are presenting our activity data and financial tables for 2019.

In line with our dividend distribution policy, the distributable profit of our Company for 2019 is as below and will be submitted for the approval of the General Assembly.

The net period profit appearing on the consolidated financial statements drawn up within the framework of the provisions of Communiqué No. 14.1, Series II, of the Capital Markets Board is TL 277,681,617.00. The net profit for the period, based on the financial statements prepared in accordance with the provisions of Tax Procedure Law, stands at TL 252.215.125.58.

Out of the TL 277,681,617.00 net profit for the period included in the consolidated financial statements established within the framework of the provisions of the Capital Market Board's Communiqué Serial: II, No: 14.1;

- Within the framework of Article 519 of the Turkish Commercial Code and Article 25 of the Articles of Association of our Company, the amount of TL 12,610,756.28-TL corre-sponding to 5% of the net profit for the period in the amount of 252,215,125.58-TL in our legal records, is proposed to be set aside as the First Legal Reserves Fund.
- ♦ The first dividend of TL 16,187,500.00 (the gross dividend amount corresponding to a nominal share of TL 1.00 is TL 0.05 and the gross rate of dividend is 5%), which corresponds to 5% of the Company's total paid capital of TL 323,750,000.00, be distributed to our shareholders in cash within the framework of Article 25 of the Company's Articles of Association.
- Of the remaining TL 248,883,360.72, TL 223,387,500.00 (the gross dividend amount corresponding to a nominal share of TL 1.00 is TL 0.69 and the gross rate of dividend is 69.00%) be distributed to shareholders as second dividend in accordance with Article 25 of the Company's Articles of Association,
- ◆ Allocating a General Legal Reserve of TL 22,338,750.00 for the distributed second dividend,
- It was decided that the remaining amount would be retained as Extraordinary Reserves.
- ◆ The total of 1st and 2nd dividends to be distributed to our shareholders is equal to TRY 239,575,000.00. (The dividend amount contributing to shares with a nominal value of TRY 1.00 is equal to gross TRY 0.74, and the dividend gross share is equal to 74.00%.)
- Distribution of dividend amounts in cash shall take place on April 7, 2020.

We submit the profit distribution proposal for the approval of the General Assembly regarding:

Esteemed shareholders, we offer our best regards with the hope that the coming years will bring happy and successful days to our country and to our Company.

The Board of Directors

Decision Date	: 04.03.2020
Decision Number	: 2020/11

Members of the Board of Directors of AKSA AKRILIK KIMYA SANAYII ANONIM ŞIRKETİ took the following decision in compliance with Article 390/4 of the Turkish Commercial Code:

The Annual Reports, the Corporate Governance Compliance Report and the Corporate Governance Information Form of the Company for the year 2019 that were handed over with the report No. 2020/04 and dated 04.03.2020 of the Audit committee be approved and published on the Public Disclosure Platform (KAP).

BOARD OF DIRECTORS

Raif Ali DİNÇKÖK Chairman of the Board



Nilüfer DİNCKÖK CİFTCİ Board Member



Ahmet Cemal DÖRDÜNCÜ Board Member



İlknur Gür Uralcan Independent Board Member



Mehmet Ali BERKMAN Vice Chairman of the Board

Alize DİNCKÖK Board Member



Basar AY Independent Board Member



Attachments

Aksa Akrilik Kimya Sanayii A.Ş. Convenience Translation into English of Consolidated Financial Statements at 31 December 2019

Consolidated Statements of Financial Position at 31 December 2019 and 2018

(Amounts expressed in thousands of Turkish Lira ("TL") unless otherwise indicated.)

	Notes	31 December 2019 USD ^(*)	Audited 31 December 2019 TL	Auditea 31 December 2018 TL
ASSETS				
Current assets		366,950	2,179,759	2,448,122
Cash and cash equivalents Trade receivables	4	106,914	635,091	837,838
- Trade receivables due from third parties	8	78,631	467,086	624,081
- Trade receivables due from related parties Other receivables	27	42,767	254,046	296,127
- Other receivables due from related parties	27	2,330	13,843	24,678
- Other receivables due from third parties	9	372	2,211	2,242
Derivative financial assets	18	54	323	1,418
Inventories	10	113,178	672,302	485,190
Prepayments	17	4,811	28,578	8,291
Other current assets	17	17,891	106,279	168,257
Non-current assets		338,063	2,008,162	1,740,505
Financial investments	5	3,396	20,173	
Trade receivables				
- Trade receivables due from third parties	8	21,886	130,005	
Derivative financial assets	18	54	323	1,855
Investments accounted for using equity method	6	50,982	302,846	286,658
Investment property	11	7,301	43,371	44,633
Property, plant and equipment	13	233,983	1,389,903	1,328,532
Right-of-use assets	12	2,492	14,804	
Intangible assets	4.4	1.000	5.000	F 0.00
- Goodwill	14	1,008	5,989	5,989
- Other intangible assets Prepayments	14 17	12,189 4,771	72,406 28,342	64,753 8,087
TOTAL ASSETS	1	705,013	4,187,921	4,188,627

^(*) United States Dollar ("USD") amounts presented above have been translated from Turkish Lira ("TL") for convenience purposes only, at the official TL bid rate announced by the Central Bank of the Republic of Turkey ("CBRT") at 31 December 2019, and therefore do not form part of these consolidated financial statements (Note 2.5).

These consolidated financial statements at 31 December 2019 have been reviewed by the Audit Committee and approved for issue by the Board of Directors on 14 February 2020.

The accompanying notes form an integral part of these consolidated financial statements.

Consolidated Statements of Financial Position at 31 December 2019 and 2018 (Amounts expressed in thousands of Turkish Lira ("TL") unless otherwise indicated.)

	Notes	31 December 2019 USD ^(*)	Audited 31 December 2019 TL	Audited 31 December 2018 TL
Current liabilities		348,742	2,071,596	2,057,250
Current borrowings	7	144,003	855,406	984,376
Current proportion of non-current borrowings				
- Bank credits - Lease pavables	7 7	36,668	217,816	271,424
Trade payables	1	372	2,207	-
- Trade payables to third parties	8	147,764	877,748	721,593
- Trade payables to related parties	27	6,461	38,380	52,307
Employee benefits obligations	16	685	4,072	3,415
Other payables	0	200	1 100	1 0 2 5
- Other payables to third parties Deferred income	9 17	200 9,220	1,186 54,766	1,035 6,170
Current tax liabilities	25	1,043	6,198	7,796
Current provisions	20	2,010	0)100	,,,,,,,,,,,,,,,,,,,,,,,,,,,,,,,,,,,,,,,
- Current provisions				
for employee benefits	16	2,206	13,103	7,720
- Other current provisions	15	120	714	1,414
Non-current liabilities		97,826	581,105	683,895
Long-term borrowings				
- Bank credits	7	85,078	505,382	645,058
- Lease payables	7	2,252	13,378	
Non-current provisions				
- Non-current provisions for employee				
benefits Deferred tax liabilities	16 25	5,182	30,780	22,179
Other long term liabilities	17	3,072 2,242	18,247 13,318	16,658
Total liabilities		446,568	2,652,701	2,741,145
EQUITY		258,446	1,535,220	1,447,482
Equity attributable to owners of parent		258,446	1,535,220	1,447,482
		230,440	1,555,220	1,447,402
Issued capital	19	31,144	185,000	185,000
Inflation adjustments on capital	19	32,857	195,175	195,175
Repurchased Shares Share premium	19	(5,742) 7	(34,106) 44	(31,464) 44
Other accumulated comprehensive income / (loss)		1	44	44
that will not be reclassified in profit and loss				
- Gains / (losses) on remeasurements of				
defined benefit plans		(1,840)	(10,930)	(4,546)
- Other investments accounted through				
equity method profit or loss from		106	2 400	2.450
comprehensive income of non-classified shares Other comprehensive income / (loss) that		406	2,409	2,459
will be reclassified in profit and loss				
- Exchange differences on translation		50,652	300,883	258,664
- Reserve of gains or losses on hedge		(3,095)	(18,384)	-
Restricted reserves appropriated from profits		30,275	179,838	160,293
Prior years' profits or losses Current period net profit or loss		77,036 46,746	457,609 277.682	457,561 224,296
		40,740	277,002	224,290
Manager and a IP and a transfer				
Non-controlling interests		-	-	-

^(*) USD amounts presented above have been translated from Turkish Lira ("TL") for convenience purposes only, at the official TL bid rate announced by the CBRT at 31 December 2019, and therefore do not form part of these consolidated financial statements (Note 2.5).

The accompanying notes form an integral part of these consolidated financial statements.

Consolidated Statements of Profit or Loss and Other Comprehensive Income for the Years Ended 31 December 2019 and 2018

(Amounts expressed in thousands of Turkish Lira ("TL") unless otherwise indicated.)

Profit or loss	Note	es 2019 USD ^(*)	Audited 2019 TL	Audited 2019 TL
Revenue	20	642,915	3,645,900	3,537,548
Cost of sales (-)	20, 21	(533,590)	(3,025,933)	(2,916,366)
Gross profit / (loss)		109,324	619,967	621,182
General administrative expenses	21	(10,490)	(59,486)	(65,595)
Marketing expenses	21	(15,978)	(90,610)	(88,835)
Research and development expense	21	(1,335)	(7,568)	(4,855)
Other income from operating activities	22	36,229	205,453	539,157
Other expenses from operating activities	22	(30,272)	(171,670)	(469,335)
Profit / (loss) from operating activities		87,479	496,086	531,719
Income from investment activities	23	1,231	6.980	16.881
Share of profit / (loss) from investments	23	1,231	0.980	10.001
accounted for using equity method	6	(3,348)	(18,986)	(11,467)
Profit/ (loss) before financing income/ (expense)		85,362	484,080	537,133
Finance income	24	49,594	281,240	874,123
Finance cost	24	(73,669)	(417,768)	(1,154,681)
Profit/ (loss) from continuing operations, before tax		61,287	347,552	256,575
Tax (expense)/income, continuing operations				
- Current period tax (expense) / income	25	(10,822)	(61,369)	(35,736)
- Deferred tax (expense) / income	25	(1,499)	(8,501)	3,457
Profit / (loss)		48,966	277,682	224,296
Profit/ (loss), attributable to:				
Owners of parent		48,966	277,682	224,296
Non-controlling interests		-	-	
		48,966	277,682	224,296
Basic earnings/ (loss) per share for owners of				
parent (Kr)	2	0.26	1.50	1.21

^(*) USD amounts presented above have been translated from TL for convenience purposes only, at the USD average CBRT bid rates for the year ended 31 December 2019, and therefore do not form part of these consolidated financial statements (Note 2.5).

The accompanying notes form an integral part of these consolidated financial statements.

Consolidated Statements of Profit or Loss and Other Comprehensive Income for the Years Ended 31 December 2019 and 2018

(Amounts expressed in thousands of Turkish Lira ("TL") unless otherwise indicated.)

Profit or loss	Notes	2019 USD ^(*)	Audited 2019 TL	Audited 2019 TL
Other comprehensive income / (loss)				
Other comprehensive income that will not be reclassified to profit or loss				
Gains / (losses) on remeasurements of				
defined benefit plans	16	(1,407)	(7,980)	1,978
Investments accounted through equity method profit				,
or loss from comprehensive income of				
non-classified shares				
Gains/losses measurements of defined benefit plans				
of investments accounted through equity method				
Taxes relating to components of other comprehensive	6	(9)	(50)	2,459
income that will not be reclassified to profit or loss	25	281	1,596	(396)
Other comprehensive income that will be				
reclassified to profit or loss				
Other comprehensive income/(expense) for cash flow hedges		(4,156)	(23,569)	
Exchange differences on translation		7,445	42,219	- 81,690
Taxes relating to components of other comprehensive		7,445	42,213	81,050
income that will be reclassified to profit or loss		914	5,185	-
			-,	
Total comprehensive income / (loss)		52,035	295,083	310,027
Total comprehensive income / (loss) attributable to:				
Owners of parent		52,035	295,083	310,027
Non-controlling interests			-	-
		52,035	295,083	310,027

^(*) USD amounts presented above have been translated from TL for convenience purposes only, at the USD average CBRT bid rates for the year ended 31 December 2019, and therefore do not form part of these consolidated financial statements (Note 2.5).

Consolidated Statements of Changes in Equity for the Years Ended 31 December 2019 and 2018

(Amounts expressed in thousands of Turkish Lira ("TL") unless otherwise indicated.)

	-											-		
		Inflation adjustments on capital	Repurchased Shares		Reserve of gains or losses on hedge ⁽ⁱ⁾	Restricted reserves appropriated from profits	Income from investments accounted for using equity metgod ²³	Exchange differences on translation ⁽¹⁾	Gains/ (losses) on remeasurements of defined benefit plans ^{to}	Prior years' profits or losses				Total equity
1 January 2018	185,000	195,175		44		140,498		176,974	(6,128)	389,585	294,971	1,376,119		1,376,119
Repurchased Shares Transfers Dividend paid Total comprehensive income/(loss)			(31,464) - -			- 19,795 -	- - 2,459	- - - 81,690	- - 1,582	- 275,176 (207,200)	- (294,971) - 224,296	(31,464) - (207,200) 310,027		(31,464) - (207,200) 310,027
31 December 2018	185,000	195,175	(31,464)	44		160,293	2,459	258,664	(4,546)	457,561	224,296	1,447,482		1,447,482
					Ä	ttributable t	Attributable to equity holders of the parent	ers of the par	ent					
					Reserve of gains or losses on hedge ⁽¹⁾		Income from investments accounted for using equity metgod ²³	Exchange differences on translation ⁽¹⁾	Gains/ (losses) on remeasurements of defined benefit plans ⁽²⁾	Prior years' profits or losses			Non- controlling interests	Total equity
1 January 2019	185,000	195,175	(31,464)	44		160,293	2,459	258,664	(4,546)	457,561	224,296	1,447,482		1,447,482
Repurchased Shares Transfers Dividend paid			(6,563) - 3,921			- 19,545 -				- 204,751 (204,703)	- (224,296) -	(6,563) - (200,782)		(6,563) - (200,782)
income/(loss)					(18,384)		(50)	42,219	(6,384)		277,682	295,083		295,083
31 December 2019 185,000 195,175 (1) Items to be reclassified to profit and loss (1) Items to be reclassified to profit and loss (1) Items to be reclassified to profit and loss	185,000 ied to profit	195,175 : and loss	(34,106)	44	(18,384)	179,838	2,409	300,883	(10,930)	457,609	277,682	1,535,220		1,535,220

Consolidated Statements of Cash Flows for the Years Ended 31 December 2019 and 2018

(Amounts expressed in thousands of Turkish Lira ("TL") unless otherwise indicated.)

	Notes	2019 USD ^(*)	2019 TL	2018 TL
A. Cash Flows From/ (Used in) Operating Activities		115,814	656,766	281,525
Profit/ (loss)		48,966	277,682	224,296
Adjustments to reconcile Profit/ (loss):		56,128	318,293	268,480
Adjustments for depreciation and amortization expense Adjustments for impairment loss/ (reversal of impairment loss)	21	19,626 3,749	111,298 21,263	89,829 11.013
Adjustments for provisions		755	4,283	5,876
Adjustments for interest (income)/expense Adjustments for unrealised foreign exchange losses/ (gains)	24	6,277 10,433	35,598 59,163	5,663 123,191
Adjustments for undistributed profits of investments	c	,	,	,
accounted for using equity method Adjustments for tax (income)/expenses	6 25	3,348 12,321	18,986 69,870	11,467 32.279
Adjustments for losses/ (gains) on disposal of non-current assets	20	(451)	(2,556)	(9,831)
Other adjustments to reconcile profit/ (loss)		68	388	(1,007)
Changes in working capital		4,912	27,854	(254,269)
Adjustments for decrease (increase) in inventories		(31,437)	(178,273)	(71,341)
Adjustments for decrease (increase) in trade accounts receivable Adjustments for decrease (increase) in other receivables related with operations		9,235 2,186	52,373 12,395	(223,568) 96,455
Adjustments for increase (decrease) in trade payable		23,072	130,838	56,007
Adjustments for increase (decrease) in other operating payables		27	151	432
Other adjustments for other increase (decrease) in working capital		1,829	10,370	(112,254)
Cash flows from/ (used in) operating activities		110,005	623,829	238,507
Interest paid	22	(2,148)	(12,183)	(13,617)
Interest received	22	5,522	31,316	31,099
Payments related with provisions for employee benefits Income taxes refund/ (paid)	16	(646) 3,080	(3,662) 17,466	(5,897) 31,433
		,	,	,
B. Cash Flows From/ (Used in) Investing Activities		(30,295)	(171,800)	<u>(357,923)</u>
Proceeds from sales of property, plant, equipment and intangible assets		569	3,227	15,591
Purchase of property, plant, equipment and intangible assets Cash outflows from participation (profit) share and other financial instruments		(27,337) (3,527)	(155,027) (20.000)	(373,514)
C. Cash Flows From/(Used in) Financing Activities		(121,622)	(689,705)	346,599
Payments to acquire entity's shares	19	(1,157)	(6,563)	(31,464)
Proceeds from borrowings		221,453	1,255,834	1,824,268
Repayments of borrowings Dividends paid	19	(296,721) (35,406)	(1,682,673) (200,782)	(1,219,986) (207,200)
Payments of lease liabilities	15	(311)	(1,765)	(207,200)
Interest received		6,704	38,017	42,541
Interest paid		(16,183)	(91,773)	(61,560)
Net increase/(decrease) in cash and cash equivalents				
before effect of exchange rate changes		(36,104)	(204,739)	270,201
D. Effect of exchange rate changes on cash and cash equivalents		887	5,031	5,727
Net increase/(decrease) in cash and cash equivalents		(35,216)	(199,708)	275,928
E. Cash and Cash Equivalents at the Beginning of the Period	4	147,197	834,738	558,810
Cash and cash equivalents at the end of period	4	111.981	635,030	834,738
such and such equivalence at the end of period		11,701	033,030	034,730

^(*) US Dollar "USD" amounts presented above have been translated from TL for convenience purposes only, at the USD average CBRT bid rates for the year ended 31 December 2019, and therefore do not form part of these consolidated financial statements (Note 2.5).

The accompanying notes form an integral part of these consolidated financial statements.

Ъ

50

The

OSS and ofit g 2

0

Ŧ

(Amounts expressed in thousands of Turkish Lira ("TL") unless otherwise indicated.)

NOTE 1 - ORGANISATION AND NATURE OF OPERATIONS

Aksa Akrilik Kimya Sanayii A.Ş. ("Aksa" or the "Company") was established on 21 November 1968 and registered in Turkev.

Aksa and its subsidiaries (together referred to as the "Group") have the following main activities; manufacturing of textile, chemical and other industrial products and all kinds of raw materials, auxiliary materials and intermediate substances, artificial, synthetic and natural fibers, carbon fibers, filament and polymers, and any equipment, machinery or spare parts used in the production, processing or storage of these, importing exporting, establishment of domestic, foreign and international branches, marketing and trading, establishment and start-up and rental of energy generation plant, electricity generation and sale of generated electricity or capacity to customers rental of real estate.

Aksa is registered with the Capital Markets Board ("CMB") and its shares have been guoted in the Borsa İstanbul A.S. ("BIST") since 1986. As of 31 December 2019, the principal shareholders and their respective shareholding rates in the Company are as follows:

	%
Akkök Holding A.Ş. ("Akkök Holding") Emniyet Ticaret ve Sanayi A.Ş. Other ^(*)	39.59 18.72 41.69
Total	100.00

Total

(*) As of 31 December 2019, 37.68% of the Aksa shares are traded on BIST and 1.99% of the shares are owned by the Company in the scope of share repurchase program. (Note 19).

Akkök Holding, which is the main shareholder of the Company, is controlled by Dinckök family members. As of December 31, 2019, the number of employees is 1,216 (2018: 1,231).

The address of the registered office of the Company is as follows:

Merkez Mahallesi Yalova Kocaeli Yolu Cad. No:34 PK 114 77602 Tasköprü Çiftlikköy - Yalova

Main operations of the Group are in Turkey and for the purpose of segment reporting, the operations are summarized in three operational segments as fibers, energy and other (Note 3):

- Fibers
- Energy
- Other

The Company has the following subsidiaries and joint venture. Country, nature of operations and segmental information of these companies are as follows:

Subsidiaries	Country	Nature of business	Segment
Aksa Egypt Acrylic Fiber Industry SAE ("Aksa Egypt")	Egypt	Textile	Fiber
Joint ventures		Country	Nature of business
DowAksa Advanced Composites Holdings BV	("DowAksa Holdings")	Holland	Investment

Notes to the Consolidated Financial Statements for the Year Ended 31 December 2019 (Amounts expressed in thousands of Turkish Lira ("TL") unless otherwise indicated.)

NOTE 2 - BASIS OF PRESENTATION OF FINANCIAL STATEMENTS

2.1 Basis of preparation

2.1.1 Financial Reporting Standards Applied

The Company and its subsidiary established in Turkey, prepares their legal books in accordance with the Turkish Commercial Code No. 6102 ("TCC"), tax legislation, and the Uniform Chart of Accounts issued by the Ministry of Finance. Subsidiaries, Joint Ventures and Affiliates operating in foreign countries prepare their legal financial statements in accordance with the laws and regulations applicable in the countries in which they operate.

The companies in Turkey are subject to independent audit, prepares their financial statements in accordance with TCC and accounting standards enforced by Public Oversight Accounting and Auditing Standards Board ("POA"). The accompanying consolidated financial statements has been prepared according to Turkey Accounting Standards ("TAS") enforced by POA. TAS; Turkey Accounting Standards and Turkey Financial Reporting Standards supplement made in relation to this area with the name of the published accounting standards and review of and published by POA and exceptional other standards, it consists of reviews and other regulations.

Financial statements and footnotes are presented in accordance with the "2019 TAS Taxonomy" announced by the POA with the principle decision dated June 7, 2019.

The consolidated financial statements are based on legal records and has been expressed in Turkish Lira ("TL"), according to Turkey Accounting Standards issued by the POA is subjected to a number of adjustments and reclassifications to be able to properly submit the status of the Group are prepared. These adjustments generally include deferred taxes, severance pay, separation of tangible fixed assets depreciation and intangible asset redemptions according to their economic lives and prognosis, provisioning practices and hedge accounting practices.

Consolidated financial statements have been prepared on the basis of historical cost. Historical cost value is the value of the costs incurred during the acquisition or creation of the asset. This value consists of the price paid to acquire and create the asset plus transaction costs. When an obligation is incurred or an obligation is taken over, the historical cost of that obligation is the value of the value received to bear or take on the obligation minus the transaction costs.

Currency and Financial Statements Presentation Currency

Each item in the financial statements of the companies within the Group is accounted by using the currency of the primary economic environment in which the company operates ('functional currency'). The consolidated financial statements are presented in TL which is functional currency of Aksa as parent company.

The new standards, amendments and interpretations

The accounting policies adopted in preparation of the consolidated financial statements as at December 31, 2019 are consistent with those of the previous financial year, except for the adoption of new and amended TFRS and TFRIC interpretations effective as of January 1, 2019. The effects of these standards and interpretations on the Group's financial position and performance have been disclosed in the related paragraphs.

Notes to the Consolidated Financial Statements for the Year Ended 31 December 2019 (Amounts expressed in thousands of Turkish Lira ("TL") unless otherwise indicated.)

a) Amendments in TFRS which affect the reported amounts and notes in consolidated financial statements

TFRS 16 Leases

In April 2018, POA has published a new standard, TFRS 16 'Leases'. The new standard brings most leases onbalance sheet for lessees under a single model, eliminating the distinction between operating and finance leases. Lessor accounting however remains largely unchanged and the distinction between operating and finance leases is retained. TFRS 16 supersedes TAS 17 'Leases' and related interpretations and is effective for periods beginning on or after January 1, 2019, with earlier adoption permitted.

Lessees have recognition exemptions to applying this standard in case of short-term leases (i.e., leases with a lease term of 12 months or less) and leases of 'low-value' assets (e.g., personal computers, office equipment, etc.). At the commencement date of a lease, a lessee measures the lease liability at the present value of the lease payments that are not paid at that date (i.e., the lease liability), at the same date recognises an asset representing the right to use the underlying asset (i.e., the right-of-use asset) and depreciates it during the lease term. The lease payments shall be discounted using the interest rate implicit in the lease, if that rate can be readily determined. If that rate cannot be readily determined, the lessee shall use the lessee's incremental borrowing rate. Lessees are required to recognise the interest expense on the lease liability and the depreciation expense on the right-of-use asset separately.

Lessees are required to remeasure the lease liability upon the occurrence of certain events (e.g. a change in the lease term, a change in future lease payments resulting from a change in an index or rate used to determine those payments). Under these circumstances, the lessee recognises the amount of the remeasurement of the lease liability as an adjustment to the right-of-use asset.

Transition to TFRS 16:

The Group adopted TFRS 16 using the modified retrospective approach. The Group elected to apply the standard to contracts that were previously identified as leases applying TAS 17 and TFRIC 4. The Group therefore did not apply the standard to contracts that were not previously identified as containing a lease applying TAS 17 and TFRIC 4.

The Group elected to use the exemptions applicable to the standard on lease contracts for which the lease terms ends within 12 months as of the date of initial application and lease contracts for which the underlying asset is of low value. The Group has leases of certain office equipment (i.e., printing and photocopying machines) that are considered of low value.

Impact on the consolidated statement of financial position increase/decrease as at 1 January 2019:

Assets (TL)	
Property, plant and equipment (right-of-use assets) Prepaid expenses	13,639 (39)
Liabilities (TL)	
Lease liabilities	13.600

Notes to the Consolidated Financial Statements for the Year Ended 31 December 2019

(Amounts expressed in thousands of Turkish Lira ("TL") unless otherwise indicated.)

The standard is applied for annual periods beginning on or after January 1, 2019. As of 31 December 2019, the effects of the mentioned standard on the financial position and performance of the Group are explained below:

	Before the change	Effects of the new standard	After the change
		()	
Prepaid expenses - short term	28,640	(62)	28,578
Right-of-use assets	-	14,804	14,804
Lease payables			
- Short term	-	2,207	2,207
Lease payables			
- Long term	-	13,378	13,378
Cost of sales (-)	(3,028,870)	2,804	(3,025,933)
General and administrative expenses (-)	(59,702)	216	(59,486)
Marketing expenses (-)	(90,624)	14	(90,610)
Financing expenses (-)	(413,891)	(3,877)	(417,768)
Net profit for the period	278,525	(843)	277,682

The new standards in effect as of 31 December 2019 and amendments and interpretations to existing previous standards:

Amendments to TAS 28 "Investments in Associates and Joint Ventures" (Amendments)

In December 2017, POA issued amendments to TAS 28 Investments in Associates and Joint Ventures. The amendments clarify that a company applies TFRS 9 Financial Instruments to long-term interests in an associate or joint venture that form part of the net investment in the associate or joint venture.

TFRS 9 Financial Instruments excludes interests in associates and joint ventures accounted for in accordance with TAS 28 Investments in Associates and Joint Ventures. In this amendment, POA clarified that the exclusion in TFRS 9 applies only to interests a company accounts for using the equity method. A company applies TFRS 9 to other interests in associates and joint ventures, including long-term interests to which the equity method is not applied and that, in substance, form part of the net investment in those associates and joint ventures. These amendments are applied for annual periods beginning on or after 1 January 2019. The amendments did not have a significant impact on the financial position or performance of the Group.

TFRIC 23 Uncertainty over Income Tax Treatments

The interpretation clarifies how to apply the recognition and measurement requirements in "TAS 12 Income Taxes" when there is uncertainty over income tax treatments.

When there is uncertainty over income tax treatments, the interpretation addresses:

(a) whether an entity considers uncertain tax treatments separately;

(b) the assumptions an entity makes about the examination of tax treatments by taxation authorities;(c) how an entity determines taxable profit (tax loss), tax bases, unused tax losses, unused tax credits and tax rates; and(d) how an entity considers changes in facts and circumstances.

Notes to the Consolidated Financial Statements

for the Year Ended 31 December 2019

(Amounts expressed in thousands of Turkish Lira ("TL") unless otherwise indicated.)

The interpretation is effective for annual reporting periods beginning on or after 1 January 2019. The interpretation did not have a significant impact on the financial position or performance of the Group.

Annual Improvements - 2015-2017 Cycle

In January 2019, POA issued Annual Improvements to TFRS Standards 2015–2017 Cycle, amending the following standards:

- TFRS 3 Business Combinations and TFRS 11 Joint Arrangements - The amendments to TFRS 3 clarify that when an entity obtains control of a business that is a joint operation, it remeasures previously held interests in that business. The amendments to TFRS 11 clarify that when an entity obtains joint control of a business that is a joint operation, the entity does not remeasure previously held interests in that business.

- TAS 12 Income Taxes - The amendments clarify that all income tax consequences of dividends (i.e. distribution of profits) should be recognised in profit or loss, regardless of how the tax arises.

- TAS 23 Borrowing Costs - The amendments clarify that if any specific borrowing remains outstanding after the related asset is ready for its intended use or sale, that borrowing becomes part of the funds that an entity borrows generally when calculating the capitalisation rate on general borrowings.

The amendments are effective from annual periods beginning on or after 1 January 2019. The amendments did not have a significant impact on the financial position or performance of the Group.

Plan Amendment, Curtailment or Settlement" (Amendments to TAS 19)

In January 2019, the POA published Amendments to TAS 19 "Plan Amendment, Curtailment or Settlement" The amendments require entities to use updated actuarial assumptions to determine current service cost and net interest for the remainder of the annual reporting period after a plan amendment, curtailment or settlement occurs. These amendments are applied for annual periods beginning on or after 1 January 2019. The amendments did not have a significant impact on the financial position or performance of the Group.

Prepayment Features with Negative Compensation (Amendments to TFRS 9)

The POA issued minor amendments to TFRS 9 Financial Instruments to enable companies to measure some prepayable financial assets at amortised cost.

Applying TFRS 9, a company would measure a financial asset with so-called negative compensation at fair value through profit or loss. Applying the amendments, if a specific condition is met, entities will be able to measure at amortised cost some prepayable financial assets with so-called negative compensation. These amendments are applied for annual periods beginning on or after 1 January 2019. The amendments did not have a significant impact on the financial position or performance of the Group.

c) Standards and amendments issued as of 31 December 2019 but not yet effective

TFRS 10 and TAS 28: Sale or Contribution of Assets between an Investor and its Associate or Joint Venture (Amendments)

In December 2017, POA postponed the effective date of this amendment indefinitely pending the outcome of its research project on the equity method of accounting. Early application of the amendments is still permitted. The Group will wait until the final amendment to assess the impacts of the changes.

Notes to the Consolidated Financial Statements for the Year Ended 31 December 2019

(Amounts expressed in thousands of Turkish Lira ("TL") unless otherwise indicated.)

TFRS 17 - The new Standard for insurance contracts

The PAO issued TFRS 17 in February 2019, a comprehensive new accounting standard for insurance contracts covering recognition and measurement, presentation and disclosure. TFRS 17 model combines a current balance sheet measurement of insurance contract liabilities with the recognition of profit over the period that services are provided. TFRS 17 will be applied for annual periods starting on or after January 1, 2021. Early application is permitted. It will not have an impact on the financial position or performance of the Group.

Definition of a Business (Amendments to TFRS 3)

In October 2018, the IASB issued amendments to the definition of a business in TFRS 3 Business Combinations. The amendments are intended to assist entities to determine whether a transaction should be accounted for as a business combination or as an asset acquisition.

The amendments:

- clarify the minimum requirements for a business;
- remove the assessment of whether market participants are capable of replacing any missing elements;
- add guidance to help entities assess whether an acquired process is substantive;
- narrow the definitions of a business and of outputs; and
- introduce an optional fair value concentration test.

The amendments to TFRS 3 are effective for annual reporting periods beginning on or after 1 January 2020 and apply prospectively. Earlier application is permitted. The Group expects no significant impact on its balance sheet and equity.

Definition of Materiality (Amendments to TAS 1 and TAS 8)

In October 2018, the IASB issued amendments to IAS 1 Presentation of Financial Statements and IAS 8 Accounting Policies, Changes in Accounting Estimates and Errors to align the definition of 'material' across the standards and to clarify certain aspects of the definition. The new definition states that, 'Information is material if omitting, misstating or obscuring it could reasonably be expected to influence decisions that the primary users of general purpose financial statements make on the basis of those financial statements, which provide financial information about a specific reporting entity. The amendments clarify that materiality will depend on the nature or magnitude of information, or both. An entity will need to assess whether the information, either individually or in combination with other information, is material in the context of the financial statements.

The amendments to TAS 1 and TAS 8 are required to be applied for annual periods beginning on or after 1 January 2020. The amendments must be applied prospectively and earlier application is permitted. The Group is in the process of assessing the impact of the amendments on financial position or performance of the Group.

Notes to the Consolidated Financial Statements for the Year Ended 31 December 2019 (Amounts expressed in thousands of Turkish Lira ("TL") unless otherwise indicated.)

Amendments to TFRS 9, TAS 39 and TFRS 7- Interest Rate Benchmark Reform

The amendments issued to TFRS 9 and TAS 39 which are effective for periods beginning on or after January 1, 2020 provide certain reliefs for 4 fundamental matters in connection with interest rate benchmark reform. These reliefs are related to hedge accounting as follows:

- Highly probable requirement
- Prospective Assessments
- Retrospective Assessments
- Separately identifiable risk components

Reliefs used as a result of amendments in TFRS 9 and TAS 39 is aimed to be disclosed in financial statements based on the amendments made in TFRS 7. The Group expects no significant impact on its balance sheet and equity.

Amendments to TAS 1- Classification of Liabilities as Current and Non-Current Liabilities

On January 23, 2020, the IASB issued amendments to IAS 1 Presentation of Financial Statements. The amendments issued to IAS 1 which are effective for periods beginning on or after 1 January 2022, clarify the criteria for the classification of a liability as either current or non-current. Amendments must be applied retrospectively in accordance with IAS 8 Accounting Policies, Changes in Accounting Estimates and Errors. Early application is permitted. The amendment has not been published by the POA yet. The Group expects no significant impact on its balance sheet and equity.

2.1.2 Basis of Consolidation

a) The consolidated financial statements include the accounts of the parent company, Aksa, and its subsidiaries on the basis set out in sections (b), The financial statements of the companies included in the scope of consolidation have been prepared as of the date of the consolidated financial statements and have been prepared in accordance with TAS by applying uniform accounting policies and presentation The results of operations of subsidiaries are included or excluded from their effective dates of acquisition or disposal respectively.

b) Subsidiaries are businesses controlled by Aksa. Control is provided only on the business that Aksa invests in, and only when all of the following indicators are present:

- Power over the investee
- Exposure or rights, to variable returns from involvement with the investee; and
- The ability to use power over the investee to affect the amount of the investor's returns.

The table below demonstrates subsidiaries and ownership rates as of 31 December 2019 and 2018:

		oup's direct and nership interest (%)
Subsidiary	31 December 2019	31 December 2019
Aksa Egypt ^(*)	99.84	99.84

Notes to the Consolidated Financial Statements for the Year Ended 31 December 2019

(Amounts expressed in thousands of Turkish Lira ("TL") unless otherwise indicated.)

Subsidiaries are consolidated from the date on which the control is transferred to the Group and are deconsolidated from the date that the control ceases. Where necessary, accounting policies for subsidiaries have been changed to ensure consistency with the policies adopted by the Group.

Carrying values of the subsidiaries' shares held by the Company are eliminated against the related equity of subsidiaries. Intercompany transactions and balances between Aksa and its subsidiaries are eliminated on consolidation. Dividends arising from shares held by the Group in its subsidiaries are eliminated from income for the period and equity, respectively.

The minority shareholders' share in the net assets and results of subsidiaries for the period are separately classified as "non-controlling interests" in the consolidated balance sheets and statements of comprehensive income.

c) Joint ventures

Joint ventures are companies in respect of which there are contractual arrangements through which an economic activity is undertaken subject to joint control by the Group and one or more other parties. The Group exercises such joint control through direct and indirect ownership interest held by itself and related shareholders majority of who declared their intention to exercise their voting power in favour of Company.

Joint ventures are accounted for using the equity method of accounting in accordance with TFRS 11 "Joint Arrangements" (Note 5).

Financial information of joint ventures is prepared in accordance with the Group's accounting policies and principles.

Joint venture's operating results are included or excluded at the effective date of transaction dates of acquisition or disposal of the joint venture.

	The Group's indirect owners	
Joint venture	31 December 2019	31 December 2019
DowAksa Holdings	50.00	50.00

2.2 Changes in Accounting Policies, Accounting Estimates and Errors

In case of changes and errors in accounting policies and accounting estimates, important changes made and significant accounting errors detected are applied retrospectively and the previous period financial statements are restated. If the changes in accounting estimates are for only one period, they are applied both in the current period when the change is made and both in the future when the change is made and in the future.

Comparative Figures and the Restatement to the Financial Statements of the Prior Period

In accordance with the decision taken at the CMB meeting dated June 7, 2013 and numbered 20/670, examples of financial statements that entered into force as of the interim periods ending after March 31, 2014, and the usage guide have been published. In accordance with the mentioned examples, various classifications can be made in the consolidated financial statements of the Group.

Notes to the Consolidated Financial Statements for the Year Ended 31 December 2019 (Amounts expressed in thousands of Turkish Lira ("TL") unless otherwise indicated.)

2.3 Summary of Significant Accounting Policies

Cash and cash equivalents

Cash and cash equivalents include cash and bank deposits and short-term investments with high liquidity, the amount of which can be easily converted into cash, with a risk of change in value and three months or less. (Note 4).

Financial Assets

The Group classifies its financial assets in three classes of financial assets at fair value through profit or loss, which are accounted for at amortized cost and are measured at fair value through profit or loss. The classification is based on the business model used by the entity for the management of financial assets and the contractual cash flows of the financial asset. The Group classifies its financial assets at the time of the purchase.

"Financial assets measured at amortized cost" are non-derivative financial assets held by a business model that aims to collect contractual cash flows and that have cash flows that include interest payments on principal dates and principal balances on certain dates under contractual terms. The Group's financial assets that are accounted for at amortized cost include "cash and cash equivalents", "trade receivables" and "other receivables". The related assets, with their fair values in the initial recognition of financial statements; in subsequent accounts, it is measured at amortized cost using the effective interest rate method. Gains and losses resulting from the valuation of nonderivative financial assets measured at amortized cost are recognized in the consolidated statement of profit or loss.

Loans and receivables

Loans and receivables are non-derivative financial assets with fixed or determinable payments that are not quoted in an active market. After initial measurement loans and receivables are carried at amortized cost using the effective interest method less any allowance for impairment. Gains and losses are recognized in profit or loss when the loans and receivables are derecognized or impaired, as well as through the amortization process.

Trade receivables

Trade receivables have a maturity range of 30-120 days and are recognized at original invoice amount and carried at amortized cost less an allowance for any uncollectible amounts. An estimate for doubtful debt is made when collection of the full amount is no longer probable. A credit risk provision for trade receivables is established if there is objective evidence that the Group will not be able to collect all amounts due. The allowance is an estimated amount which is difference between existing receivable and collectible amount. Collectible amount is the discounted value of trade receivables, all cash flows including collections from guarantees by using original effective interest rate. The receivables determined not possible to be collected are written off (Note 8). The Group calculates rediscount on its receivables over short term receivables less than one year.

In addition, the Group uses the provisioning matrix by selecting the simplified application for the impairment calculations of the trade receivables accounted at amortized cost value in the financial statements. With this application, in cases where the trade receivables are not impaired due to certain reasons, the expected credit loss provision is measured by an amount equal to the expected credit losses. In the calculation of the expected credit losses, the Group's future estimates are taken into consideration along with past loan loss experiences.

Notes to the Consolidated Financial Statements for the Year Ended 31 December 2019 (Amounts expressed in thousands of Turkish Lira ("TL") unless otherwise indicated.)

Finance Lease

As lessor

Leasing is classified as a financial lease, where the majority of the risks and gains of the property belong to the tenant and the right to purchase at the end of maturity is given to the lessee. The asset subject to financial leasing is shown as a net receivable equal to the investment subject to this transaction. Interest income is determined by calculating the present value of the total value of the lease payments and the unsecured residual value by calculating the discount rate that equals the fair value of the economic asset subject to lease, and the part not accrued in the relevant period is monitored in the unearned interest income account.

Operational Lease

The Group measures the lease obligation based on the present value of the lease payments, which were not paid on the date the lease actually started.

The lease payments included in the measurement of the lease obligation at the date of the lease actually consist of the following payments to be made for the right of use of the underlying asset during the lease period and not paid at the date when the lease actually started:

(a) Fixed payments,

- (b) Variable rental payments based on an index or rate, made using an index or rate at the date when the first measurement was actually started,
- (c) Amounts expected to be paid by the Group within the scope of residual value commitments
- (d) The price of use of this option if the Group is reasonably sure that it will use the purchase option; and
- (e) If the rental period indicates that the Group will use an option to terminate the lease, penalties for termination of the lease.

Variable lease payments that do not depend on an index or rate are recorded as expenses in the period when the event or condition that triggered the payment occurred.

In case the revised discount rate and the implicit interest rate in the lease can be easily determined for the remainder of the group lease period, this rate is; If it cannot be determined easily, it determines the alternative borrowing interest rate on the date of the Group's re-evaluation.

The group measures the lease obligation after the lease actually starts as follows: (a) Increases the carrying amount to reflect the interest on the lease obligation, and (b) Reduces the carrying value to reflect the rent payments made.

In addition, in the event that there is a change in lease duration, a change in substance of fixed lease payments or a change in the assessment of the option to purchase an underlying asset, the value of financial lease liabilities is remeasured.

(Amounts expressed in thousands of Turkish Lira ("TL") unless otherwise indicated.)

Short-term leases and low-value leases

The Group applies its short term lease registration exemption to short term machinery and equipment lease contracts (i.e. assets with a lease period of 12 months or less from the start date and without a purchase option). At the same time, it applies the exemption of accounting for low-value assets to office equipment, the rental value of which is considered to be low-value. Short term lease contracts and lease contracts of low value assets are recorded as expense according to the linear method during the lease period.

Right-of-use assets

The Group accounts for its right-of-use assets on the date the financial lease contract commences. The right-of-use assets are calculated by deducting the accumulated depreciation and impairment losses from the cost value. In case the financial leasing debts are revalued, this figure is corrected.

The cost of the right-of-use asset includes:

(a) the first measurement of the lease obligation,

(b) the amount obtained from all lease payments made before or before the lease actually started, by deducting all lease incentives received, and

(c) all initial costs incurred by the Group.

Unless the transfer of the ownership of the underlying asset to the Group is reasonably finalized at the end of the lease term, the Group depreciates its asset right to use until the end of the useful life of the underlying asset.

Right-of-use assets are subject to impairment assessment.

Trade payables

Trade payables have average maturities changing between 30 - 180 days and consist of the amounts invoiced or not invoiced related with the realized material or service purchases, and are carried at amortized cost (Note 8).

Inventories

Inventories are valued at the lower of the net realizable value or cost value. The cost determination method is the monthly weighted average for all inventories, and work-in-process and finished goods take a share from the production costs. Net realizable value less costs to sell is the estimated selling price in the ordinary course of business, less the estimated costs necessary to make the sale. Unusable inventories are removed from the records (Note 9).

Investment properties

Instead of being used in the production of goods and services or being sold for administrative purposes or during the normal course of business, the land and buildings held for the purpose of obtaining rent and / or capital gain or both are classified as investment properties and according to the cost method, the cost is minus accumulated depreciation values. (Note 11). The cost of an investment property bought consists of the purchase price and expenses that can be directly associated with this transaction. The average useful life of investment properties changes between ten (10) and fifty (50) years.

Notes to the Consolidated Financial Statements for the Year Ended 31 December 2019

(Amounts expressed in thousands of Turkish Lira ("TL") unless otherwise indicated.)

Property, plant and equipment

Property, plant and equipment are stated at cost less accumulated depreciation and accumulated impairment loss. When assets are sold or retired, their costs and accumulated depreciation are eliminated from the accounts and any gain or loss resulting from their disposal is included in the income statement.

The initial cost of property, plant and equipment comprises its purchase price, including import duties and and non-refundable taxes consist of charges to make the tangible asset available.

Depreciation is provided for property, plant and equipment on a straight-line basis (Note 11). Useful life and the depreciation method are constantly reviewed, and accordingly, parallels are sought between the depreciation method and the period and the useful life to be derived from the related asset. As of 31 December 2019, the depreciation periods for property, plant and equipment, which approximate the economic useful lives of such assets, are as follows:

	Period (Year)
Land improvements	2 - 50
Buildings	5 - 50
Machinery and equipment	3 - 40
Motor vehicles	4 - 8
Furniture and fixtures	2 - 20

The Company assesses at each balance sheet date whether there is objective evidence that a financial asset or a group of financial assets is impaired. In the event of circumstances indicating that impairment has occurred in the tangible assets, an inspection is performed for the purpose of determining a possible impairment, and if the registered value of the tangible asset is higher than its recoverable value, the registered value is reduced to its recoverable value by reserving a provision. The recoverable value is considered either the net cash flow to be caused by the current use of the respective tangible assets or the nest sales price, whichever is higher.

Profit and loss resulting from the sale of tangible fixed assets is determined by comparing the amounts collected or to be collected and reflected in the relevant income and expense accounts in the current period.

Repairs and maintenance are charged to the income statements during the financial period in which they are incurred. The cost of major renovations is included in the carrying amount of the asset when it is probable that future economic benefits in excess of the originally assessed standard of performance of the existing asset.

Intangible assets

Intangible assets are recorded at their acquisition costs. Except for the expenses incurred for the development of new vehicles that are planned to be produced within the Group, intangible assets cannot be capitalized and expenditures incurred during the period they occur. Intangible assets are amortized using the straight line method based on their estimated useful lives. The activated development expenses are amortized by the straight line method in line with the estimated useful life of the product after the commencement of commercial production. Intangible assets; the values they carry are reviewed in case the changes in the conditions and the events show that the carried value may decrease, and the required provision is set. (Note 12).

Yalova Kompozit ve Kimya İhtisas Islah Organize Sanayi Bölgesi ("Yalkim OSB") is classified under the intangible assets of the shares of fixed assets acquired.

Useful lives of use rights are determined as 3-24 years excluding land use fees.

(Amounts expressed in thousands of Turkish Lira ("TL") unless otherwise indicated.)

Research and development costs

Research expenses are written on the date they occur. Apart from the project expenditures with the below mentioned criteria, expenditures for development are recorded as expense in the period they occur. Costs of development projects that meet the criteria mentioned below are accepted as development costs within the scope of TAS 38 "Intangible Assets" standard, they are capitalized and amortized by the straight line method in accordance with the project life (Note 12).

- The product or process is clearly defined and costs are separately identified and measured reliably,
- The technical feasibility of the product is demonstrated,
- The product or process will be sold or used in-company,
- A potential market exists for the product or its usefulness in case of internal use is demonstrated, and
- Adequate technical, financial and other resources required for completion of the project are available.

Revenue recognition

In accordance with TFRS 15 "Revenue from Customer Contracts Standard", which entered into force as of January 1, 2018, the Group records revenue in its financial statements in line with the following basic principles:

- Identification of contracts with customers
- Identification of performance obligations in contracts
- Determination of the transaction price in contracts
- Distribution of transaction fee to performance obligations
- Revenue recognition

Revenue related to performance obligations, such as goods or service transfer commitments, is recognized when customers are in control of the goods or services.

The Group recognizes a contract with its customer as revenue when all of the following conditions are met.

a) ownership of the company's right to collect goods or services,

- b) the ownership of the legal property of the customer,
- c) transfer of possession of goods or services
- d) ownership of significant risks and rewards arising from ownership of the goods or services
- e) take into account the terms of the customer's acceptance of the goods or service

Interest income is calculated on accrual basis by taking into consideration the effective interest rate and the effective interest rate within the remaining period to maturity.

If there is a significant financing element in revenue, the revenue value is determined by discounting the future collections with the interest rate included in the financing element. The difference is recognized in the related periods as other income from the operating activities on accrual basis (Note 20).

Rental income is reflected in the financial statements when earned on a monthly accrual basis.

The Group has accrued discount premiums in line with the fibers customers' purchase targets to be paid at the end of the year. In the current period, the Group has classified the discount premiums under "other discount" account in sales.

Cash flow hedge accounting

There is an effective cash flow protection relationship between the Company's foreign currency denominated long-term loans (non-derivative hedging instrument) and its likely future sales (hedged item).

In this context, the Company has defined its likely sales to be realized as "hedged item" as of January 1, 2019 within the scope of its policy of managing cash flows arising from exchange rate risk, by matching these sales with its long-term financial debts defined as "non-derivative hedging instrument" and started hedge accounting. In the context of this accounting, the discounted spot component of the long-term loans' principal payments (proportionate to effectiveness) foreign exchange losses/gains, which are defined as hedging instruments in a calendar period in accordance with the foreseeable budgets, is to be booked under Reserve of gains or losses on hedgein the Other Comprehensive Income Statement until the related sales are realized. When the sales are realized, the related foreign exchange gain / loss accumulated in the reserve is accounted under "foreign exchange income / expenses" in the income statement.

Bank borrowings

All bank loans are recorded over their fair values with reduced transaction costs. In the following periods, the effective interest rate method is valued at its discounted prices and the difference between the amount remaining after the transaction costs is deducted and the discounted cost value is reflected in the comprehensive income statement as financing cost during the loan period (Note 6). In case of need, the Group also performs early collection transactions in factoring practices against the cost of the receivable. This is an application parallel to the risk management practice in the form of recourse. Related amount is classified in financial liabilities and included in note explanations (Note 6).

Borrowing costs

Borrowing costs that are directly attributable to the acquisition, construction or production of a qualifying asset, one that takes a substantial period of time to get ready for its intended use or sale, are capitalized as part of the cost of that asset in the period in which the asset is prepared for its intended use or sale. Without this context, the borrowing costs are expensed as occurred. Capitalized borrowing costs are presented as purchases of property, plant and equipment and intangibles in the consolidated statement of cash flow.

Fair value of financial instruments

Fair (market) value is the amount for which a financial instrument could be exchanged in a current transaction between willing parties, other than in a forced sale or liquidation, and is best evidenced by a quoted market price, if one exists. The fair values of the financial instruments are determined in accordance with the following methods and assumptions as follows:

Financial assets

Monetary assets for which fair value approximates carrying value are carried at cost in the financial statements and consists of cash and cash equivalents, their interest accruals, and other financial assets; and considered to approximate their respective carrying values due to their short-term nature and negligible credit losses. It is considered that the carrying values of the trade receivables after the rediscount and doubtful receivables provision are deducted are close to their fair values.

Notes to the Consolidated Financial Statements for the Year Ended 31 December 2019 (Amounts expressed in thousands of Turkish Lira ("TL") unless otherwise indicated.)

Financial liabilities

Monetary liabilities for which fair value approximates carrying value including accounts payable, short-term bank borrowings and other monetary liabilities are considered approximate their respective carrying values due to their short-term nature. The bank borrowings are stated at their amortized costs and transaction costs are included in the initial measurement of bank borrowings. It is considered that the fair values of loans denote the value they carry, since the interest rates are updated by taking into account the changing market conditions. The fair values of the trade payables after deducting the provision for rediscount are considered to approximate the carrying value.

Employee termination benefits

The provision for employment termination benefits, as required by Turkish Labor Law represents the present value of the future probable obligation of the group arising from the retirement of its employees based on the actuarial projections. TAS 19 "Employee Benefits" requires actuarial assumptions (net discount rate, turnover rate to estimate the probability of retirement etc.) to estimate the entity's obligation for employment termination benefits. The effects of differences between the actuarial assumptions and actual outcome together with the effects of changes in actuarial assumptions compose the actuarial gains/losses.

In accordance with TAS 19 "Employee Benefits" effective before 1 January 2013, the actuarial gains/losses were recognised in the statement of income whereas the amendment, effective as of

1 January 2013, requires the actuarial gains/losses to be recognised under other comprehensive income. With this amendment, the Group accounted for its actuarial gains/losses under other comprehensive income in conformity with the translation provisions stated in TAS 19 "Employee Benefits".

Unused vacation rights

Liabilities arising from unused vacation rights are accrued in the periods in which they are entitled.

Seniority Incentive Bonus

The Group has an employee benefit plan called "Seniority Incentive Bonus" ("Bonus") which is paid to employees with a certain level of seniority. The Group accounts for this bonus according to TAS 19 "Employee Benefits". Seniority incentive bonus provision which is disclosed within the employee termination benefit represents the present value of the estimated total liabilities of the probable future obligations.

Current and deferred income tax

Tax expense or income is the aggregate of current income tax and deferred taxes which are based on the gains and losses for the period.

Deferred income tax is determined, using the liability method and tax rates (and laws) that have been enacted by the balance sheet date. Deferred income tax is provided in full, on temporary differences arising between the tax bases of assets and liabilities and their carrying amounts in the consolidated financial statements.

Deferred income tax assets resulting from deductible temporary differences are recognized to the extent that it is probable that future taxable profit will be available against which the deductible temporary difference can be utilized. The carrying amount of deferred tax assets is reviewed at each balance sheet date and reduced to the extent that it is no longer probable that sufficient taxable profit will be available to allow all or part of the deferred tax asset to be utilized. Deferred taxes arising from income and expenses accounted under equity are recorded under equity, accordingly.

Notes to the Consolidated Financial Statements for the Year Ended 31 December 2019

(Amounts expressed in thousands of Turkish Lira ("TL") unless otherwise indicated.)

Deferred tax assets and liabilities are measured at the tax rates that are expected to apply to the period when the asset is realized or the liability is settled, based on tax rates that have been enacted or substantively enacted at the balance sheet date. The carrying amount of deferred income tax assets is reviewed by the Group at each balance sheet date and reduced to the extent that it is no longer probable that sufficient taxable profit will be available to allow all or part of the deferred income tax asset to be utilized (Note 25).

Earnings per share

Earnings per share disclosed in the income statement are determined by dividing net income by the weighted average number of shares that have been outstanding during the related period concerned (Note 26).

In Turkey, companies can increase their share capital by making a pro-rata distribution of shares ("bonus shares") to existing shareholders from retained earnings. For the purpose of earnings per share computations, the weighted average number of shares outstanding during the year has been adjusted in respect of bonus shares issued without a corresponding change in resources by giving them retroactive effect for the year in which they were issued and for each earlier period.

Events after the balance sheet date

The Group adjusts the amounts recognized in its financial statements to reflect the adjusting events after the balance sheet date. If non-adjusting events after the balance sheet date have material influence on the economic decisions of users of the financial statements, they are disclosed in the notes to the consolidated financial statements.

Provisions

Provisions are recognized when the Group has a present legal or constructive obligation as a result of past events, it is probable that an outflow of resources will be required to settle the obligation and a reliable estimate of the amount can be made. Provisions are reviewed at each balance sheet date and adjusted to reflect the current best estimate (Note 15).

Contingent assets and liabilities

Probable obligations that arise from past events and whose existence will be confirmed only by the occurrence or non-occurrence of one or more uncertain future events not wholly within the control of the Group are not included in financial statements and are treated as contingent liabilities. A contingent asset is not recognized in the financial statements, but disclosed when an inflow of economic benefits is probable (Note 15).

Offsetting

If the financial assets and liabilities have a legal right and sanction power to clarify and if they will be earned or paid in the future, the net amount in the balance sheet reported.

Notes to the Consolidated Financial Statements for the Year Ended 31 December 2019 (Amounts expressed in thousands of Turkish Lira ("TL") unless otherwise indicated.)

Foreign currency transactions

Foreign currency transactions are translated using the exchange rates prevailing at the dates of the transactions. Monetary assets and liabilities denominated in foreign currency are translated using the exchange rates at the balance sheet date. Foreign exchange gains and losses resulting from the translation of monetary assets and liabilities denominated in foreign currencies are recognized in the statements of income.

Goodwill

The cost of a business combination is allocated by recognizing the acquiree's identifiable assets at the date of acquisition. Any excess of the acquirer's interest in the net fair value of the acquiree's identifiable assets, over the business combination cost is accounted for as goodwill.

The carrying value of goodwill is reviewed annually and presented after deducting cumulative impairment in the balance sheet. Goodwill is monitored at the cash generating business units. The cash generating unit is determined according to expected benefits from related business combination. The Group performs goodwill impairment tests on December 31st of each year. Any impairment is not subsequently reversed. Gains/losses from the sale of business unit also include its carrying value of goodwill.

Segment reporting

Operating segments are reported in a manner consistent with the reporting provided to the chief operating decisionmaker. The chief operating decision-maker is responsible for allocating resources and assessing performance of the operating segments.

For an operating segment to be identified as a reportable segment, its reported revenue, including both sales to external customers and intersegment sales or transfers, is 10 per cent or more of the combined revenue, internal and external, of all operating segments; the absolute amount of its reported profit or loss is 10 per cent or more of the combined profit or loss or its assets are 10 per cent or more of the combined assets of all operating segments. Operating segments that do not meet any of the quantitative thresholds may be considered reportable, and separately disclosed, if the management believes that information about the segment would be useful to users of the financial statements.

For at the Group the reportable segments are industrial segments. Reportable segment, its reported revenue, including both sales to external customers and intersegment sales or transfers, is 10 per cent or more of the combined revenue, internal and external, of all operating segments; the absolute amount of its reported profit or loss is 10 per cent or more of the combined profit or loss or its assets are 10 per cent or more of the combined assets of all operating segments (Note 3).

The Group assesses the performance of the operating segments based on a measure of adjusted Earnings Before Interest, Tax, Depreciation and Amortization, "EBITDA".

The Group's reportable business segments are "fibers", "energy" and the remained operations are reported as "other". Aksa Egypt and DowAksa Holdings are reported under "fibers" segment (Note 6).

The supportive functions of industrial segments namely Financial Affairs, Human Resources and Management of Systems, Purchasing, Business Development, Head Office Expenses and other general administrative and operating expenses are classified under unallocated corporate expenses. Unallocated corporate expenses are followed at the Group level by management as the expenses are made to ensure the integrity of the Group by the management.

Notes to the Consolidated Financial Statements for the Year Ended 31 December 2019 (Amounts expressed in thousands of Turkish Lira ("TL") unless otherwise indicated.)

Derivative instruments

Derivative instruments are initially recognized at the acquisition cost reflecting the fair value on the date of the contract and are valued at their fair value in the following periods. The Group's derivative financial instruments mainly consist of forward foreign exchange contracts and interest rate swap transactions. While the derivative instruments provide effective protection against risks for the community economically, they are recognized as derivatives held for trading in consolidated financial statements where they do not meet the requirements for risk accounting and the fair value changes are reflected in the statement of profit or loss.

In addition, the Group's foreign currency purchase and sale transactions are accounted for as derivative financial instruments held for trading in consolidated financial statements due to the fact that they do not meet the requirements for risk accounting and the changes in the fair value of these derivative financial instruments are associated with the income statement.

If the fair value change of derivate financial instruments is positive or not, the change affected at assets or liabilities in the balance sheet (Note 18).

Related parties

Parties are considered related to the Group if:

a) Directly, or indirectly through one or more intermediaries, the party:

i) controls, is controlled by, or is under common control with, the Company (this includes parents, subsidiaries and fellow subsidiaries);
ii) has an interest in the Group that gives it significant influence over the Group; or
iii) has joint control over the Group;

b) the party is an associate of the Group;

- c) the party is a joint venture in which the Group is a venture;
- d) the party is member of the key management personnel of the Group or its parent;
- e) the party is a close member of the family of any individual referred to in (a) or (d);

f) the party is an entity that is controlled, jointly controlled or significantly influenced by, or for which significant voting power in such entity resides with, directly or indirectly, any individual referred to In (d) or (e); or

g) the party has a post-employment benefit plan for the benefit of employees of the Group, or of an entity that is a related party of the Group.

Related party transactions are transfer of resources or obligations between related parties, regardless of whether a price is charged. A number of transactions are entered into with related parties in the ordinary course of business (Note 27).

Reporting of cash flow

Cash flows during the period are classified and reported by operating, investing and financing activities in the cash flow statements.

Cash flows from operating activities represent the cash flows of the Group generated from retailing activities.

(Amounts expressed in thousands of Turkish Lira ("TL") unless otherwise indicated.)

Cash flows related to investing activities represent the cash flows that are used in or provided from the investing activities of the Group (capital expenditure and financial investments).

Cash flows arising from financing activities represent the cash proceeds from the financing activities of the Group and the repayments of these funds.

Cash and cash equivalents comprise cash on hand and bank deposits and short-term, highly liquid investments that are readily convertible to known amounts of cash with maturities equal or less than three (3) months and which are subject to an insignificant risk of changes in value (Note 4).

Government grants

Grants from the government are recognized at their fair value where there is a reasonable assurance that the grant will be received and the group will comply with all attached conditions. Government incentives that allow for the payment of discounted corporation tax within the scope of investment reduction exemption are evaluated within the scope of TAS 12 - "Income Tax" standard.

2.4 Critical Accounting Judgments, Estimates and Assumptions

The preparation of financial statements requires the use of estimates and assumptions that affect asset and liability amounts reported as of the balance sheet date, explanations of contingent liabilities and assets; and income and expense amounts reported for the accounting period. Although these estimates and assumptions are based on all management information related to the events and transactions, actual results may differ from them. Estimates are regularly reviewed, necessary adjustments are made and reflected in the income statement of the period they occur.

The estimates and assumptions that have a significant risk of causing a material adjustment to the carrying amounts of assets and liabilities for the next reporting period are outlined below:

a) Provisions

As discussed in Note 2.3, provisions are recognized when the Group has a present legal or constructive obligation as a result of past events, when it is probable that an outflow of resources embodying economic benefits will be required to settle the obligation and when reliable estimate can be made of the amount of the obligation (Note 15).

The Group makes various assumptions such as discount rate, inflation rate, real salary increase rate, and the possibility of leaving voluntarily in the calculation of severance pay liability. The effect arising from the changes in the current period in these assumptions has been recognized in the income statement in the current period. Assumptions used in calculating the liability are detailed in Note 16.

The doubtful receivables reflect the amounts that the Group management believes will cover the future losses of the receivables that exist as of the balance sheet date but which have the risk of not being collected within the framework of the current economic conditions. Regarding the receivables which have been the subject of the lawsuit, the Group management also evaluates the opinions of the legal counselors. While evaluating whether the receivables are impaired or not, the past performances of the borrowers other than the related institution and key customers, their credibility in the market and their performance from the balance sheet date to the approval date of the financial statements and the conditions under discussion are also taken into consideration. In addition, while determining the provision amount, besides the guarantees obtained as of the balance sheet date, collaterals acquired during the period until the approval date of the financial statements are also taken into consideration.

Notes to the Consolidated Financial Statements for the Year Ended 31 December 2019

(Amounts expressed in thousands of Turkish Lira ("TL") unless otherwise indicated.)

With regard to inventory impairment, inventories are physically analyzed, their availability is determined in line with the opinions of technical staff, and a provision is set for items that are not likely to be used. List sales prices are also used to determine the net realizable value of inventories and estimates are made for the sales expenses to be incurred. As a result of these studies, a provision is made for inventories with a net realizable value below the cost value.

b) Useful lives of property, plants and equipment and intangibles

According to accounting policy which is specified in Note 2.3, property, plant and equipment and intangibles are presented as net-off accumulated depreciation and impairment (if any) from acquisition cost. Depreciation is applied with using straight line method of depreciation based on useful lives of property, plant and equipment. Useful lives are estimated by the management to the best of their knowledge; and reviewed and revised if necessary at every balance sheet date.

c) Joint venture impairment analysis

The Company makes impairment analysis for its joint venture, DowAksa Holdings, using discounted cash flows. In these analyses, various assumptions are used regarding the future activities of the related company and the discount rates (Note 6).

d) Deferred tax assets and liabilities

Deferred tax assets and liabilities are recorded using tax rates that are largely used for temporary differences between the carrying values and bases of assets and liabilities. Based on the existing evidence, it has been evaluated that all or some of the deferred tax assets are likely to be converted into cash or not. Among the main factors considered, future income potential, losses accumulated from previous years, tax planning strategies to be implemented if necessary, the assumption that all of the Group's expenditures within the scope of investment incentive documents will be accepted in the incentive certificate closing visa and can be used to convert the deferred tax asset into cash. the nature of the income.

2.5 Convenience Translation into English of Consolidated Financial Statements

USD amounts shown in the consolidated balance sheet prepared in accordance with CMB Financial Reporting Standards have been translated from TL, as a matter of arithmetic computation only, at the official USD bid rates announced by the Central Bank of the Republic of Turkey on 31 December 2019 of TL 5.9402 = USD1 and USD amounts shown in the consolidated statements of income, comprehensive income and cash flow have been translated from TL, as a matter of arithmetic computation only, at the average official USD bid rates calculated from the official daily bid rates announced by the Central Bank of the Republic of Turkey for the period ended 31 December 2019 of TL 5.6708 = USD, and do not form part of these consolidated financial statements.

The accounting principles described in Note 2 (defined as Turkish Accounting Standards/Turkish Financial Reporting Standards) to the accompanying consolidated financial statements differ from International Financial Reporting Standards ("IFRS") issued by the International Accounting Standards Board with respect to the application of inflation accounting, classification of some income statement items and also for certain disclosure requirements of the POA.

(Amounts expressed in thousands of Turkish Lira ("TL") unless otherwise indicated.)

NOTE 3 - SEGMENT REPORTING

Segmental information of the Group is as follows:

		1 January - 31	December 2019	
	Fibers	Energy	Other	Total
Total segment revenue ^(*)	3,424,450	194,854	26,596	3,645,900
Revenue from external customers	3,424,450	194,854	26,596	3,645,900
Adjusted EBITDA ^(**)	594,236	31,332	3.081	628,649
Unallocated corporate expenses ^(***)	-	-	-	(55,048)
EBITDA	-	-	-	573,601
Amortization and depreciation	(85,836)	(15,032)	(10,430)	(111,298)
Other income from operating activities, net	-	-	-	33,783
Income from investment activities	-	-	-	6,980
Share of profit/(loss) of investment				
accounted for using equity method	(18,986)	-	-	(18,986)
Finance income/(expense), net	-	-	-	(136,528)
Profit before tax				347,552

^(*) Revenues for the Energy and Other segments of the Group consist of domestic sales, while overseas sales revenue is only included in the Fibers section.

^(**) Adjusted Earnings Before, Interest, Taxes, Depreciation and Amortization (EBITDA) is not a financial performance indicator that is defined in TAS and may not be comparable between different entities.

(***) Unallocated corporate expenses consist of unallocated parts of general administrative expenses as of 31 December 2019.

Notes to the Consolidated Financial Statements

for the Year Ended 31 December 2019

(Amounts expressed in thousands of Turkish Lira ("TL") unless otherwise indicated.)

	1 January - 31 Dece			
	Fibers	Energy	Unallocated	Total
Tangible and intangible asset purchases	106,419	40,310	8,298	155,027
			31 D	ecember 2019
Total segment assets	2,374,584	546,256	-	2,920,840
Investments accounted for				
using equity method	302,846	-	-	302,846
Unallocated corporate assets	-	-	964,235	964,235
Total assets	2,677,430	546,256	964,235	4,187,921
Total segment liabilities	1,736,590	7,389	_	1,743,979
Unallocated corporate liabilities	-	-	908,722	908,722
Total liabilities	1,736,590	7,389	908,722	2,652,701

		1 January - 31 De	cember 2018	
	Fibers	Energy	Other	Tota
Total segment revenue	3,380,467	145,809	11,272	3,537,548
Revenue from external customers	3,380,467	145,809	11,272	3,537,548
Adjusted EBITDA ^(*)	594,320	19,196	605	614,121
Unallocated corporate expenses ^(**)	-	-	-	(62,395
EBITDA	-	-	-	551,720
Amortization and depreciation	(72,357)	(12,570)	(4,902)	(89,829
Other income from operating activities, net	-	-	-	69,822
Income from investment activities	-	-	-	16,881
Share of profit/(loss) of investment accounted for using equity method	(11,467)	-	-	(11,467
Finance income/(expense), net	-	-	-	(280,558

Profit before tax 256,575

^(*) Adjusted Earnings Before, Interest, Taxes, Depreciation and Amortization (EBITDA) is not a financial performance indicator that is defined in TAS and may not be comparable between different entities.

^(**) Unallocated corporate expenses consist of unallocated parts of general administrative expenses as of 31 December 2018.

Notes to the Consolidated Financial Statements

for the Year Ended 31 December 2019

(Amounts expressed in thousands of Turkish Lira ("TL") unless otherwise indicated.)

	Fibers	Energy	Unallocated	Total
Tangible and intangible asset purchases	270,615	56,234	46,665	373,514
			31 [December 2018
Total segment assets	2,119,422	565,094	-	2,684,516
Investments accounted for				
using equity method	286,658	-	-	286,658
Unallocated corporate assets	-	-	1,217,453	1,217,453
Total assets	2,406,080	565,094	1,217,453	4,188,627
Total segment liabilities	1,712,789	2,565	-	1,715,354
Unallocated corporate liabilities	-	-	1,025,791	1,025,791
Total liabilities	1,712,789	2,565	1,025,791	2,741,145

Segment Liabilities

Reconciliation between the reportable segment liabilities and total liabilities is as follows:

	31 December 2019	31 December 2018
Reportable segment liabilities	1,743,979	1,715,354
Borrowings	855,406	984,376
Lease payables	5,832	-
Other payables	1,186	1,035
Other short-term provisions	714	1,414
Current income tax liability	6,198	7,796
Provision for employee benefits	17,067	11,097
Liabilities for employee benefits	4,072	3,415
Deferred tax liabilities	18,247	16,658
Total liabilities	2,652,701	2,741,145

Notes to the Consolidated Financial Statements for the Year Ended 31 December 2019 (Amounts expressed in thousands of Turkish Lira ("TL") unless otherwise indicated.)

Segment Assets

Reconciliation between the reportable segment assets and total assets is as follows:

	31 December 2019	31 December 2018
Reportable segment assets	3,223,686	2,971,174
Cash and cash equivalents	635,091	837,838
Financial assets	20,173	-
Derivative assets	646	3,273
Right-of-use assets	5,298	-
Other assets	106,138	171,551
Property, plants and equipment and intangibles	196,889	204,791
Total assets	4,187,921	4,188,627

NOTE 4 - CASH AND CASH EQUIVALENTS

Details of cash and cash equivalents of the Group are as follows:

	31 December 2019	31 December 2018
Cash	145	171
Bank		
Demand deposit (TL)	1,396	1,708
Foreign currency demand deposit	11,071	7,788
Time deposits (TL)	140,508	36,205
Foreign currency time deposit	481,971	791,966
Total	635,091	837,838

Maturity of time deposits are less than three months and weighted average effective interest rates on TL denominated time deposits at 31 December 2019 is 11.23% (31 December 2018: 21.47%) for USD denominated time deposits it is 1.83% (31 December 2018: USD 4.47%) and for EUR denominated time deposits it is 0.19% (31 December 2018: EUR 1.45%), respectively.

The cash and cash equivalents included in the consolidated cash flow statement by years are as follows:

	31 December 2019	31 December 2018	31 December 2017
Cash and cash equivalents	635,091	837,838	559,536
Less: Interest accrual	(61)	(3,100)	(726)
Cash and cash equivalents, net	635,030	834,738	558,810

(Amounts expressed in thousands of Turkish Lira ("TL") unless otherwise indicated.)

NOTE 5 - FINANCIAL INVESTMENTS

Financial Investments Held to Maturity

	31 December 2019		31 December 2018	
	Simple annual interest rate %	TL	Simple annual interest rate %	TL
Financial investments held to maturity	15.96	20,173	-	

As of the balance sheet date, the Group has been purchased a private sector bond that is issued by Akiş Gayrimenkul Yatırım Ortaklığı A.Ş. ("Akiş") with variable interest coupon payment indexed to TRLIBOR every three (3) months with a maturity of 2 years (728 days).

NOTE 6 - INVESTMENTS ACCOUNTED FOR USING EQUITY METHOD

Joint Ventures

	31 December 2019	31 December 2018
DowAksa Holdings	302,846	286,658

Summarized financial information of DowAksa Holding is presented below:

	31 December 2019	31 December 2018
Current assets	542,138	393,773
Non-current assets	1,260,421	1,130,036
Total Assets	1,802,559	1,523,809
Short-term liabilities	400,321	278,722
Long-term liabilities	796,546	671,772
Equity	605,692	573,316
Total Liabilities	1,802,559	1,523,809
Equity corresponding to Group's interest of 50%	302,846	286,658
	2019	2018
Revenue	370,081	337,155
Net loss	(37,972)	(22,934)
Net loss corresponding to Group's interest of 50%	(18,986)	(11,467)

Notes to the Consolidated Financial Statements for the Year Ended 31 December 2019

(Amounts expressed in thousands of Turkish Lira ("TL") unless otherwise indicated.)

Movement of joint ventures accounted for using equity method as follows:

	2019	2018
1 January	286,658	222,014
Net loss corresponding to Group's interest of 50%	(18,986)	(11,467)
Currency translation differences	35,224	73,652
Actuarial (loss) / gain	(50)	2,459
31 December	302,846	286,658

As of December 31, 2019, the Company has made an impairment analysis for the value of its joint venture DowAksa Holdings, based on the financial estimates and discounted cash flow methodology prepared in US dollars, which includes a 5-year period between 2020 and 2024. The company foresees that a five-year analysis is appropriate in evaluating the operational results and forward estimates in its sector and bases the impairment test on five-year budgets.

The weighted average capital cost is 10% and the tax rate is 4%, which is one of the main assumptions used by the Company in the related impairment analysis, and sensitivity analysis is applied to the related assumptions.

The sensitivity table regarding the assumptions that provide the final value in the valuation calculation is given below;

Weighted average cost of capital

		9%	10%	11%
	0%	49,21%	25,73%	8,51%
Corporate Tax	4%	46,48%	23,50%	6,65%
	20%	35,59%	14,60%	(0,80%)
	Base - 5%	15,34%	(2,68%)	(15,90%)
Average EBITDA margin	Base	46,48%	23,50%	6,65%
	Base + 5%	77,63%	49,69%	29,20%
	Base - 8%	33,11%	12,32%	(2,93%)
Average Annual Sales Growth Rate	Base	46,48%	23,50%	6,65%
	Base + 2%	49,83%	26,30%	9,04%

(Amounts expressed in thousands of Turkish Lira ("TL") unless otherwise indicated.)

NOTE 7 - BORROWINGS

Group's financial liabilities are as follows:

	31 December 2019	31 December 2018
Short-term bank borrowings	855.406	984,376
Short-term portion of long-term bank borrowings	217,816	271,424
Lease payables	2,207	
Total short-term borrowings	1,075,429	1,255,800
Long-term bank borrowings	505,382	645,058
Lease payables	13,378	-
Total long-term borrowings	518,760	645,058
Total borrowings	1,594,189	1,900,858

Bank Borrowings

		31 December 2019		31 December 2018	
	Annual weighted average effective interest rate (%)	TL	Annual weighted average effective interest rate (%)	TL	
a) Short-term bank borrowings:					
USD borrowings	3.47	742,526	4.38	999,571	
TL loans	19.75	121,946	-	9	
Prepaid interest		(9,066)	-	(15,204)	
Total short-term bank borrowings:		855,406		984,376	
 b) Short-term portion of long-term bank borrowings: 					
USD borrowings	4.08	112,252	4.51	159,358	
EUR loans	2.48	105,564	2.00	112,066	
Lease payables		2,207			
Total short-term portion					
of long-term bank borrowings		220,023		271,424	
Total short-term borrowings		1,075,429		1,255,800	
c) Long-term bank borrowings:					
USD borrowings	4.70	309,491	5.24	372,235	
EUR loans	3.15	195,891	2.91	272,823	
Lease payables		13,378		-	
Total long-term borrowings		518,760		645,058	

Notes to the Consolidated Financial Statements for the Year Ended 31 December 2019

(Amounts expressed in thousands of Turkish Lira ("TL") unless otherwise indicated.)

The long-term bank borrowings' fair values and book values are as follows:

31 Decen	31 December 2019		mber 2018
Fair value	Book value	Fair value	Book value
350,526	309,491	409,260	372,235 272,823
	Fair value 350,526	Fair value Book value	Fair value Book value Fair value 350,526 309,491 409,260

^(*)Loans using derivative instruments for hedging are calculated by taking into account swap interest rates.

The distribution of the financial borrowings of the Group according to the contract terms is as follows:

	31 December 2019	31 December 2018
Less than 3 months	472,684	452,723
Between 3-12 months	602,745	803,077
Between 1-2 years	156,163	193,407
Between 2-3 years	101,606	137,592
Between 3-4 years	100,833	89,731
4 years and longer	160,158	224,328
	1,594,189	1,900,858

Movement of borrowing for the years 2019 and 2018 as follows;

	2019	2018
1 January	1,900,858	1,150,586
New borrowings	1,273,184	1,824,268
Principal payments	(1,684,438)	(1,219,986)
Interest accrual change	1,432	392
Exchange rate difference	103,153	145,598
31 December	1,594,189	1,900,858

The Group does not have a contractual breach in relation to its borrowings.

(Amounts expressed in thousands of Turkish Lira ("TL") unless otherwise indicated.)

NOTE 8 - TRADE RECEIVABLES AND PAYABLES

Details of trade receivables and payables of the Group are as follows:

a) Short-term trade receivables:

	31 December 2019	31 December 2018
Trade receivables	326,667	359,454
Notes receivable and cheques	190,137	295,833
Less: Provision for doubtful receivables	(46,663)	(27,681)
Less: Unearned finance income on credit sales	(3,055)	(3,525)
Total short-term trade receivables, net	467,086	624,081
b) Long-term trade receivables:		
Long-term trade receivables and notes receivables	84,814	-
Notes receivables and cheques	49,027	-
Less: Unearned finance income on credit sales	(3,836)	
Total long-term trade receivables, net	130,005	

As of 31 December 2019, trade receivables in TL and foreign currency average a hundred ten (110) days (31 December 2018: ninety (90) days) has a maturity and financial income is calculated using the annual average rate of 3.7% (31 December 2018: 4.5%).

The movements of the provision for doubtful trade receivables during the periods ending on 31 December 2019 and 2018 are as follows:

31 December	46,663	27,681
Written-off provisions	(8,865)	
Provisions during the period (Note 22)	28,087	244
Provisions collected during the period	(240)	-
1 January	27,681	27,437
	2019	2018

Explanations about the nature and level of risks in trade receivables are provided in Note 28 Credit Risk section.

Notes to the Consolidated Financial Statements for the Year Ended 31 December 2019 (Amounts expressed in thousands of Turkish Lira ("TL") unless otherwise indicated.)

c) Short-term trade payables:

	31 December 2019	31 December 2018
Suppliers	880,405	724,569
Less: Unaccrued finance costs on credit purchases (-)	(2,657)	(2,976)
Total	877,748	721,593

TL and foreign currency denominated trade payables as of 31 December 2019 have an average maturity of 3 months (31 December 2018: 3 months) and financing expense is calculated using an average annual interest rate of 3% (31 December 2018: 4%) in US dollars.

NOTE 9 - OTHER RECEIVABLES AND PAYABLES

Details of other receivables and payables of the Group are as follows:

a) Short-term other receivables:

	31 December 2019	31 December 2018
Deposits and guarantees given	2,211	2,242

b) Short-term other payables:

	31 December 2019	31 December 2018
Taxes and funds payable	497	417
Other	689	618
Total	1,186	1,035

NOTE 10 - INVENTORIES

	31 December 2019	31 December 2018
	450.074	200 470
Raw materials	450,874	309,479
Work in process	23,770	25,258
Finished goods	167,779	127,362
Other stocks and spare parts	35,576	35,372
Less: Impairment on inventories	(5,697)	(12,281)
Total	673,302	485,190

Provision for inventory impairment is related to raw materials, spare parts and finished goods.

Group has included the movements in the provision for impairment between 31 December 2019 and 2018 in the cost of sales (The decrease in inventory impairment results from the increase in the costs of the related inventories).

Notes to the Consolidated Financial Statements

for the Year Ended 31 December 2019

(Amounts expressed in thousands of Turkish Lira ("TL") unless otherwise indicated.)

As of 31 December 2019, the Group has commodity insurance amounting to TL 446 million (31 December 2018: TL 395 million) on its inventories amounting to TL 353.010 (31 December 2018: TL 355.920).

As of current period, the cost of raw material and goods is shown in Note 21.

The movements of the provision for impairment of inventories in the periods ending on December 31, 2019 and 2018 are as follows:

	2019	2018
1 January	12,281	1,512
Provisions (cancelled/reserved) during the period	(6,584)	10,769
31 December	5,697	12,281

NOTE 11 - INVESTMENT PROPERTY

	1 January 2019	Additions	31 December 2019
Cost			
Land and buildings	47,509	-	47,509
Independent units	3,091	-	3,091
	50,600	-	50,600
Accumulated depreciation			
Land and buildings	3,959	1,188	5,147
Independent units	2,010	72	2,082
	5,969	1,260	7,229
Net book value	44,631		43,371
	1 January 2018	Additions	31 December 2018
Cost			
	47 500		47 500
Land and buildings	47,509	-	47,509
	47,509 3,091	-	47,509 3,091
Land and buildings		-	
Land and buildings Independent units	3,091	- - -	3,091
Land and buildings Independent units Accumulated depreciation	3,091 50,600		3,091 50,600
Land and buildings Independent units	3,091	- - - 1,188 72	3,091
Land and buildings Independent units Accumulated depreciation Land and buildings	3,091 50,600 2,771		3,091 50,600 3,959

Current year depreciation expense of investment properties are classified under general administrative expenses.

Notes to the Consolidated Financial Statements for the Year Ended 31 December 2019 (Amounts expressed in thousands of Turkish Lira ("TL") unless otherwise indicated.)

Land and Buildings

The land and buildings classified as investment properties consist of land and buildings at the city of Yalova, town of Çiftlikköy, village of Deniz Çalı, locality of Topçuçiftliği at plots no. 6 and 7 and city block no. 151. The fair value of the related real estates is TL 81.900 (31 December 2018: TL 78.000) according to the report received from the independent valuation institution and it is rented with a monthly price of TL 147 (31 December 2018: TL 100)

Independent Units

Independent units consist of offices of the Company located in Gümüşsuyu and Maçka. According to the expertise report dated 31 December 2019, the fair value of the independent units is TL 28,920 (31 December 2018: TL 27,380) and it provides rent income amounting to TL 118 (31 December 2018: TL 95) per month.

Rent income from investment properties has been disclosed as Income from Investment Activities and is amounting to TL 4,042 (31 December 2018: TL 6,526) as of 31 December 2019.

NOTE 12 - RIGHT-OF - USE ASSETS

The movement table of the right-of-use assets as of the year ended 31 December 2019 is as follows:

	Field			
	leases	Buildings	Vehicles	Total
Cost				
Opening balance as of January 1, 2019	-	-	-	-
Effect of change in accounting policies	9,547	1,331	2,761	13,639
Changes to the rental conditions	-	246	-	246
Additions	134	-	3,331	3,465
Disposals	-	-	(7)	(7)
	9,681	1,577	6,085	17,343
Accumulated Depreciation				
Opening balance as of January 1, 2019	-	-	-	-
Additions	(244)	(287)	(2,008)	(2,539)
Net book value	9,437	1,290	4,077	14,804

The current period depreciation expense amounting to TL 2,253 to the cost of goods sold, TL 269 to general administrative expenses, TL 17 have been included in marketing, sales and distribution expenses.

1,389,903					1,328,532	Net book value
1,062,823	2,244		(1,964)	105,660	956,883	
46,737	68	1	(75)	5,799	40,945	Furniture and fixtures
1,230	103	I	(167)	228	1,066	Motor vehicles
886,634	1,541	ı	(1,722)	88,578	798,237	Machinery and equipment
69,110	532	ı	ı	6,409	62,169	Buildings
59,112	·			4,646	54,466	Land improvements
						Accumulated depreciation
2,452,726	4,145	(251)	(2,633)	166,050	2,285,415	
154,806	I	(96,781)		159,386	92,201	Construction in progress
80,410	77	3,493	(131)	835	76,136	Furniture and fixture
1,809	154	I	(167)	222	1,600	Motor vehicles
1,718,618	2,381	74,694	(1, 860)	5,040	1,638,363	Machinery and equipment
257,709	1,193	7,839	I	24	248,653	Buildings
134,425	I	10,504	ı	543	123,378	Land improvements
104,949	340	I	(475)	I	105,084	Cost Land
31 December 2019	Currency translation differences	Transfers ^(*)	Disposals	Additions	1 January 2019	

Notes to the Consolidated Financial Statements

(Amounts expressed in thousands of Turkish Lira ("TL") unless otherwise indicated.)

for the Year Ended 31 December 2019

with intangible assets. associated are TL 251 inting to ⁻ amou (*) Transfers

and interest costs incurred by investment loans used in expenses a result of the exchange difference as 27,045 capitalized er 31, 2019. - Decembe cost of TL financing o January 1 -There is a net firthe period of Ja

elopment expenses, TL 1,901 to general administrati velopment costs TL 2,255 has been included in the TL 521 to research and dev to uncompleted project dev depreciation costs to cost of goods sold, , sales and distribution expenses, TL 565 construction. ting, current period mar under 0 of estments 100,393 ≓

ĥ

At the date of reporting, Group's property, plants As of 31 December 2019 there is no collateral, pledge and mortgage on property, plant and equipment. and equipment is insured for TL3,6 billion.

Integrated Annual Report 2019

for the Year En	consolidated Finance aded 31 December assed in thousands of		otherwise indicated.)
31 December 2018	105,084 123,378 248,653 1,638,363 1,600 76,136	92,201 2,285,415 54,466 62,169 798,237 1,066 40,945	956,883 1,328,532 ans used in the
Currency translation differences	360 - 1,262 2,476 137 72	4,307 4,307 - 491 1,445 95 66	2,097
Transfers ^(*)	40,028 231 6,981 158,577 9,535	(183,376) 31,976 - - -	900,969 91,360 (37,543) - 2,097 956,883 1,031,738 1,328,532 1,328,532 1,328,532 1 with intangible assets. 1,328,532 1,328,532 ied as a result of exchange difference expenses and interest costs incurred by investment loans used in the 1,400
Disposals	(3,271) - (42) (38,334) (130) (79)	(1,374) (43,230) (43,230) (37,381) (52) (68)	(37,543)
Additions	1,284 54 3,149 142,098 268 3,717	209,085 359,655 4,412 6,108 75,460 166 5,214	91,360 : assets. exchange differer
uary 2018	66,683 123,093 237,303 1,373,546 1,373,546 62,891	67,866 1,932,707 50,054 55,612 758,713 857 35,733	900,969 1,031,738 d with intangible assets. :ed as a result of exchan

Construction in progress

'y and equipment

and fixture

Motor vehi ⁻urniture a

Motol

Land Land improvements Buildings Machinery and equip

Cost

1,031,7 Net book value

Machinery and equipment Motor vehicles Furniture and fixtures

Accumulated depreciation Land improvements

Buildings

Transfers amounting to TL 31,976 are associated with in

estment loans used in the costs incurred by inv and interest expens exchange difference of result (capitalized as a ng cost of TL 12,497 December 31, 2018. There is a net financing period of January 1 - De

clopment expenses, TL 1,490 to general administrative velopment costs depreciation amount and TL 5,504 are to research and deve completed project de to s sold, TL 602 t . TL 394 to unc[,] goods u current period depreciation costs to cost of goods expenses, TL 29 to marketing, sales and distribution expenses, included in the inventory.

As of 31 December 2018 there is no collateral, pledge and mortgage on property, plant and equipment. At the date of reporting, Group's property, plants and equipment is insured for TL 3,2 billion.

Aksa Akrilik	Kimya	Sanayi	ii A.S	j. 📃

(Amounts expressed in thousands of Turkish Lira ("TL") unless otherwise indicated.)

	1 January 2019	Additions	Disposals	Transfers ^(*)	Currency translation differences	31 December 2019
Cost Rights Development cost Other intangible assets	59,840 22,514 7,462	6,147 5,851 -		- 251	377 -	66,364 28,365 7,71 <u>3</u>
	89,816	11,998		251	377	102,442
Accumulated depreciation Rights Development cost Other intangible assets	8,065 10,782 6,216	2,286 1,692 681		1 1 1	314	10,665 12,474 6,897
	25,063	4,659		ı	314	30,036
Net book value	64,753					72,406
	1 January 2018	Additions	Disposals	Transfers ^(*)	Currency translation differences	31 December 2018
Cost Rights Development cost Other intangible assets	75,842 13,617 5,924	15,810 8,970 1,314	- (73) -	(32,200) - 224	88 ' '	59,840 22,514 7,462
	95,383	26,094	(73)	(31,976)	388	89,816
Accumulated depreciation Rights Development cost Other intangible assets	5,946 10,293 5,430	1,832 489 786			287 -	8,065 10,782 6,216
	21,669	3,107			287	25,063
Net book value	73,714					64,753

Notes to the Consolidated Financial Statements for the Year Ended 31 December 2019 (Amounts expressed in thousands of Turkish Lira ("TL") unless otherwise indicated.)

Current period depreciation expenses TL 1,919 (2018: TL 2,168) cost the goods sold, TL 1,694 (2018: TL 489) research and development expenses, TL 1,008 (2018: TL 450) general administrative expenses, TL 38 (2018: TL Zero) is included in marketing, sales and distribution expenses.

Goodwill

The goodwill balance with the carrying amount of TL 5,989 (2018: TL 5,989) as of 31 December 2019 resulted from the acquisition of 50% shares of Ak-Tops Tekstil Sanayi A.Ş. during 2007.

There is no impairment in the goodwill's book value.

NOTE 15 - PROVISIONS, CONTINGENT ASSETS AND LIABILITIES

Provisions:

	31 December 2019	31 December 2018
Provision for litigation	714	1,414

Contingent assets and liabilities are as follows:

a) The details of guarantees, pledges and mortgages given to the third parties by the Group are as follows:

	31 December 2019	31 December 2018
Collaterals given	556,050	574,154
Guarantees given	347,249	318,220
Total	903,299	892,374

b) Details of guarantees received for trade receivables are as follows:

	31 December 2019	31 December 2018
	570 705	570.074
Credit insurance limits	573,765	578,274
Pledges received	124,486	127,864
Share pledges	118,804	-
Guarantee cheques and notes received	104,922	139,521
Confirmed/unconfirmed letters of credit	25,597	32,615
Guarantee letters received	3,130	9,054
Limits of Direct Debiting System ("DDS")	11,999	12,298
Total	962,703	899,626

Integrated Annual Report 2019

Notes to the Consolidated Financial Statements

for the Year Ended 31 December 2019

(Amounts expressed in thousands of Turkish Lira ("TL") unless otherwise indicated.)

c) Given Collaterals, Pledges, Mortgages ("CPM"):

	31 December 2019	31 December 2018
A. CPM given on behalf of the Company's		
legal personality	903,299	892,374
		700 200
- USD	757,501	769,389
- EUR	125,196	94,334
- Turkish Lira - Other	20,602	28,651
	-	
B. CPM given on behalf of fully consolidated subsidiaries	-	-
C. CPM given for continuation of its economic		
activities on behalf of third parties	-	-
- US Dollars	_	
D. Total amount of other CPM given		_
i) Total amount of CPM given on behalf of the		
majority shareholder	-	-
ii) Total amount of CPM given to on behalf of other		
, group companies which are not in scope of B and C	_	-
iii) Total amount of CPM given on behalf of		
third parties which are not in scope of C	-	-
Tabal	002 200	002.274
Total	903,299	892,374

As of 31 December 2019, since Company does not have any other CPMs given (D), ratio to equity is zero (31 December 2018: Zero).

NOTE 16 - EMPLOYEE BENEFIT OBLIGATIONS

Payables for employee benefit obligations	31 December 2019	31 December 2018
Social security premiums payable	4,051	3,305
Payables to employees	21	110
Total	4,072	3,415
Current provisions for employee benefits	31 December 2019	31 December 2018
Provision for performance premium	12,000	7,010
	1,103	710
Provision for unused vacation rights	=)=00	

Notes to the Consolidated Financial Statements

for the Year Ended 31 December 2019

(Amounts expressed in thousands of Turkish Lira ("TL") unless otherwise indicated.)

Non-current provisions for employee benefits	31 December 2019	31 December 2018
Provision for employee termination benefits		
and employee termination incentive	30,780	22,179

Provision for employee termination benefits

Employee termination benefit provision is recorded according to the following descriptions.

Under the Turkish Labor Law, the Company is required to pay termination benefits to each employee who has completed one year of service and left from the group or retired, completed 25 service years (20 for women) and who reaches the retirement age (58 for women and 60 for men), whose employment is terminated without due cause, is called up for military service or passed away. Since the legislation was changed on 23 May 2002, there are certain transitional provisions relating to length of service prior to retirement.

The liability for employee termination benefits is not legally subjected to any funding and there is no condition for funding.

The provision has been calculated by estimating the present value of the future probable obligation of the Company arising from the retirement of employees.

TAS 19 'Employee Benefits' require actuarial valuation methods to be developed to estimate the enterprise's obligation under defined benefit plans. Accordingly the following actuarial assumptions have been used in the calculation of the total liability:

	31 December 2019	31 December 2018
	4.00	
Discount rate (%)	4,96	6,86
Probability of retirement (%)	98,25	98,25

The principal assumption is that the maximum liability for each year of service will increase in line with inflation. Thus, the discount rate applied represents the expected real rate after adjusting for the anticipated effects of future inflation. As the maximum liability is revised once every six months, the maximum amount of TL 6.730 effective from 1 January 2020 (1 January 2019: TL 6.018) has been taken into consideration in calculating the reserve for employment termination benefit of the Group.

Movements in the Provision for employee termination benefits and employee termination incentive are as follows:

	2019	2018
Balances as of 1 January	22,179	24,178
Service cost	3,183	4,217
Interest cost	1,100	1,659
Compensation paid	(3,662)	(5,897)
Actuarial loss / (gain)	7,980	(1,978)
Balances as of 31 December	30,780	22,179

(Amounts expressed in thousands of Turkish Lira ("TL") unless otherwise indicated.)

NOTE 17 - OTHER ASSETS AND LIABILITIES

a) Other current assets:

	31 December 2019	31 December 2018
Value Added Taxes ("VAT") receivables	106,028	167,927
Other	251	330
Total	106,279	168,257

b) Prepayments - Short-term:

	31 December 2019	31 December 2018
Prepaid expenses	4,749	5,772
Advances given	23,829	2,519
Total	28,578	8,291

c) Prepayments - Long-term:

	31 December 2019	31 December 2018
Advances given for purchase of		
property, plant and equipment	28,253	8,048
Prepaid expenses	89	39
Total	28,342	8,087

d) Deferred Income:

	31 December 2019	31 December 2018
Income from future period	46,740	-
Order advances received	8,026	6,170
Total	54,766	6,170

e) Other long-term liabilities:

	31 December 2019	31 December 2018
Deposits and guarantees received	13,318	

Notes to the Consolidated Financial Statements for the Year Ended 31 December 2019

(Amounts expressed in thousands of Turkish Lira ("TL") unless otherwise indicated.)

NOTE 18 - DERIVATIVE FINANCIAL INSTRUMENTS

	31 Dece	31 December 2019		31 December 2018	
	Asset	Liability	Asset	Liability	
For hedging purposes	646	-	3,273	_	
Total	646	-	3,273	_	

Derivative financial instruments for hedging purposes:

	31 December 2019		31 Dece	ember 2018
	Contract amount USD (thousand)	Fair value Asset amount TL	Contract amount USD (thousand)	Fair value Asset amount TL
Interest rate swap	13,333	646	28,333	3,273

Derivative financial instruments are initially recognized in the balance sheet at cost (including transaction cost) and are subsequently re-measured at their fair value. Group accepts that initial costs of derivative financial instruments are equal to their fair value. Derivative financial instruments of the Group generally consist of forward foreign exchange contracts and interest rate swap instruments.

The Group designates to transactions that protect against effect of profit/loss (protection of cash flow risk) and cash flows transactions, which are likely to happen and relation can be established with certain risk or registered asset or liability, caused with specific reason on the date of derivative contract is signed.

These derivative financial instruments are recognized as derivative financial instruments for hedging purposes in the consolidated financial statements, provided that they provide an effective protection against the risks economically and also meet the necessary conditions in terms of risk accounting. The Group has shown its gains and losses related to the financial hedging transaction, which is considered as effective, in the income statement by evaluating the conditions that must bear in terms of risk accounting.

When a hedging instrument expires or is sold, or when a hedge no longer meets the criteria for hedge accounting, or when a committed or forecasted transaction is no longer expected to occur, the cumulative gain or loss that was reported in equity is immediately transferred to the consolidated income statement. The realization of promised or probable future transactions are recorded in the income statement, if not realized, accumulated gains or losses are recognized as profit/ (loss) in the consolidated financial statements.

At 31 December 2019, fixed interest rates are 1.13% and 1.35% (31 December 2018: 1.13% and 1.35%). Main floating interest rates that Group is subject to are EURIBOR and LIBOR.

Notes to the Consolidated Financial Statements for the Year Ended 31 December 2019 (Amounts expressed in thousands of Turkish Lira ("TL") unless otherwise indicated.)

Derivative financial instruments held for trading

The Group in accordance with its risk policies, is able to make option contracts regarding to foreign exchange trading transactions. The mentioned option transactions are accounted as derivative financial instruments held for trading in the consolidated financial statements, as they do not qualify for hedge accounting and changes in fair value of these financial instruments are recognized in the consolidated statement of income.

NOTE 19 - EQUITY

Aksa has adopted the registered share capital system applicable to companies registered on the CMB and set a limit on its registered share capital representing type of registered shares with a nominal value of Kr 1. Historical, authorized and issued capital of Aksa as of 31 December 2019 and 2018 is presented below:

	31 December 2019	31 December 2018
Limit on registered share capital	425,000	425,000
Issued share capital	185,000	185,000

The Group's shareholders and their respective shareholding structure as follows:

	31 December		31 December	
	Share %	2019	Share %	2018
Akkök Holding	39.59	73,237	39.59	73,237
Emniyet Ticaret ve Sanayi A.Ş.	18.72	34,638	18.72	34,638
Other	41.69	77,125	41.69	77,125
	100.00	185,000	100.00	185,000
Inflation adjustments on capital		195,175		195,175
Total paid-in share capital		380,175		380,175

The approved and paid-in share capital of the Company consists of 18,500,000,000

(31 December 2018: 18,500,000,000) shares issued on bearer with a nominal value of Kr 1

(31 December 2018: Kr 1) each. All shareholders have same rights and there are not issued different type of shares such as privilege. Adjustment to share capital represents the difference between the amounts of the restatement effect of cash and cash equivalents contributions to share capital and the amounts before the restatements.

The legal reserves consist of first and second reserves, appropriated in accordance with the Turkish Commercial Code ("TCC"), The TCC stipulates that the first legal reserve is appropriated out of statutory profits at the rate of 5% per annum, until the total reserve reaches 20% of the Company's paid-in capital. The second legal reserve is appropriated at the rate of 10% per annum of all cash distributions in excess of 5% of the paid-in capital. According to the TCC, the legal reserve does not exceed half of the capital or issued capital can be used only to offset losses, to continue the business when things did not go well or to get ahead of unemployment and to take favourable measures to manage its results.

Notes to the Consolidated Financial Statements for the Year Ended 31 December 2019 (Amounts expressed in thousands of Turkish Lira ("TL") unless otherwise indicated.)

In accordance with TAS, the Company has to classify the above mentioned amounts under "Restricted reserves", the amount of restricted reserves is TL 179,838 as of 31 December 2019 (31 December 2018: TL 160,293). This amount fully consists of legal reserves.

In accordance with the CMB regulations effective until 1 January 2008, the inflation adjustment differences arising at the initial application of inflation accounting which are recorded under "accumulated losses" could be netted off from the profit to be distributed based on CMB profit distribution regulations. In addition, the aforementioned amount recorded under "accumulated losses" could be netted off with net income for the period, if any, undistributed prior period profits, and inflation adjustment differences of extraordinary reserves, legal reserves and capital, respectively.

In accordance with the CMB regulations effective until 1 January 2008, "Capital, Share Premiums, Legal Reserves, Special Reserves and Extraordinary Reserves" were recorded at their statutory carrying amounts and the inflation adjustment differences related to such accounts were recorded under "inflation adjustment differences" at the initial application of inflation accounting. "Equity inflation adjustment differences" could have been utilized in issuing bonus shares and offsetting accumulated losses, carrying amount of extraordinary reserves could have been utilized in issuing bonus shares, cash dividend distribution and offsetting accumulated losses.

In accordance with the Communiqué No:XI-29 and related announcements of CMB, effective from 1 January 2008, "Share Capital", "Restricted Reserves" and "Share Premiums" shall be carried at their statutory amount. The valuation differences shall be classified as follows:

- The difference arising from the "Paid-in Capital" and if has not been transferred to capital yet, shall be classified under the "Adjustments to Share Capital", following the "Paid-in capital";

- The difference due to the inflation adjustment of "Restricted Reserves" and "Share Premium" and the amount has not been utilized in dividend distribution or capital increase yet, shall be classified under "Retained Earnings".

Other equity items shall be carried at the amounts calculated based on CMB Financial Reporting Standards.

Adjustment to share capital has no use other than being transferred to paid-in share capital.

Dividend Distribution

Regarding the dividend distribution, the entities have to distribute their profits under the scope of CMB Communiqué Serial: II-19.1, their articles of association and their previously publicly declared profit distribution policies.

Besides that, it is regulated that companies which are obligated to prepare consolidated financial statements under CMB policies, if it's allowed in their statutory reserves, amount of profit available for distribution, in accordance with CMB Communiqué No. II -14.1 announced publicly consolidated financial statements taking their net profit of the period into account.

(Amounts expressed in thousands of Turkish Lira ("TL") unless otherwise indicated.)

In the case of making decision on dividend payment, dividend is paid in cash or is distributed as "bonus shares" to shareholders by adding dividend to capital or distributed cash and bonus shares in certain amounts according to the decision that is taken by the general assembly of the company.

In the ordinary general meeting of the company dated April 2, 2019, in accordance with the Turkish Commercial Code and the Company's Articles of Association, the distributable profit of 2018 amounted to TL 19,545. The Group has decided to set aside Legal Reserves and to pay TL 204,703 (2018: TL 207,200) of the gross profit share (TL 1,1065 per share). Dividend payments were completed on April 11, 2019.

Repurchased shares

In accordance with the decision taken by the Board of Directors on 9 May 2018, a share repurchase program was initiated. In the scope of the program, a total of 3,675,059 shares, which correspond to 1.99% of the Company's capital were repurchased for TL 38,027, until 31 December 2019 (31 December 2018: a total of 2,878,534 shares, which correspond to 1.56% of the Company's capital were repurchased for TL 31,464)

Financing of share repurchases was provided by the Company's internal resources. As of January 23, 2020, all of the shares bought back were sold at a price of TL 13,87 (expressed in TL), and a profit of TL 12,947 occurred, excluding dividends. The profit will be accounted under equity (Note 30).

NOTE 20 - REVENUE AND COST OF SALES

Sales and cost of goods sold for the years ended 31 December 2019 and 2018 are as follows:

	31 December 2019	31 December 2018
Domestic sales	2,220,224	2,075,227
Export sales	1,562,514	1,609,881
	(4, 575)	(0.10)
Less: Sales returns	(1,875)	(346)
Less: Other discounts	(134,963)	(147,214)
Net sales income	3,645,900	3,537,548
Cost of sales (-)	(3,025,933)	(2,916,366)
Gross profit	619,967	621,182

Notes to the Consolidated Financial Statements for the Year Ended 31 December 2019

(Amounts expressed in thousands of Turkish Lira ("TL") unless otherwise indicated.)

NOTE 21 - EXPENSES BY NATURE

Cost of sales, marketing expenses, general administrative expenses and research and development expenses by nature for the years ended as of 31 December 2019 and 2018 are as follows;

	31 December 2019	31 December 2018
Raw materials and goods	2,693,061	2,614,138
Employee benefits	151,120	129,283
Depreciation and amortization	111,298	89,829
Consumables	48,420	47,412
Commission expenses	45,093	43,693
Export expenses	24,932	28,057
Maintenance, repair and cleaning expenses	24,854	23,891
Information technologies expense	10,567	8,829
Insurance expenses	8,272	6,830
Consultancy and audit expenses	6,835	15,839
Rent expenses	5,079	8,458
Other	54,066	59,392
Total	3,183,597	3,075,651

NOTE 22 - OTHER INCOME / EXPENSES FROM OPERATING ACTIVITIES

Income from other operating activities by nature for the years ended as of 31 December 2019 and 2018 are as follows;

	31 December 2019	31 December 2018
Foreign exchange income from trading transac-tions	166,941	503,684
Interest income from credit sales	31,316	31,099
Scrap sales income	4,322	3,488
Other	2,874	886
Total	205,453	539,157

Expense from other operating activities by nature for the years ended as of 31 December 2019 and 2018 are as follows;

	31 December 2019	31 December 2018
Foreign exchange expense from trading transac-tions	129.914	450.470
	/	450,470
Provision for doubtful receivables (Note 8)	28,086	244
Interest expense from credit purchases	12,183	13,617
Other	1,487	5,004
Total	171,670	469,335

(Amounts expressed in thousands of Turkish Lira ("TL") unless otherwise indicated.)

NOTE 23 - INCOME FROM INVESTMENT ACTIVITIES

Income from investment activities for the years ended at 31 December 2019 and 2018 are as follows:

	31 December 2019	31 December 2018
Rent income	4,424	6,859
Income from fixed asset sales	2,556	10,022
Total	6,980	16,881

NOTE 24 - FINANCIAL INCOME/COSTS (EXPENSE)

Financial income for the years ended at 31 December 2019 and 2018 are as follows:

	31 December 2019	31 December 2018
Foreign exchange income	246,089	829,675
Interest income	35,151	44,448
Total	281,240	874,123

Financial costs for the years ended at 31 December 2019 and 2018 are as follows:

347,019	1,104,570
547,015	1,104,370
70,749	50,111
117 769	1,154,681
	417,768

NOTE 25 - TAX ASSETS AND LIABILITIES

Tax expenses for the years ended at 31 December 2019 and 2018 are as follows:

	31 December 2019	31 December 2018
Current period corporate tax	(61,369)	(35,736)
Deferred tax (expense) / income	(8,501)	3,457
Total tax expense	(69,870)	(32,279)

Notes to the Consolidated Financial Statements for the Year Ended 31 December 2019

(Amounts expressed in thousands of Turkish Lira ("TL") unless otherwise indicated.)

Corporate Tax

The Group is subject to corporate tax valid in Turkey. Tax liability provisions are determined in accordance with the current year financial activities.

The corporate tax rate in Turkey is 20%. However, according to the Provisional Article 10 added to the Corporate Tax Law, the corporate tax rate of 20% will increase to 22%, which will correspond to the corporate earnings of the taxation periods of the years 2018, 2019 and 2020 (for the institutions that have been appointed for the special accounting period). Corporate tax rate is applied to the income of the corporation which is the result of adding the expenses that are not accepted as deduction in accordance with the tax legislation of the corporation and deduction of the exemptions and discounts in the tax laws. Losses can be carried forward for a maximum period of 5 years to be deducted from the taxable profit to be incurred in future years. However, the losses cannot be deducted from the profits of the previous years.

There is no agreement with the tax authorities on the tax payable in Turkey. The corporate tax declaration is given on the 25th day of the fourth month following the month of the closing of the accounting period and is paid until the end of the month.

Companies declare their temporary tax, which is equal to 20% of their quarterly financial income (22% for taxation periods of 2018, 2019 and 2020) until the 17th day of the second month following that period. The temporary tax paid during the year belongs to that year and is deducted from the corporation tax that will be calculated on the tax declaration of the institutions to be given in the following year. If the temporary tax amount paid still left after the deduction, this amount can be refunded as cash or offset.

Income Withholding Tax

Dividends paid to non-resident corporations, which have a place of business in Turkey, or resident corporations are not subject to withholding tax. Otherwise, dividends paid are subject to withholding tax at the rate of 15%. An increase in capital via issuing bonus shares is not considered as a profit distribution.

Deferred Income Tax Assets and Liabilities

The Company calculates deferred tax assets and liabilities considering the effect of temporary differences arising from different valuation of balance sheet items according to TAS and statutory financial statements. Such temporary differences usually result from the recognition of revenue and expenses in different reporting periods according to TAS and Tax Code.

The tax rate used in calculating deferred tax assets and liabilities is 20% and 22% compared to the period when temporary differences disappear (2018: 20% and 22%).

(Amounts expressed in thousands of Turkish Lira ("TL") unless otherwise indicated.)

The breakdown of cumulative temporary differences and deferred income tax assets and liabilities provided using enacted tax rates as of 31 December 2019 and 2018 are as follows:

	Temporary taxable differences		20101	rred income tax sset/liability
	31 December 31 December		31 December	31 December
	2019	2018	2019	2018
Property, plant and equipment				
and intangible assets	(168,890)	(117,926)	(33,393)	(22,540)
Inventories	(34,864)	5,227	(7,670)	1,150
Right-of-use assets	(14,804)	-	(3,013)	-
Trade payables	(2,657)	(2,976)	(585)	(655)
Derivative instruments	(646)	(3,273)	(142)	(720)
Deferred income tax liabilities			(44,803)	(22,765)
Deferred income	46,877		10 212	
	40.0//			
		22 000	10,313	1 662
Employee termination benefits	31,882	- 22,899 1,859	6,433	
Employee termination benefits Trade receivables	31,882 21,756	- 22,899 1,859 -	6,433 4,786	
Employee termination benefits	31,882		6,433	409
Employee termination benefits Trade receivables Lease payables Other short-term liabilities	31,882 21,756 15,585	1,859	6,433 4,786 3,429	409 1,035
Employee termination benefits Trade receivables Lease payables	31,882 21,756 15,585	1,859	6,433 4,786 3,429 1,595	4,663 409 1,035 6,107

Movement for the deferred income tax liabilities for the periods ended at 31 December 2019 and 2018 are as follows:

	2019	2018
4 1	46.650	40.024
1 January	16,658	19,924
Current period deferred tax (expense) / income	8,501	(3,457)
Associated with equity	(6,781)	396
Currency translation differences	(131)	(205)
31 December	18,247	16,658
	31 December 2019	31 December 2018
Calculated corporate income tax	61,369	35,736
Amount offset from VAT receivables and prepaid corporate taxes	(55,171)	(27,940)
Current tax liabilities, current	6,198	7,796

Notes to the Consolidated Financial Statements for the Year Ended 31 December 2019

(Amounts expressed in thousands of Turkish Lira ("TL") unless otherwise indicated.)

The reconciliation of tax expenses stated in consolidated income statements for the years ended 31 December 2019 and 2018 are as follows:

	31 December 2019	31 December 2018
Profit before tax in the consolidated financial statements	347,552	256,575
Expected tax expense of the Group (22%)	76,461	56,447
The effect of application of equity method	18,986	11,467
Investment incentives	(46,775)	(14,247)
Discounts and exemptions	(8,405)	(13,380)
Revaluation effect	-	(96,919)
Additions	8,981	7,626
Tax effect (22%)	(5,987)	(23,200)
Tax rate effect (20%)	(604)	(968)
Current period tax expense of the Group	69,870	32,279

NOTE 26 - EARNINGS PER SHARE

Earnings per share disclosed in the consolidated statements of income are determined by dividing the net income by the weighted average number of shares that have been outstanding during the period. The earnings per share calculation for the years ended 31 December 2019 and 2018 as follows:

	31 December 2019	31 December 2018
Net income attributable to the		
equity holders of the parent $(TL)^{(*)}$ (A)	277,681,617	224,295,974
Weighted average number		
of shares (B)	18,500,000,000	18,500,000,000
Earnings per share (Kr) (A/B)	1.50	1.21

(*) Amounts expressed in Turkish Lira.

(Amounts expressed in thousands of Turkish Lira ("TL") unless otherwise indicated.)

NOTE 27 - RELATED PARTY DISCLOSURES

a) Short-term trade receivables due from related parties

As of 31 December 2019 and 2018, trade receivables from related parties are as follows:

	31 December 2019	31 December 2018
Ak-Pa Tekstil İhracat Pazarlama A.Ş.("Ak-Pa") ^{(*)(1)} DowAksa İleri Kompozit Malzemeler San. Ltd. Şti.	212,492	270,798
("DowAksa") ⁽²⁾	29,460	13,947
Akkim Kimya San. ve Tic. A.Ş. ("Akkim") ⁽¹⁾	10,091	12,316
Other	3,233	439
Less: Unearned finance income on credit sales (-)	(1,230)	(1,373)
Total	256,046	296,127

^(*) Foreign sales are made through Ak-Pa, the foreign trade company of the Group, and the balance consists of trade receivables arising from these transactions.

As of December 31, 2019 and 2018, trade receivables in foreign currency have a maturity of three (3) months and are discounted using an average annual interest rate of 3.7% (December 31, 2018: 4%) in USD terms.

b) Short-term trade payables due to related parties

As of 31 December 2019 and 2018, short-term trade payables to related parties are as follows:

	31 December 2019	31 December 2018
Ak-Pa ⁽¹⁾	15,824	23,271
Akkim ⁽¹⁾	15,654	12,426
Yalova Kompozit ve Kimya İhtisas	,	,
Organize Sanayi Bölgesi ("Yalkim OSB") ⁽⁴⁾	2,744	1,394
Dinkal Sigorta Acenteliği A.Ş. ^{(**)(1)}	1,785	2,595
Aktek Bilgi İşlem Tekn. San. ve Tic. A.Ş. ⁽¹⁾	1,292	1,848
Akgirişim Müt. Müş. Çevre Tek. San. Tic. A.Ş. ("Akgirişim") ⁽⁴⁾	848	7,529
Akkök Holding ⁽³⁾	168	2,933
Other	65	311
Total	38,380	52,307

(**) Consists of balance to be paid to insurance companies by means of Dinkal Sigorta Acenteliği A.Ş.

As of December 31, 2019 and 2018, trade receivables have an average maturity of one (1) month.

⁽¹⁾ Akkök Holding subsidiary

- ⁽²⁾ Company's joint venture
- ⁽³⁾ Company main shareholder

⁽⁴⁾ Other related parties

Notes to the Consolidated Financial Statements for the Year Ended 31 December 2019 (Amounts expressed in thousands of Turkish Lira ("TL") unless otherwise indicated.)

c) Other receivables due to related parties

Other receivables from related parties as of 31 December 2019 and 2018 are as follows:

	31 December 2019	31 December2018
DowAksa - Receivables arising from financial		
leasing agreement ⁽²⁾	13,843	24,678
Other short-term receivables	13,843	24,678

Receivables are shown as below in terms of period of the collection as of 31 December 2019 and 2018 are as follows:

	31 [December 2019		31	December 2018	3
	Principle	Interest	Total	Principle	Interest	Total
Between 0-3 months	-	-	-	-	-	-
Between 3-12 months	13,843	-	13,843	24,678	-	24,678
	13,843	-	13,843	24,678	-	24,678

d) Advances Given

Advances given to related parties for the year ended as of 31 December 2019 and 2018 are as follows:

	31 December 2019	31 December 2018
Akgirişim ⁽⁴⁾	1,836	1,716
Akgirişim ⁽⁴⁾ Yalkim OSB ⁽⁴⁾	1,291	-
Total	3,127	1,716

Advances given to related parties consist of advance payment related to various investment projects in the facilities located in Yalova.

⁽¹⁾ Akkök Holding subsidiary
 ⁽²⁾ Company's joint venture
 ⁽³⁾ Company main shareholder
 ⁽⁴⁾ Other related parties

(Amounts expressed in thousands of Turkish Lira ("TL") unless otherwise indicated.)

e) Sales

Sales to related parties for the years ended December 31, 2019 and 2018 are as follows:

	31 December 2019	31 December 2018
Ak-Pa ^{(*)(1)}	1,611,178	1,623,154
Akkim ⁽¹⁾	95,315	98,386
DowAksa ⁽²⁾	70,256	48,821
Sakarya Elektrik Perakende Satış A.Ş ("Se-paş")(1)	18,815	-
Other	11,973	5,761
Total	1,807,537	1,776,122

^(*) The sales to Ak-Pa consist of export sales to third parties via Ak-Pa.

Other sales to related parties mainly consist of rent income, steam energy, auxiliary material and electricity sales.

f) Purchases of goods and services

Product and service purchases from related parties for the years ended 31 December 2019 and 2018 are as follows:

	31 December 2019	31 December 2018
Akkim ⁽¹⁾	101,267	92,646
Ak-Pa ⁽¹⁾	25,871	24,722
Yalkim OSB ⁽⁴⁾	25,685	40,506
Akgirişim ⁽⁴⁾	23,798	37,224
Dinkal Sigorta Acenteliği A.Ş. ^{(*)(1)}	16,590	15,008
Aktek Bilgi İşlem Tekn. San. ve Tic. A.Ş. ⁽¹⁾	10,731	13,513
Akkök Holding ⁽³⁾	794	9,705
Other	8,228	4,143
Total	212,964	237,467

^(*) Purchases comprise insurance payments for which Dinkal Sigorta Acenteliği A.Ş. acts as an agent.

Purchases from related parties; chemicals, insurance, contracting, consultancy, commission, rent, land-land, OSB expense share and various service purchases.

⁽¹⁾ Akkök Holding bağlı ortaklığı
 ⁽²⁾ Şirket'in iş ortaklığının bağlı ortaklığı
 ⁽³⁾ Şirket'in hissedarı
 ⁽⁴⁾ Diğer ilişkili taraflar

Notes to the Consolidated Financial Statements

for the Year Ended 31 December 2019

(Amounts expressed in thousands of Turkish Lira ("TL") unless otherwise indicated.)

g) Interest Income:

As of the balance sheet date, the Group has purchased private sector bonds with variable interest coupon payments indexed to TRLIBOR every three (3) months with a maturity of 2 years (728 days), and interest income of TL 1,158 as of the period ended December 31, 2019. (December 31, 2018, TL Zero).

h) Benefits provided to key management personnel:

The Company defined its key management personnel as board of directors and members of the executive committee. Benefits provided to key management personnel as of 31 December 2019 and 2018 are as follows:

	31 December 2019	31 December 2018
Salary and other short-term employee benefits	9,609	9,293
Employment termination benefits	156	16
Post-employment benefits	-	-
Other long-term benefits	-	-
Share based compensations	-	-
Total	9,765	9,309

Benefits provided to the Board of Directors, for the years ended 31 December 2019 and 2018 are as follows:

	31 December 2019	31 December 2018
Salary and other short-term employee benefits	1,591	1,243
Employment termination benefit	-	-
Post-employment benefits	-	-
Other long-term benefits	-	-
Share based compensations	-	
Total	1,591	1,243

(Amounts expressed in thousands of Turkish Lira ("TL") unless otherwise indicated.)

NOTE 28 - NATURE OF LEVEL OF RISK DERIVED FROM FINANCIAL INSTRUMENTS

Financial risk factors

The Groups principal financial instruments are cash and cash equivalents, trade receivables and financial liabilities. The main purpose of these financial instruments is to generate financing resources for the Group's operations. The Group has various other financial instruments such as trade debtors and trade creditors, which arise directly from its operations. The main risks arising from the Group's financial instruments are liquidity risk, foreign currency risk and credit risk. The Group management reviews and agrees policies for managing each of the risks as summarized below.

Credit risk

Credit risk is the risk that one party to a financial instrument will fail to discharge an obligation and cause the other party to incur a financial loss. The Group attempts to control credit risk by monitoring credit exposures, limiting transactions with specific counterparties, and continually assessing the creditworthiness of the counterparties. It is the Group policy that all customers who wish to trade on credit terms are subject to credit screening procedures and the Group also obtains collaterals from customers when appropriate. In addition, receivable balances are monitored on an ongoing basis with the result that the Group's exposure to bad debts is not significant. Trade receivables are evaluated by management based on their past experiences and current economic condition, and are presented in financial statements net of provision for doubtful receivables (Note 8).

Trade Receivable Aging Analysis

Aging of the receivables which are overdue but not impaired is as follows:

Trade Receivables	31 December 2019	31 December 2018
1-30 days overdue	35,874	110,901
1-3 months overdue	21,619	64,988
3-12 months overdue	76,053	44,589
More than 12 months overdue	59,798	35,965
Total ^(*)	193,344	256,443
Secured with guarantees	162,362	240,202

 $^{(*)}$ TL 41,626 of the amount has been collected as of the date of the report (31 December 2018: TL 114,401)

Notes to the Consolidated Financial Statements for the Year Ended 31 December 2019

(Amounts expressed in thousands of Turkish Lira ("TL") unless otherwise indicated.)

31 December 2010	Trade receivables Related Dartice Thir	/ables Third Dartias	Other receivables Related Barties Thir	/ables Third Partias	Financial assets Bolated Parties	Deposits in banks Other
Maximum credit risk exposure as of reporting date	254,046	597,091	13,843	2,211	20,173	634,946
- Secured portion of maximum credit risk by guarantees ^(*)	191,605	489,228				
Net book value of financial assets either are not due or not impaired	220,527	436,568	13,843	2,211	20,173	634,946
Net book value of the expired or not impaired financial assets	33,519	159,825				
- Secured portion with guarantees	12,383	149,979	I	I	I	I
Net book value of impaired assets		698	I	I	ı	I
- Matured (gross book value)	·	47,361	I	I	ı	I
- Impairment (-) (Note 8)		(46,663)	1	I	ı	I
- Secured portion with guarantees	I	(698)	'	I	ı	·
Off balance sheet credit risks		,	I		ı	

(Amounts expressed in thousands of Turkish Lira ("TL") unless otherwise indicated.)

31 December 2018	Trade receivables Related Parties Thir	vables Third Parties	Other receivables Related Parties Thir	/ables Third Parties	rinanuai assets Related Parties	banks Other
Maximum credit risk exposure as of reporting date	296,127	624,081	24,678	2,242	ı	837,667
- Secured portion of maximum credit risk by guarantees ⁽¹⁾	240,674	503,910				
Net book value of financial assets either are not due or not impaired	256,802	406,265	24,678	2,242	ı	837,667
Net book value of the expired or not impaired financial assets	39,325	217,118	ı	ı	ı	I
- Secured portion with guarantees	38,897	201,305	I	I	I	,
Net book value of impaired assets	I	698	ı	I	ı	,
- Matured (gross book value)	I	28,379	ı	ı	ı	,
- Impairment (-) (Note 8)	1	(27,681)	I	I	ı	,
- Secured portion with guarantees	I	(698)	I	I	I	,
Off balance sheet credit risks	1		ı	ı	ı	I

Notes to the Consolidated Financial Statements for the Year Ended 31 December 2019 (Amounts expressed in thousands of Turkish Lira ("TL") unless otherwise indicated.)

Foreign Exchange Risk

The Group is exposed to foreign exchange risk arising from the ownership of foreign currency denominated assets and liabilities in the translation of the Turkish Lira. The exchange rate risk is monitored by analyzing the foreign currency position. The Group is exposed to foreign exchange risk arising from the ownership of foreign currency denominated assets and liabilities.

Foreign currency position presented in TL is as follows:

	31 De	ecember 2019	31 De	ecember 2018
	TL	USD	TL	USD
	equivalent	equivalent ^(*)	equivalent	equivalent ^{(*}
	1 205 242	202.012	1 651 704	242.07/
Assets	1,205,343	202,913	1,651,784	313,974
Liabilities	2,353,169	396,143	2,648,086	503,352
Net balance sheet position	(1,147,826)	(193,230)	(996,302)	(189,378)
derivative instruments in foreign currency Net foreign currency asset				
/ (liability) position	(1,147,826)	(193,230)	(996,302)	(189,378)
Stocks under natural hedge ^(**)	636,726	107,189	449,818	85,502
Amounts subject to cash flow hedge accounting	368,528	62,040	-	
Net foreign currency position				
	(142,572)	(24,001)	(546,484)	(103,876)

^(*) Amounts equivalent to US Dollars are calculated by dividing TL equivalent positions by US dollar as of balance sheet dates and expresses thousand USD unless otherwise stated.

^(**) The Group limits the foreign currency risk arising net foreign currency financial liabilities and trade payables by reflecting exchange rate changes in product sales prices. As of the related date, the Group has total raw material, work in process and finished goods.

(***) As of 31 December 2019, the principal amount of the loans amounting to USD 37,308 thousand and EUR 22,090 thousand, which are defined as hedging instruments, and the amount of the hedged items were matched. As a result of the activity test carried out in this context, the Group determined that the entire transaction was effective. As of the period, the total pre-tax amount recognized under "Other Comprehensive Income" is TL 23,569 thousand, and the amount transferred from other comprehensive income in the period is TL 21.163 thousand. Ineffective portion occurs when sales and credit payments are not realized on the same dates and ineffective portion is insignificant as of the reporting period.

As

Notes to the Consolidated Financial Statements

for the Year Ended 31 December 2019

(Amounts expressed in thousands of Turkish Lira ("TL") unless otherwise indicated.)

Foreign currency position as of 31 December 2019 and 2018 are as follows:

		31 Decemb	er 2019	
	TL equivalent	USD position	EUR position	Other
1. Trade Receivables	568,309	82,315	8,894	20,192
2 a. Monetary Financial Assets)				
(including cash and bank accounts)	493,186	45,908	32,700	3,009
2 b. Non-monetary Financial Assets	-	-	-	-
3. Other	13,843	2,330	-	-
4. Current Assets (1+2+3)	1,075,338	130,553	41,594	23,201
5. Trade Receivables	130,005	21,886	-	-
6 a. Monetary Financial Assets	-	-	-	-
6 b. Non-monetary Financial Assets	-	-	-	-
7. Other	-	-	-	-
8. Non-Current Assets (5+6+7)	130,005	21,886	-	-
9. Total Assets (4+8)	1,205,343	152,439	41,594	23,201
10. Trade Payables	872,610	140,451	5,684	501
11. Financial Liabilities	961,346	143,897	16,023	-
12 a. Monetary Other Liabilities	-	-	-	-
12 b. Non-monetary Other Liabilities	-	-	-	-
13. Short-Term Liabilities (10+11+12)	1,833,956	284,348	21,707	501
14. Trade Payables	-	-	-	-
15. Financial Liabilities	505,912	52,101	29,535	-
16 a. Other Monetary Liabilities	13,301	-	2,000	-
16 b. Other Non-monetary Liabilities	-	-	-	-
17. Long-Term Liabilities (14+15+16)	519,213	52,101	31,535	-
18. Total Liabilities (13+17)	2,353,169	336,449	53,242	501
19. Off Balance Sheet Derivative Items'				
Net Asset/(Liability) Position (19a-19b)	-	-	-	-
19 a. Off balance sheet derivative asset amount	-	-	-	-
19 b. Off balance sheet derivative liability amount	-	-	-	-
20. Net Foreign Currency Asset / (Liability)				
Position (9-18+19)	(1,147,826)	(184,010)	(11,648)	22,700
21. Monetary Net Foreign Currency				
Assets/(Liabilities) Position				
(=1+2a+5+6a-10-11-12a-14-15-16a)	(1,161,669)	(186,340)	(11,648)	22,700
22. Fair Value of Financial Instruments				
Used for Foreign Hedge	-	-	-	-
23. Amount of Hedged Foreign				
Currency Assets	636,726	107,189	-	-
24. Amount of Hedged Foreign				
Currency Liabilities	368,528	37,308	22,090	-

As of December 31, 2019, there is a net foreign currency deficit of TL 129,271 after natural hedge (December 31, 2018- TL 546,484) (Page 61).

Notes to the Consolidated Financial Statements

for the Year Ended 31 December 2019

(Amounts expressed in thousands of Turkish Lira ("TL") unless otherwise indicated.)

		31 Decemb	er 2018	
	TL equivalent	USD position	EUR position	Other
	007 101	1 4 2 4 6 2	40.075	
1. Trade Receivables	827,191	143,169	12,275	-
2 a. Monetary Financial Assets) (including cash and bank accounts)	799,915	118,836	28,571	2,506
2 b. Non-monetary Financial Assets		- 110,030	20,371	2,500
3. Other	24,678	4,691	_	_
4. Current Assets (1+2+3)	1,651,784	266,696	40,846	2,506
5. Trade Receivables	-			-
6 a. Monetary Financial Assets	-	-	-	-
6 b. Non-monetary Financial Assets	-	-	-	-
7. Other	-	-	-	-
8. Non-Current Assets (5+6+7)	-	-	-	-
9. Total Assets (4+8)	1,651,784	266,696	40,846	2,506
10. Trade Payables	732,033	133,590	4,843	36
11. Financial Liabilities	1,270,995	220,291	18,591	-
12 a. Monetary Other Liabilities	-	-	-	-
12 b. Non-monetary Other Liabilities	-	-	-	-
13. Short-Term Liabilities (10+11+12)	2,003,028	353,881	23,434	36
14. Trade Payables	-	-	-	-
15. Financial Liabilities	645,058	70,755	45,259	-
16 a. Other Monetary Liabilities	-	-	-	-
16 b. Other Non-monetary Liabilities	-	-	-	-
17. Long-Term Liabilities (14+15+16)	645,058	70,755	45,259	-
18. Total Liabilities (13+17)	2,648,086	424,636	68,693	36
19. Off Balance Sheet Derivative Items'				
Net Asset/(Liability) Position (19a-19b)	-	-	-	-
19 a. Off balance sheet derivative asset amount	-	-	-	-
19 b. Off balance sheet derivative liability amount	-	-	-	-
20. Net Foreign Currency Asset / (Liability)	(000 202)	(457.040)	(27.047)	2 470
Position (9-18+19)	(996,302)	(157,940)	(27,847)	2,470
21. Monetary Net Foreign Currency				
Assets/(Liabilities) Position	(1.020.020)	(162 621)	(27.047)	2 470
(=1+2a+5+6a-10-11-12a-14-15-16a) 22. Fair Value of Financial Instruments	(1,020,980)	(162,631)	(27,847)	2,470
Used for Foreign Hedge				
23. Amount of Hedged Foreign	-	-	-	-
Currency Assets	449,818	85,502	_	_
24. Amount of Hedged Foreign	447,010	03,302	-	-
	_	-	_	_
Currency Liabilities	-	-	_	

(Amounts expressed in thousands of Turkish Lira ("TL") unless otherwise indicated.)

31 December 2019	Profi	Profit/Loss		Equity
	Appreciation of	Depreciation of	Appreciation of	. Depreciation of
	foreign currency	foreign currency	foreign currency	foreign currency
In case 10% change of USD against TL				
USD net asset/ (liability)	(109,306)	109,306	30,285	(30,285)
Amount hedged for USD risk	22,162	(22,162)	(22,162)	22,162
USD net effect	(87,144)	87,144	8,123	(8,123)
In case 10% change of EUK against IL				
EUR net asset/ (liability)	(7,747)	7,747		
Amount hedged for EUR risk	14,691	(14,691)	(14,691)	14,691
EUR net effect	6,944	(6,944)	(14,691)	14,691
31 December 2018	Profi	Profit/Loss		Equity
	Appreciation of	Depreciation of	Appreciation of	Depreciation of
	foreign currency	foreign currency	foreign currency	foreign currency
In case 10% change of USD against TL				
USD net asset/ (liability)	(83,091)	83,091	28,666	(28,666)
Amount hedged for USD risk	T	I	I	I
USD net effect	(83,091)	83,091	28,666	(28,666)
In case 10% change of EUR against TL				
EUR net asset/ (liability)	(16,786)	16,786		
Amount hedged for EUR risk				
EUR net effect	(16.786)	16,786		

Notes to the Consolidated Financial Statements for the Year Ended 31 December 2019 (Amounts expressed in thousands of Turkish Lira ("TL") unless otherwise indicated.)

Interest Risk

The Group is exposed to interest risk arising from the borrowings interest rate changes. According to balance sheet position of the floating interest rate financial liabilities as of 31 December 2019, other things being constant, if the interest rate depreciate/ appreciate by 1%, profit before tax would TL 12 (31 December 2018: TL 6), capitalized financial cost on construction in progress would TL 12 (31 December 2018: TL 288).

	31 December 2019	31 December 2018
Fixed interest rate financial instruments		
Financial assets		
Cash and cash equivalents ^(*)	622,479	828,171
Financial liabilities		
Lease payables	15,585	-
USD borrowings (fixed due to interest rate swap)	851,134	1,253,768
TL borrowings	121,946	9
Floating interest rate financial instruments		
Financial assets		
Other financial investments (Note 5)	20,173	
Financial liabilities		
EUR borrowings	301,455	384,888
USD borrowings	313,135	277,396

^(*) Cash and cash equivalents consist of bank deposits with maturity less than three months.

Liquidity risk

Liquidity risk comprises the risks arising from the inability to fund the increase in the assets, the inability to cover the liabilities due and the operations performed in illiquid. In the framework of liquidity risk management, funding sources are being diversified, and sufficient cash and cash equivalents are held.

The breakdown of financial assets and liabilities according to their maturities is disclosed considering from balance sheet date to due date period. Financial assets and liabilities that have no certain due dates are classified in over one year column.

Notes to the Consolidated Financial Statements

for the Year Ended 31 December 2019

(Amounts expressed in thousands of Turkish Lira ("TL") unless otherwise indicated.)

31 December 2019		Contractual				
Expected or maturities per agreement	Book value	cash outflows	Up to 3 months	3-12 months	1-5 years	Over than 5 years
Non-derivative financial liabilities						
Financial liabilities	1,594,189	1,761,744	486,987	625,423	415,359	233,975
Trade payables	877,748	880,405	688,068	192,337	I	
Due to related parties	38,380	38,380	36,130	2,250	I	
	2,510,317	2,680,529	1,211,185	820,010	415,359	233,975
31 December 2018						
Expected or maturities	Book	Contractual cash	Up to	3-12	1-5	Over than
per agreement	value	outflows	3 months	months	years	5 years
Non-derivative financial liabilities						
Financial liabilities	1,900,858	2,012,046	444,982	840,970	477,490	248,604
Trade payables	721,593	724,569	532,232	192,337	I	I
Due to related parties	52,307	52,307	50,057	2,250		I
	2,674,758	2,788,922	1,027,271	1,035,557	477,490	248,604

Notes to the Consolidated Financial Statements for the Year Ended 31 December 2019

(Amounts expressed in thousands of Turkish Lira ("TL") unless otherwise indicated.)

Import and export information:

Import and export in TL according to their original currency for the years ended at 31 December 2019 and 2018 are as follows:

Export	31 December 2019	31 December 2018
EUR	692,161	508,952
USD	551,463	711,523
Other	318,890	389,406
Total	1,562,514	1,609,881

Total	2,247,002	2,183,966
Other	2,105	2,198
EUR	385,273	299,790
USD	1,859,624	1,881,978
Import	31 December 2019	31 December 2018

Capital risk management

The Group's objectives when managing capital are to safeguard the Group's ability to continue as a going concern in order to provide returns for shareholders and benefits for other stakeholders and maintain an optimal structure to reduce the cost of capital.

In order to maintain or adjust the capital structure, the Group may adjust the amount of dividends paid to shareholders, return capital to shareholders, issue new shares or sell assets to reduce debt.

Consistent with others in the industry, the Group monitors capital on the basis of the gearing ratio. This ratio is calculated as net debt divided by total capital. Net debt is calculated as total borrowings (including financial liabilities, trade payables and due to related parties, as shown in the consolidated balance sheet) less cash and cash equivalents. Total capital is calculated as equity, as shown in the consolidated balance sheet, plus net debt.

The ratio of net debt to equity is as follows:

	31 December 2019	31 December 2018
Total monetary liabilities ^(*)	2,510,317	2,674,758
Less: Cash and cash equivalents (Note 4)	(635,091)	(837,838)
Net debt	1,875,226	1,836,920
Total shareholders' equity	1,535,220	1,447,482
Total capital	3,410,446	3,284,402
Debt/equity ratio	55%	56%

^(*) Short-term and long-term liabilities comprised from trade payable to related parties and trade payables to other parties.

(Amounts expressed in thousands of Turkish Lira ("TL") unless otherwise indicated.)

NOTE 29 - FINANCIAL INSTRUMENTS

Fair value of financial instruments

Fair value is the amount at which a financial instrument could be exchanged in a current transaction between willing parties, other than in a forced sale or liquidation, and is best evidenced by a quoted market price, if one exists.

The estimated fair values of financial instruments have been determined by the Group, using available market information and appropriate valuation methodologies. However, judgment is necessarily required to interpret market data to estimate the fair value. Accordingly, the estimates presented herein are not necessarily indicative of the amounts the Group could realize in a current market exchange.

The following methods and assumptions are used to estimate the fair value of the financial instruments:

Financial assets

Monetary assets and liabilities denominated in foreign currencies have been translated at the exchange rates prevailing at the balance sheet dates. These balances are anticipated to close their book value.

The carrying values of significant portion of cash and cash equivalents are assumed to approximate to their fair value due to their short-term nature.

The carrying values of trade receivables are assumed to approximate to their fair value.

Financial liabilities

The fair values of short-term borrowings and trade payables are assumed to approximate to their carrying values due to their short-term nature.

The estimated fair values of foreign currency long-term borrowings are assumed to approximate to their carrying values due to bearing floating interest rates. The estimated fair values of long-term borrowings are calculated based on the effective market interest rates and the cash flow calculations are discounted accordingly (Note 7).

Fair Value Estimation:

Effective 1 January 2010, the group adopted the amendment to TFRS 7 for financial instruments that are measured in the balance sheet at fair value, this requires disclosure of fair value measurements by level of the following fair value measurement hierarchy:

Level 1: Quoted prices (unadjusted) in active markets for identical assets or liabilities.

Level 2: Inputs other than quoted prices included within level 1 that are observable for the asset or liability, either directly (that are, as prices) or indirectly (that are, derived from prices);

Level 3: Inputs for the asset or liability that are not based on observable market data (that are, unobservable inputs).

Notes to the Consolidated Financial Statements

for the Year Ended 31 December 2019

(Amounts expressed in thousands of Turkish Lira ("TL") unless otherwise indicated.)

31 December 2019	Level 1	Level 2	Level 3
		646	
Derivative financial assets for hedging purposes	-	646	_
Total asset / (liabilities)	-	646	
31 December 2018	Level 1	Level 2	Level 3
Derivative financial assets for hedging purposes		3,273	-
Total asset / (liabilities)	-	3.273	-

The fair value of financial instruments that are not traded in an active market is determined by using valuation techniques. These valuation techniques maximize the use of observable market data where it is available and rely as little as possible on entity specific estimates. If all significant inputs are observable in terms of the fair value of a financial instrument is included in level 2.

NOTE 30 - EVENTS AFTER REPORTING PERIOD

1) All of the shares purchased by the Company were sold in the stock exchange on 23 January 2020 with a unit price of TL 13,87 (expressed in TL) for a total price of TL 50,973 and a profit of TL 12,947, excluding dividend, was obtained from this transaction. Related profit will be accounted under equity (Note 19).

2) The company has completed capital increase through bonus shares as of 14 February 2020 and its paid-up capital has reached TL 323,750 as of the date of the report.

Social Performance Indicators

Employees by category	20	17	20	18	20	19
	Female	Male	Female	Male	Female	Male
Total	127	1172	118	1114	121	1082
Professional workers	59	149	59	146	61	138
Operational workers	68	1020	59	968	60	944

Employees by	20	17	20	18	20	19
employment type	Full-Time	Part-Time	Full-Time	Part-Time	Full-Time	Part-Time
Number of employees by working time	1298	1	1231	1	1201	2
Number of professional workers	210	1	204	1	197	2
Number of operational workers	1088	0	1027	0	1004	0

Contractors	20	17	20	18	20	19
contractors	Female	Male	Female	Male	Female	Male
By gender	63	180	61	133	62	121
	Full-Time	Part-Time	Full-Time	Part-Time	Full-Time	Part-Time
By working time	243	0	194	0	183	0

Newly recruited employees during the	20	17	20	18	20	19
year, by gender and age	Female	Male	Female	Male	Female	Male
Number of new hires during the year	15	120	12	70	26	71
<30 years old	7	83	8	50	19	46
Between the ages of 30-50 (inclusive of 30 and 50 years old)	8	36	4	19	7	27
>50 years old	0	1	0	1	0	3

Employees who leave the	20	17	20	18	2019	
job by gender and age	Female	Male	Female	Male	Female	Male
Total employees who left the job	9	74	22	131	23	95
Employees under 30 who left the job	5	28	3	36	13	25
Employees between the ages of 30-50 (inclusive of 30 and 50 years old) who left the job	4	40	16	79	10	51
Employees over the age of 50 who quit the job	0	6	3	16	0	19
Employee turnover rate calculated by including employees who left vol- untarily	0.00%	0.90%	0.20%	1.60%	0.08%	1.24%
Number of positions filled with internal candidates	8	34	10	54	8	53

Number of employees by years	Female	Male	Female	Male	Female	Male
0-5 years	72	693	65	541	40	247
5-10	20	283	22	376	48	512
10 years and above	37	206	31	197	29	307

Parental Leave	Female	Male	Female	Male	Female	Male
Number of employees entitled to parental leave	2	102	8	90	8	104
Number of employees returning from parental leave	2	102	8	90	8	104

Employee training	2017	2018	2019
Training hours (excluding OHS training)	24,496	15,012	22,507
Average training per employee per year	18.9	12.2	18.7
Ethical training hours	153	190	148
OHS training hours	21,280	22,424	24,878

Newly recruited employ- ees during the year, by	2017		2018		2019	
gender and age	Female	Male	Female	Male	Female	Male
<30 years old	0	4	0	5	0	1
Between the ages of 30- 50 (inclusive of 30 and 50 years old)	9	40	8	48	14	59
>50 years old	1	8	0	7	0	7

Employee Occupational Health and Safety	2017	2018	2019
Number of accidents	10	10	19
Number of fatal cases	0	0	0
Absenteeism (total lost workforce)	11,776	9,724	7,797
Absenteeism due to accident	167	455	340
Accident frequency rate	0.54	0.57	1.10
Occupational disease rate (ODR)	0.00	0.00	0.00
Lost day rate (LDR)	8.81	25.30	19.36
Absenteeism rate (AR)	0.04	0.10	0.08

Subcontractor Employee Occupational Health and Safety	2017	2018	2019
Number of accidents	45	39	16
Number of fatal cases	0	0	0
Absenteeism (total lost workforce)	11,776	9,724	1,174
Absenteeism due to accident	259	200	57
Accident frequency rate	14.63	15.96	6.10
Occupational disease rate (ODR)	0.00	0.00	0.00
Lost day rate (LDR)	73.00	70.61	21.33
Absenteeism rate (AR)	0.29	0.28	0.09

Environmental Performance Indicators

Energy consumption by fuel type	Birim	2017	2018	2019
Natural Gas	(MWh)	656,410	352,944	285,682
Electricity	(MWh)	193,063	176,273	177,973
Coal	(MWh)	2,539,259	2,189,692	3,146,642
Energy density	(MWh/ ton-üretim)	10.98	10.16	13.85

Greenhouse Gas Emissions (ton CO ₂)	2017	2018	2019
Scope 1	1,034,366	809,759	1,118,706
Scope 2	132,466	1,728	322
Scope 3	-	839.67	-
Greenhouse gas emission intensity (Ton CO ₂) / total production-Ton) ²	3.78	3.03	4.29

* 2018 Scope 3 data are not included in the total energy consumption by years.

Air Emissions (tons)	2017	2018	2019
Dust emission amount		83.5	77.3
SOx	-	387.2	475.0
NOx	-	595.2	670.5
Hazardous air pollutants (HAP)	-	0	0
Particulate matter (PM)	-	5.98	0

Amount of hazardous waste (ton)	2017	2018	2019
Going to sanitary waste landfill	28	0.7	262
Recycled for energy production	706	1,895	1,582
Reused	20	26	17
Other*	541	396	83
Total amount of hazardous waste	1,295	2,317	1,944

Non-hazardous waste (ton)	2017	2018	2019
Going to sanitary waste landfill	683	150	66
Recycled	4,024	3,273	5,356
Recycled for energy production	0	58	13
Other*	13,616	10,164	9,098
Total amount of non- hazardous waste	18,323	13,645	14,533

Water use (m ³)	2017	2018	2019
Surface water	2,928,229	2,767,570	2,309,486
Ground water	196,046	204,314	0
Other**	1,325,413	1,414,090	2,351,885
Total	4,449,688	4,385,974	4,661,371

Reused water and waste water (m ³)	2017	2018	2019
Amount of recycled/ reused water	1.081.527	1.006.879	933.961
Amount of waste water	2.329.478	2.210.370	2.576.911

* Incineration on land and recoveries within the scope of the relevant regulation are expressed in the Other category. These are processes that include pre-treatment activities such as dismantling, sorting, crushing, compression, pelletizing, drying, shredding, conditioning, repackaging, separation, blending or mixing before the recycling process.

** Other refers to dam waters.

Corporate Memberships

Ambalaj Toplama Birliği - ÇEVKO
Bursa Teknoloji Koordinasyon ve Ar-Ge Merkezi - BUTEKOM
Dış Ekonomik İlişkiler Kurulu - DEİK
Etik ve İtibar Derneği-TEİD
Europen Man-Made Fibres Association - CIRFS
İMEAK Deniz Ticaret Odası
İstanbul Sanayi Odası - İSO
İstanbul Tekstil ve Konfeksiyon İhracatçı Birlikleri - İTKİB
İstanbul Ticaret Odası- İTO
Kojenarasyon Derneği
Küresel İlkeler Sözleşmesi (Global Compact) - UNGC
National Fire Protection Association - NFPA
Peryön İnsan Yönetimi Derneği
Textile Exchange - TE
Türkiye Kimya Sanayicileri Derneği - TKSD
Türkiye Liman İşletmeleri Derneği - TÜRKLİM
Türkiye Sanayici İş Adamları Derneği- TÜSİAD
Türkiye Tekstil İşverenleri Sendikası - TTSİS
Yalova Ticaret ve Sanayi Odası

GRI Content Index

GRI Content Index

GRI Standard	Disclosure	References	Omission
GRI 101: Foundation 2016	1		1
GRI 102: General Disclosure	es 2016		
	Organizational Profi	le	
	102-1	6	
	102-2	7	
	102-3	113	
	102-4	7	
	102-5	40-41	
	102-6	7	
GRI 102: General Disclosures 2016	102-7	7	
	102-8	210-211	
	102-9	71	
	102-10	There is no significant change.	
	102-11	124	
	102-12	220-227	
	102-13	220-227	
	Strategy		
	102-14	22-25	
	102-15	124	
	Ethics and Integrity		
	102-16	14-15, 82	
	102-17	82	

GRI Standard	Disclosure	References	Omission	
GRI 102: General Disclosures 2016 (continued)				
	Governance			
	102-18	127-131		
	102-19	58		
	Stakeholder Engagement			
	102-40	34-35		
	102-41	Aksa Akrilik supports the effective recognition of the right to collective bargaining.		
	102-42	34-35		
	102-43	34-35		
	102-44	34-35		
GRI 102: General Disclosures 2016	Reporting Practice			
Disclosules 2010	102-45	37-41		
	102-46	6		
	102-47	31		
	102-48	There is no significant change.		
	102-49	31		
	102-50	6		
	102-51	1 January 2019- 31 December 2019		
	102-52	Annual reporting		
	102-53	6		
	102-54	6		
	102-55	220-227		
	102-56	No external assurance		

GRI Standard	Disclosure	References	Omission	
GRI 200: Economic Standard Series 2016				
	Economic Performar	Economic Performance		
	103-1	37		
GRI 103: Management Approach 2016	103-2	37		
	103-3	37		
GRI 201: Economic	201-1	37		
Performance 2016	201-2	58, 124		
	Indirect Economic In	npacts		
	103-1	78		
GRI 103: Management Approach 2016	103-2	78		
	103-3	78		
GRI 203: Indirect Economic Impacts 2016	203-1	78		
	203-2	71, 78		
	Procurement Practices			
	103-1	71		
GRI 103: Management Approach 2016	103-2	71		
	103-3	71		
GRI 204: Procurement Practices 2016	204-1	71		
	Anti-corruption			
	103-1	82		
GRI 103: Management Approach 2016	103-2	82		
	103-3	82		

GRI Standard	Disclosure	References	Omission
GRI 200: Economic Standar	d Series 2016 (continu	ed)	
	Anti-corruption (con	tinued)	
	205-1		
GRI 205: Anti-corruption 2016	205-2		
	205-3	82	
	Anti-competetive Be	haviour	2
CDI 402	103-1	82	
GRI 103: Management Approach 2016	103-2	82	
Approach 2016	103-3	82	
GRI 206: Anti-competetive Behaviour 2016	206-1	Anti-competitive behavior has not been detected during the reporting period.	
GRI 300: Environmental Sta	indard Series 2016		
	Energy		
	103-1	58	
GRI 103: Management Approach 2016	103-2	58	
	103-3	58	
GRI 302: Energy 2016	302-1	214	
	302-2	214	
	302-3	59, 214	
	302-4	58, 59	

GRI Standard	Disclosure	References	Omission	
GRI 300: Environmental Standard Series 2016 (continued)				
	Water and Effluents			
	103-1	60		
GRI 103: Management Approach 2016	103-2	60		
	103-3	60		
	301-1	60		
GRI 303: Water and Effluents 2016	301-2	60		
	301-3	60, 214		
	Biodiversity			
	103-1	62		
GRI 103: Management Approach 2016	103-2	62		
	103-3	62		
	304-1	62		
GRI 304: Biodiversity 2016	304-2	62		
	304-4	The endemic species in the red list are not found in the production sites.		
	Emissions			
GRI 103: Management Approach 2016	103-1	58		
	103-2	58		
	103-3	58		

GRI Standard	Disclosure	References	Omission
GRI 300: Environmental Sta	andard Series 2016 (co	ntinued)	
	Emissions (continued)		
	305-1	214	
	305-2	214	
GRI 305: Emissions	305-3	214	
2016	305-4	59, 214	
	305-5	58, 214	
	305-7	214	
	Waste		·
	103-1	61	
GRI 103: Management Approach 2016	103-2	61	
	103-3	61	
CPI 206: Waste 2016	306-1	216	
GRI 306: Waste 2016	306-2	61, 215	
GRI 400: Social Standard Se	eries		
	Employment		
	103-1	63	
GRI 103: Management Approach 2016	103-2	63	
	103-3	63	
GRI 401: Employment	401-1	210-211	
2016	401-3	211	

Integrated Annual Report 2019

GRI Standard	Disclosure	References	Omission
GRI 400: Social Standard Se	ries (continued)		
	Labour/Managemer	nt Relations	
	103-1	63	
GRI 103: Management Approach 2016	103-2	63	
	103-3	63	
GRI 402: Labour/ Management Relations 2016	402-1	Minimum legal notice periods are applied regarding operational changes	
	Occupational Health	and Safety	
	103-1	69, 70	
GRI 103: Management Approach 2016	103-2	69, 70	
	103-3	69, 70	
GRI 403: Occupational	403-1	69, 70	
Health and Safety 2016	403-2	70, 212, 213	
	Training and Educat	ion	
	103-1	67, 68	
GRI 103: Management Approach 2016	103-2	67, 68	
	103-3	67, 68	
	404-1	67, 212	
GRI 404: Training and Education 2016	404-2	68	
	404-3	69	

RI Standard	Disclosure	References	Omission
RI 400: Social Standard Se	ries (continued)		
	Diversity and Equal Opportunity		
	103-1	63, 64	
GRI 103: Management Approach 2016	103-2	63, 64	
	103-3	63, 64	
	305-4	64	
GRI 405: Diversity and Equal Opportunity 2016	405-1	58, 214	
	405-2	There is no gender-based discrimination in renumeration.	
	Supplier Social Asses	ssment	
	103-1	71	
GRI 103: Management Approach 2016	103-2	71	
	103-3	71	
GRI 414: Supplier Social Assessment 2016	414-1	71	
Naterial Topics That Are no	t Covered by the GRI S	Standards	1
	R&D and Innovation		
	103-1	17, 48-49	
GRI 103: Management Approach 2016	103-2	17, 48-49	
	103-3	17, 48-49	
	Developing Eco-frier	ndly and Safe Products	
GRI 103: Yönetim Yaklaşımı 2016	103-1	46, 47	
	103-2	46, 47	
	103-3	46, 47	

UNGC Progress Table

Human Rights	
	Human Resource Management
Principle 1	Supply Chain
	Human Resource Management
Principle 2	Supply Chain
Labour	
Principle 3	Human Resource Management
	Human Resource Management
Principle 4	Supply Chain
	Human Resource Management
Principle 5	Supply Chain
Principle 6	Human Resource Management
Environment	
Principle 7	Natural Resource Management
Principle 8	Natural Resource Management
	Natural Resource Management
Principle 9	Durable and Innovative Products
Anti-corruption	
Principle 10	Strong Corporate Governance



AKSA AKRİLİK KİMYA SANAYİİ A.Ş.

Merkez Mahallesi Ali Raif Dinçkök Caddesi No:2 PK: 114 77602 Taşköprü-Çiftlikköy/Yalova Tel: 0 (226) 353 25 45 Fax: 0 (226) 353 33 07

www.aksa.com